

Power PCB Relay RT Inrush Power

- 1 pole 16A, 1 form A (NO) contact (AgSnO₂ or W pre-make contact + AgSnO₂)
- Mono- or bistable coil
- 5kV/10mm coil-contact
- Reinforced insulation
- Test tab (manual operator) optional for RTT3T bistable versions
- WG version: product in accordance to IEC60335-1
- RTS3T: Electronic ballast UL508/NEMA 410 rated
- RTSET: 8A Electronic ballast rated

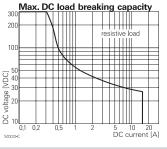
Typical applications

LED lighting systems, filament and incandescent lamp loads, movement detectors, light sensors, intelligent wall sockets, motors (RTS3L), bus system actuators.

Approvals VDE Cert. No. 40007571,UL E214025, cCSAus 1142018 Technical data of approved types on request.

Operate of Data D	
	T.3T / RTSET RTS3L
Contact arrangement	1 form A (NO) contact
Rated voltage	250VAC
Max. switching voltage	480VAC
Rated current	16A
Limiting continuous current 16	A 20A
Limiting making current,	5A 100A
	5A peak 120A peak
	00A peak
Breaking capacity max.	4000VA
+A	(pre-make cont.) AgSnO ₂ gSnO ₂
Contact style pr	e-make contact single contact
Frequency of operation, with/with	
Operate/release time max., DC co	
Operate/Reset time max., bistable	e version 10/10ms
Bounce time max.	4ms
Contact ratings	
Type Contact Load	Cycles
IEC 61810	
RTS3L A (NO) 20A, 1	250VAC resistive, 70°C 20x10 ³
RTS3L monostable A (NO) 16A, 2	250VAC resistive, 85°C 100x10 ³
RTS3T A (NO) 16A, 1	250VAC resistive, 85°C 5x10 ³
In process:	
Type Contact Load	Cycles
RTSET A (NO) 16A, 1	250VAC resistive, 85°C 5x10 ³
RTSET A (NO) 16A, 1	$250VAC \text{ cosphi} = 0.6, 85^{\circ}C$ $5x10^{3}$
UL 508	
RTS3L A (NO) 20A, 1	250VAC, general purpose, 70°C 20x10 ³
	250VAC, resistive, 85°C 50x10 ³
	240VAC, 40°C 25x10 ³
	, 240VAC, 70°C 30x10 ³
	N Tungsten, 120VAC/277VAC,
	.50°C 6x10 ³
	BOVAC, magnetic ballast, 80°C 10x10 ³
	BOVAC, electronic ballast, 80°C 10x10 ^{3*}
	77VAC, electronic ballast, 80°C 15x10 ³
	20VAC, electronic ballast, 80°C 15x10 ³
	77VAC, electronic ballast, 85°C 10x10 ³
RTS3T A (NO) 5A, 3 with z	47VAC, electronic ballast, 105°C .c 10x10 ^{3*}
RTS3T A (NO) 5A, 34	7VAC, magnetic ballast, 105°C 10x10 ³
	00VAC, magnetic ballast, 105°C 10x10 ^{3*}
	50VAC, general purpose, 85°C 5x10 ³
	77VAC, electronic ballast, 85°C 6x10 ³
	77VAC, electronic ballast, 85°C 10x10 ³
	7VAC, electronic ballast, 85°C 20x10 ³
	$20VAC$, electronic ballast, 85°C $20x10^3$
* Special test conditions available on request	





Contact Data (continued),

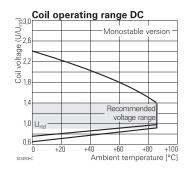
Mechanical endurance	RT.3T / RTSET	RTS3L
DC coil	>5x10 ⁶ ops.	>10x10 ⁶ ops.
bistable version	>3x10 ⁶ ops.	>5x10 ⁶ ops.
tab manually operated	>1x10 ³ ops.	-

Coil voltage range	5 to 110VDC	
Operative range, IEC 61810	2	
Coil insulation system according UL1446	class F	

Coil vers	sions, monos	stable DC co	il		
Coil	Rated	Operate	Release	Coil	Rated coil
code	voltage	voltage	voltage	resistance	power
	VDC	VDC	VDC	$\Omega \pm 10\%^{1)}$	mW
005	5	3.5	0.5	62	403
006	6	4.2	0.6	90	400
009	9	6.3	0.9	203	400
012	12	8.4	1.2	360	400
024	24	16.8	2.4	1440	400
048	48	33.6	4.8	5520	417
060	60	42.0	6.0	8570 ¹⁾	420
110	110	77.0	11.0	28800 ¹⁾	420

1) Coil resistance ±12%.

All figures are given for coil without pre-energization, at ambient temperature +23°C. Other coil voltages on request.



12-2017, Rev. 1217 www.te.com © 2014 Tyco Electronics Corporation, a TE Connectivity Ltd. company.

Catalog and product specification according to IEC 61810-1 and to be used only together with the 'Definitions' section.

Catalog and product data is subject to the terms of the disclaimer and all chapters of the 'Definitions' section, available at http://relays.te.com/definitions

Catalog product data, 'Definitions' section, application notes and all specifications are subject to change.

1



Power PCB Relay RT Inrush Power (Continued)

Coil Data (continued),		
bistable coils	1 coil	2 coils
Magnetic system	polariz	ed, bistable
Coil voltage range	3 to	o 24VDC
Operative range, IEC 61810		2
Limiting voltage, % of rated coil voltage	120%	150%
Min./Max. energization duration	30ms/1min a	t <10% duty factor
Coil insulation system according UL144	6 (class F
Coil Data	RT.3T	RTS3L
Call yersiana, histohla		

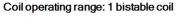
Coil versions, bistable					
Coil	Rated	Set	Reset	Coil	Rated coil
code	voltage	voltage	voltage	resistance	power
	VDC	VDC	VDC	Ω±10%	mW
Coil vers	ions, bista	ble 1 coil			
A03	3	2.1	1.7	21	429
A12	12	8.4	6.6	360	400
A24	24	16.8	13.2	1440	400
Coil versions, bistable 2 coils					
F03	3	2.1	1.7	15	600
F12	12	8.4	6.6	240	600
F24	24	16.8	13.2	886	650

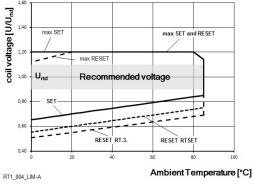
All figures are given for coil without pre-energization, at ambient temperature +23°C. Other coil voltages on request.

Coil Da	ta		R	TSET	
Coil vers	sions, bista	ble			
Coil	Rated	Set	Reset	Coil	Rated coil
code	voltage	voltage	voltage	resistance	power
	VDC	VDC	VDC	Ω±10%	mW
Coil vers	sions, bista	ble 1 coil			
A03	3	2.1	1.8	21	429
A12	12	8.4	7.2	360	400
A24	24	16.8	14.4	1440	400
Coil versions, bistable 2 coils					
F03	3	2.1	1.8	15	600
F12	12	8.4	7.2	240	600
F24	24	16.8	14.4	886	650
All figures are given for coil without pre-energization, at ambient temperature +23°C. Other coil voltages on request.					

Bistable coils - operation Version 1 coil

Version	1.	coil	2 coils
Coil terminals	A1	A2	A1 A3 A2
Operate	+	-	+ -
Reset	-	+	- +
Contact position not defined at delivery			

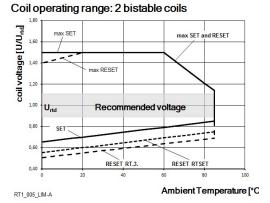




12-2017, Rev. 1217 www.te.com © 2014 Tyco Electronics Corporation, a TE Connectivity Ltd. company.

2

Catalog and product specification according to IEC 61810-1 and to be used only together with the 'Definitions' section.



Insulation Data

Initial dielectric strength		
between open contacts	1250V _{rms}	
between contact and coil	5000V_ms	
Clearance/creepage		
between contact and coil	≥10/10mm	
Material group of insulation parts	Illa	
Tracking index of relay base	PTI 250V	

Other Data

Material compliance: EU RoHS/ELV, China RoHS, REACH, Halogen content refer to the Product Compliance Support Center at www.te.com/customersupport/rohssupportcenter

Ambient temperature RT.3T	/ RTS3L
monostable DC coil	-40 to 105°C
bistable 1 coil	-10 to 105°C
bistable 2 coils	-40 to 105°C
Ambient temperature RTSE	Г
monostable DC coil	-40 to 85°C
bistable 1 coil	-10 to 85°C
bistable 2 coils	-40 to 85°C

	RT.3T / RTSET	RTS3L	
Category of environmental protection			
IEC 61810	RTII - flux proof		
RTIII - wash tight available upon request			
Vibration resistance (functional),	10g	20g	
monostable version			
Shock resistance (destructive)	100g		
Terminal type	PCB-TH	HT, plug-in ²⁾	
Weight, without / with test tab	14/16g 14g/-		
Resistance to soldering heat THT			
IEC 60068-2-20	270	°C/10s	
	RT.3T / RTSET	RTS3L	
Packaging/unit			
without test tab	tube/20 pcs.,	tube/20 pcs.,	
	box/500 pcs.	box/500 pcs.	
with test tab	tray/25 pcs.,	-	
	box/100 pcs.	-	

2) RTT3T or bistable 2 coil version: PCB mounting only. See Accessories.

Accessories RTS.

For details see datasheet Accessories Industrial Power Relay RT Socket available for 1 coil version only.

NOTE: indicated contact ratings and electrical endurance data for direct wiring of relays (according IEC 61810-1); for relays mounted on sockets deratings may apply

Catalog and product data is subject to the terms of the disclaimer and all chapters of the 'Definitions' section, available at http://relays.te.com/definitions

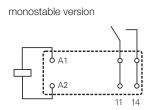
Catalog product data, 'Definitions' section, application notes and all specifications are subject to change.

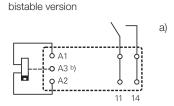


Power PCB Relay RT Inrush Power (Continued)

Terminal assignment

Bottom view on solder pins

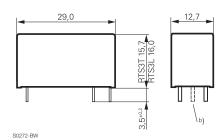




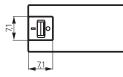
- a) Indicated contact position during or after coil energization with reset voltage.
- b) for 2 coil version only

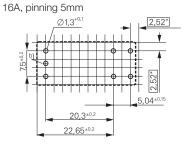
Dimensions / PCB layout

version without test tab



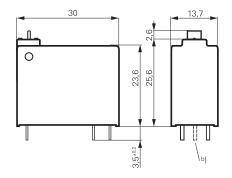
version with test tab





b) for 2 coil version only

*) With the recommended PCB hole sizes a grid pattern from 2.5mm to 2.54mm can be used.



Ø1,3^{+0,1} 2,52

Catalog and product specification according to IEC 61810-1 and to be used only together with the 'Definitions' section. Catalog and product data is subject to the terms of the disclaimer and all chapters of the 'Definitions' section, available at http://relays.te.com/definitions

Catalog product data, 'Definitions' section, application notes and all specifications are subject to change.



Power PCB Relay RT Inrush Power (Continued)

Produ	uct c	ode structure		Typical product code	T	S	3	т	A12
Туре									
	RT	Power PCB Relay RT1 Inrush Power							
Versio	n								
	S	Without test tab	т	With test tab (manual operator) for version ,RTT3T' bistable coil only					
Conta	ct cor	nfiguration					_		
	3	1 form A (NO) contact	E	1 form A(NO) ,electronic ballast' contact					
Conta	ct ma	terial							
	L	AgSnO	т	Tungsten (W) pre-make + AgSnO ₂					
Coil		· · · · · · · · · · · · · · · · · · ·							
	Coil c	code: please refer to coil versions	s table						
Versio	n								
		k Standard Version							
	WG	Product in accordance to IEC	60335-1						

Product code	Version	Contacts	Contact material	Coil version	Coil	Version	Part number
RTS3L005	Without test tab,	1 form A (NO)	AgSnO ₂	Monostable	5VDC	Standard	1-1415898-8
RTS3L006	16mm high	contact	_		6VDC		4-1415898-4
RTS3L012					12VDC		1-1415898-9
RTS3L024					24VDC		1-1415898-4
RTS3LA12				Bistable, 1 coil	12VDC		2-1415898-3
RTS3LF12				Bistable, 2 coils			2-1415898-5
RTS3T005	Without test tab,		W pre-make + AgSnO ₂	Monostable	5VDC		1-1415898-6
RTS3T012	15.7mm high		-		12VDC		1415898
RTS3T024					24VDC		1415898-1
RTS3T048					48VDC		1-1415898-1
RTS3T060					60VDC		1-1415898-2
RTS3TA05				Bistable, 1 coil	5VDC		1-1415898-5
RTS3TA06					6VDC		3-1415898-1
RTS3TA12					12VDC		1415898-2
RTS3TF03				Bistable, 2 coils	3VDC		1415898-4
RTS3TF12					12VDC		1415898-5
RTS3TF24					24VDC		1415898-6
RTT3TA12	With test tab,			Bistable, 1 coil	12VDC		1415898-7
RTT3TF24	23.6mm high			Bistable, 2 coils	24VDC		1-1415898-0
RTS3L012WG	Without test tab,	1form A (NO)	AgSnO ₂	Monostable	12VDC	IEC60335-1	2-1415898-7
RTS3L024WG	15.7 mm high	contact	_		24VDC	compliant	5-1415898-1
RTS3T012WG			W pre-make + AgSnO ₂		12VDC		5-1415898-6
RTS3TA24WG				Bistable 1 coil	24VDC		4-1415898-7
RTSET005	Without test tab,	1 form A (NO)	W pre-make + AgSnO ₂	Monostable	5VDC	Standard	7-1415898-7
RTSET012	15.7mm high	contact	_		12VDC		7-1415898-9
RTSET024					24VDC		8-1415898-0
RTSETA12				Bistable, 1 coil	12VDC		8-1415898-6
RTSETA24					24VDC		8-1415898-7
RTSETF12				Bistable, 2 coils	12VDC		9-1415898-1
RTSETF24					24VDC		9-1415898-3

This list represents the most common types and does not show all variants covered by this datasheet. Other types on request.

4