APEM

Multimec[™] 3E

High performance tactile switches • robust





MEC MILLIME 34: 2108

DISTINCTIVE FEATURES

10 x 10 mm; h=6.4 mm

Variable height options with 3E actuators and Varimec caps



ENVIRONMENTAL SPECIFICATIONS

- Sealing: IP67 according to IEC 60529
- Working and storage temperature : -40 °C/+160 °C (-40 °F to +320 °F)
- Soldering:
 - through-hole: IEC 60068-2-208
- surface mount : JEDEC J-STD-020E





ELECTRICAL SPECIFICATIONS

- Recommended load:
- Gold contacts: 0.5µ-50 mA 24 VDC - Silver contacts: 0.5-50 mA 24 VDC
- Contact resistance : <30 m Ω typically 10 m Ω
- Insulation resistance : >10 $M\Omega$
- Contact bounce: <2 mS typically 0.5 mS



MECHANICAL SPECIFICATIONS

- Standard actuation force: 3.5 N
- Max. actuation force: 100 N for 10 sec
- Travel: 1 mm
- Lifetime: >10,000,000 cycles

The company reserves the right to change specifications without notice.



MATERIALS

• Housing: PPS UL94V0

Actuator: PPS UL94V0

· Sealing: Silicone rubber

• Contacts spring: Stainless steel

Silver: +3 µAg Gold: +1 µAu

• Fixed contacts:

Silver: SnCu + 2 μNI + 3 μAg Gold: SnCu + 2 μNI + 1 μAu

• Terminals : SnCu + 2 μNI + 3 μSn100

All tolerance if not otherwise specified ±0.2 mm.

Multimec® 3E

High performance tactile switches • robust

3E - SMD









3E - TH





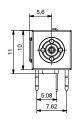
0,3 Min 10,16 Max 12,5

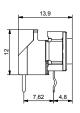


3E - RAS



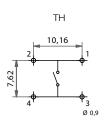


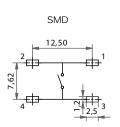


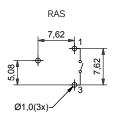




PCB LAYOUT & CIRCUIT DIAGRAM





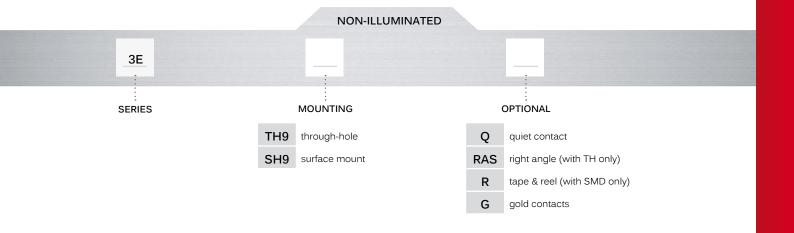




High performance tactile switches • robust



BUILD YOUR PART NUMBER





ABOUT THIS SERIES

Multimec[™] 3E

High performance tactile switches • robust



TAPE & REEL

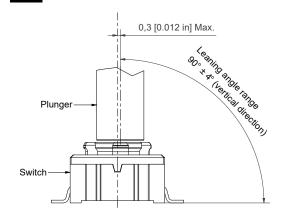
Tape and reel is available for the parts listed and has the following specifications

- Reel diameter: Ø330 mm
- Tape width: 24 mm
- Pitch: see list
- Tape and reel material: antistatic or better
- Quantity per reel: see list

PART NO.	ORDERING CODE	PITCH	QUANTITY PER REEL
3ESH9	3ESH9R	16	500
3ESH9-08.0	3ESH9R08.0	20	250
3ESH9-09.5	3ESH9R09.5	20	250
3ESH9-10.4	3ESH9R10.4	20	250
3ESH9-11.0	3ESH9R11.0	20	250
3ESH9-12.0	3ESH9R12.0	20	250
All Varimec below 12.5; R after the part no.		20	250



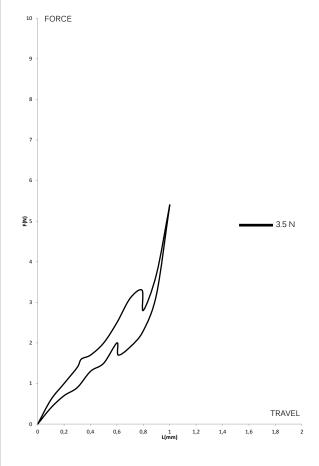
RECOMMENDED OPERATING CONDITIONS



For the optimal performance of the switch use the recommended operating conditions.



OPERATING FORCE



Multimec[™] 3E

High performance tactile switches • robust



MOUNTING

MOUNTING TOOLS FOR MULTIMEC™ THROUGH-HOLE SWITCHES













Part No. 9861000



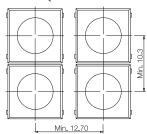
2

3

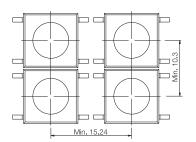
4

5

SPACE REQUIREMENT - MATRIX MOUNTING

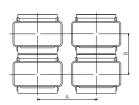


Through-hole (TH)



Surface mount (SMD)

SPACE REQUIREMENT - SWITCH/CAP



Switch spacing



Cap dimensions



Panel cut-out

CAP SERIES	RECOMMENDED	NOMINAL CAP DIMENSION	RECOMMENDED
	MIN.SWITCH SPACING AXB	WxH	MIN. PANEL CUT-CUT
3E ACTUATORS	12.7 x 10.3	Ø6.5	Ø7.0
VARIMEC	12.7 x 10.3	Ø5.2 / 5.2 × 5.2	Ø5.6 / 5.6 x 5.6
	12.7 x 10.3	Ø7.8 / 7.8 × 7.8	Ø8.2 / 8.2 x 8.2
	12.9 x 12.9	Ø11.6 / 11.6 × 11.6	Ø12.0 / 12.0 x 12.0

Multimec[™] 3E

High performance tactile switches • robust



USAGE GUIDELINES

HOW TO GET THE BEST RESULTS WITH MEC SWITCHES?

These guidelines are offered to users of MEC Switches as an aid to ensure successful and reliable switch operation. Please see the technical specifications for details on operating and storage temperatures and soldering guidelines to make sure you select the best switch for your application. When reflow soldering is taking place, MEC strongly recommend that the temperature profile is analyzed and compared with the temperature rating of the switch. It is also important to monitor the accumulated heat buildup from both the pre-heat zones and the solder zone.

The 3E actuators and Varimec caps are, however, made of high temperature materials and will meet the same temperature specifications as the switches. For accessories made from other plastic materials please see multimec[®] and unimec[™] technical specifications.

MOUNTING AND DISMOUNTING

If switches are to be mounted in rows it is essential that the recommendations regarding spacing are followed. PC board thickness should be 1.4 ± 0.2 mm and terminal hole diameter should be 0.9 mm.

Once 3E actuators are installed they are not designed to be removed. To do so may cause damage to the switch and the PC board if not done very carefully.

A mounting tool is available for through hole multimec $^{\mathtt{m}}$ 3 series switches.

SOLDERING AND CLEANING MULTIMEC™ 3 SERIES

Multimec™3 series switches are fully sealed to IP67 specifications to prevent solder flux and aqueous based cleaning solutions from entering the switch and contaminating the contacts. The switches can be placed on the PC board with other components and reflow soldered. Multimec™ 3 series offers a high level of sealing, however, with aqueous solvent solutions care must be taken to avoid the worst case situation with water jets, complete immersion into a liquid with a temperature below the board or surface tension reducing additives.

Recommended cleaning methods are demineralized water. Any surface tension reducing agents, such as soap, must not be used as they risk causing a potential leakage of the switch.

SOLDERING - THROUGH HOLE VERSIONS

Hand soldering: max. 350 °C for max. 3 sec

Wave soldering: heat built up in the switch during pre-heating and soldering must not exceed the maximum operating temperature of the switch. Peak temperature must not exceed 260 °C, and soldering time is max 10 sec. (IEC 60068-2-20 8)

SOLDERING - SURFACE MOUNT VERSIONS

For all methods - infrared, convection and vapor phase. The upper limit 240 °C/40 sec must be observed. The soldering temperature profile must have moderate temperature gradients. (JEDEC J-STD-020E)

ROHS COMPLIANCE

As of 1 July 2006 MEC has completed the conversion to RoHS compliance. For more info please see our homepage www.apem.com

TEMPERATURE LIMITS:

Switch 160 °C Accessories 160 °C

PACKAGING

Multimec[™] 3 series switches are packed in rigid tubes of 50 pieces each.

A box contains 1.000 pcs.

The surface mount versions of multimec $^{\text{\tiny M}}$ 3 series switches with a height up to 12.5 mm can also be delivered on tape/reel.

Each reel contains 250/500 pcs.

Right angle switches are packed into trays. Each tray contains 100 pcs.