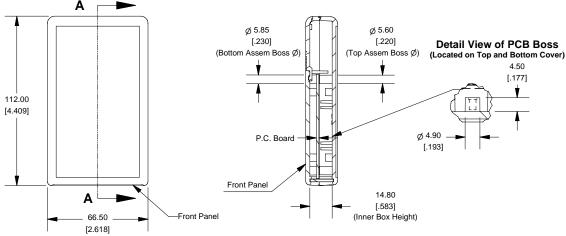
2

Top View of Assembly

SECTION A-A (Side View Inside Assembly)

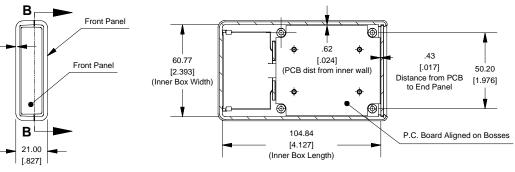


End View of Assembly

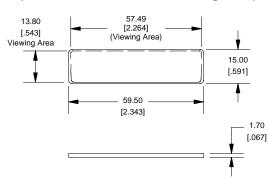
[.039]

Inlay Depth

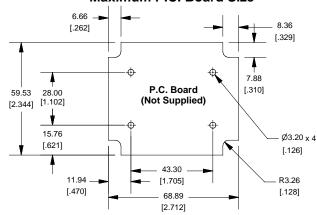
SECTION B-B (Inside of Bottom Cover)



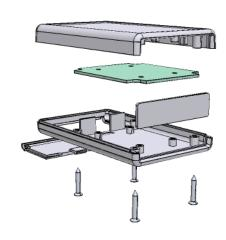
Front/Rear Panel (Dashed Line Indicates Viewing Area)



Maximum P.C. Board Size



Hand Held Instrument (1593T)



Enclosures can be Factory Modified (Milling, Drilling, Printing etc.) Solid models of this enclosure available in STEP or IGES.

Contact Factory mjm@hammondmfg.com

NOTE
Enclosure molded from GP ABS (UL94-HB) plastic.
Purchased assembly includes top and bottom cover, front panel
(plastic), battery door and 4 cover screws.

PART NUMBERS		
1593T Enclosure		
Black Enclosure	1593TBK	
Grey Enclosure	1593TGY	
ACCESSORIES		
Cover Screws (Pkg 100) [#4 x 5/8" self-tapping oval head (15.9mm)]	1593MS100 (Silver) 1593MS100BK (Black)	
P.C. Board Screws [#4 x 1/4" self-tapping (6.4mm)]	1593ATS50 (Pkg 50) 1593ATS100 (Pkg 100)	
Belt or Pocket Clip	1599CLIP (Black) 1599CLIPGY (Grey)	
Infrared Panels (Pkg 10)	1593DIR10	



HAMMOND MANUFACTURING™

15931 www.hammondmfg.com

2