

## Remote IO Edge Gateway

# **USR-M100** specification



#### Introduction

The USR-M100 is an intelligent IoT I/O gateway with comprehensive functions like on-board I/O support and RS-485/232/Ethernet interface, is an advanced modular RTU product with a unique hardware and software design, making it an ideal solution for a variety of industrial data acquisition applications.

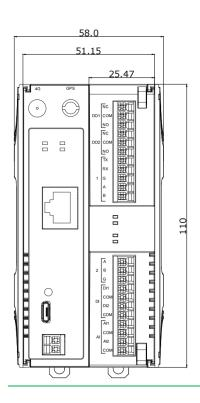
The USR-M100 has a unique mechanical design that reduces the amount of time required for installation and removal, simplifying deployment and maintenance. In addition, the USR-M100 supports Modbus RTU Master protocol for retrieving field site serial data from serial meters and also supports OT/IT protocol conversion.

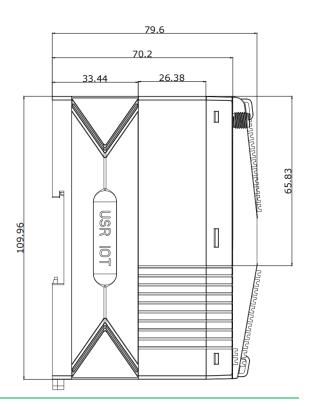
With the ability to convert between multiple protocols, USR-M100 can convert the collected I/O and serial

data to protocols suitable for different upper-level software. For example, cloud service via MQTT, SCADA via Modbus TCP, web server via HTTP, and more. This two-in-one design reduces system complexity, the amount of space required in the network topology, and overall installation time. Users can also connect your legacy devices to Ethernet, thereby increasing the lifetime of the devices since you can continue using the devices' original protocols.

#### **Features**

- High-performance CPU processing ability, using 32-bit Arm Cortex-M7 core CPU, up to 400MHz frequency
- Provides remote serial access over the Internet for industrial serial devices
- 10/100Mbps Ethernet port and support Auto MDI/MDIX
- Built-in 15KV ESD serial port protection
- Supports a wide industrial operating temperature,-40°C~85°C
- Baud rate: 0.6~230.4 Kbps, and any baud rate setting, support None, Odd, Even, Mark, Space Parity bit
- Flexible serial port data framing packing, which can satisfy user's various demands for data packets segmentation
- Versatile operation modes: TCP Server, TCP Client, UDP, HTTP client, Websocket server
- Support virtual COM USR-VCOM(windows)
- Modbus Ethernet-to-Serial support (Modbus/TCP, Modbus/RTU) for seamless integration of serial Modbus devices
- Provides rich configuration access, including: Windows configuration tool, and Web Browser
- Firmware upgrading via Web Browser and Windows configuration tool
- High security via certificate verification SSL/TLS encryption for serial data transmission, HTTPS, TCPS, MQTTS
- Support modbus RTU master,edge computing, modbus gateway,MQTT gateway
- Support SNMP V1/V2c
- Support on board I/O for analog input(2 AI), digital input(2 DI), digital output(SSR relay,2 DO), expandable with I/O modules, digital out support linkage control
- Support 2 RS485 serial port, the first one can also be RS232
- Cloud support: MQTT via AWS IOT, Microsoft Azure, Thingsboard, Alibaba Cloud, EMQX, Tuya,Cumulocity IoT and so on

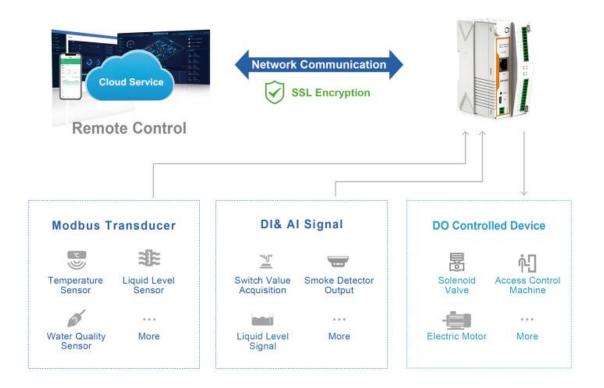




## **Specifications**

Power supply		
Input Voltage	9 - 36 VDC, reverse polarity protection, surge protection	
Power Consumption	Idle: < 2.4W, Max: < 4.8W	
Serial port		
No.	2 RS485 serial port, the first one can also be RS232	
	RS232 Terminal block connector: TX, RX	
	RS485 Terminal block connector: A, B	
Baud rates	600 <sup>2</sup> 30400 bps	
Data bits	7,8	
Stop bits	1, 2	
Parity	None, Even, Odd, Mark, Space	
Flow	None, XON/XOFF	
Physical interface		
DI	2 x Digital non-isolated input (0 - 2 V detected as logic low, 9 - 36 V	
	detected as logic high)	
DO	2 x Relays	
	DC contacts rating @R(at resistive load)10A / 28V DC	
	AC contacts rating @R(at resistive load)10A / 277V AC,NO	
	AC contacts rating @R(at resistive load)5A / 250V AC, NC	
AI	2 x Analog input 4-20mA	
Physical spec		
Dimensions (W x H x	79.6 x 58 x 110 (mm)	

D)		
Mounting options	DIN rail, wall mounting	
Hardware protection		
ESD	IEC61000-4-2, Level 3, class B, contact 6KV, air 8KV	
Surge	IEC61000-4-5, Level 3, class B	
EFT	IEC61000-4-4, Level 3, class B	
Status LEDS		
Power	ON: Gateway is powered up	
10,101	OFF: Gateway is not power up	
Work	When the device is working properly, it blinks for 1s frequency	
NET	Blinking when the wan connects to internet	
	OFF when there is no work	
DATA	Blinking when serial port is transmitting data	
DO	Light on, the channel output is activated	
DI	Light on, the channel is activated by input signal	
Network		
ETHERNET	1 x WAN port 10/100 Mbps, compliance IEEE 802.3, IEEE 802.3u standards,	
	supports auto MDI/MDIX	
Software		
Network protocols	ICMP, IPv4, IPv4, ARP, ICMP, TCP, UDP, DHCP, DNS, HTTPS, MQTT, SNMP, Telnet, NTP, SSL	
	v3	
IP	DHCP/StaticIP	
Websocket	Supported	
MQTT	Supported, standard MQTT protocol, 16 subscription topics and 16 publish	
	topics	
Linkage control	Supported. Data collection points, DI, and AI can be used as trigger and	
	executed by DO	
IOT PLATFORMS	Alibaba cloud, AWS IOT , PUSR cloud, Microsoft Azure, ThingsBoard	
User Configuring	Windows Utility, web console(HTTP)	
Operating environment		
Operating	-40 ° C to 75 ° C	
temperature		
Operating humidity	10% to 90% non-condensing	
Ingress Protection	IP30	
Rating		
MODBUS RTU master		
Supported	01, 02, 03, 04	
functions	Olita INTERITATE ACTION TO HINTE AND COLOR OF A STATE AND ATTACK	
Supported data	8 bit: INT, UINT; 16 bit: INT, UINT (MSB first); 32 bit: float, INT, UINT	
formats	(ABCD (big-endian), DCBA (little-endian), CDAB);64bit:float	
Supported data	128	
points APPROVALS		
	CCC CE/DED* DOHS*	
Regulatory	CCC, CE/RED*, RoHS*	



### For more information please visit our websites:

Official website: https://pusr.com

• Official shop: <a href="https://shop.usriot.com">https://shop.usriot.com</a>

Technical support: <a href="http://h.usriot.com/">http://h.usriot.com/</a>