

# The MiCS-VZ-89TE is an integrated sensor board for Indoor Air Quality monitoring.

The MiCS-VZ-89TE combines state-of-the-art MOS sensor technology with intelligent detection algorithms to monitor tVOCs and CO2 equivalent variations in confined spaces, e.g. meeting rooms or vehicle cabins. The dual signal output can be used to control ventilation on-demand, saving energy and reducing cost-of-ownership.

#### **Features**

- Calibration-free
- Low power
- Wide VOCs detection range
- High sensitivity
- · High resistance to shocks and vibrations

## **Detectable gases**

• Volatile Organic Compounds

• Equivalent Carbon Dioxide

VOCs

CO<sub>2</sub>(equiv)

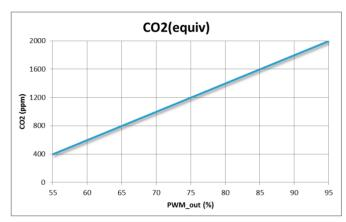


#### For more information please contact:

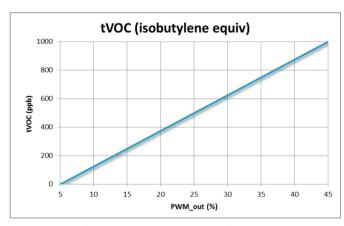
Info.em@sgxsensortech.com

SGX Sensortech, Courtils 1 CH-2035 Corcelles-Cormondrèche Switzerland

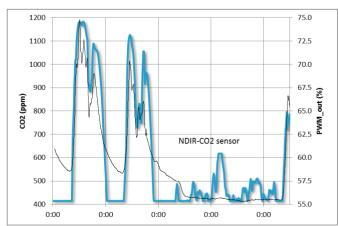
www.sgxsensortech.com



Conversion from PWM output signal of MICS-VZ-89TE to equivalent Carbon Dioxide concentration in ppm



Conversion from PWM output signal of MICS-VZ-89TE to equivalent tVOC concentration in ppb



Comparison between MICS-VZ-89TE output signal and NDIR CO2 sensor signal over a duration of 4 consecutive days (Thu – Sun)

## **Performance**

Detection Method	Semiconductor gas sensor, detecting a wide range of VOCs
Monitoring Range	400-2000 ppm equivalent CO2 0-1000 ppb isobutylene equivalent tVOCs
PWM Output	Pin 1 : TTL output 30Hz +/-1%, Range 595%, duty cycle 3.3V Use a pull-up resistance between Pin 1 and Pin 6 Pull-up value: typ. 10kOhms for 3.3V operation
I2C Output	Pin 2 and 4 : Pull-up of 4.7 kOhms on master SDA and SCL
Response Time	Equivalent to conventional NDIR-CO2 sensors < 5 seconds for tVOC
Refresh Output Frequency	1 Hz

# **Operation**

Supply Voltage	3.3V DC regulated +/- 5%
Operating Power	125 mW
Warm-up Time	15 min
Operating Temperature	0°C to 50°C
Operating Humidity	0%RH to 95%RH (non condensing)
Storage Temperature	-40°C to 80°C
Storage Humidity	0%RH to 95%RH (non condensing)

#### **IMPORTANT PRECAUTIONS**

Read the following instructions carefully before using the indoor air quality sensor described in this document to avoid erroneous readings and to prevent the device from permanent damage.

- •The sensor must not be exposed to **high concentrations** of organic solvents, ammonia, silicone vapour or cigarette-smoke in order to avoid poisoning the sensitive layer.
- •The sensor should be protected against water and dust projections.
- •SGX strongly recommends using ESD protection equipment to handle the sensor.
- •For any additional questions, contact SGX Sensortech

## MiCS-VZ-89TE - Power-on Self-Test

Parameter	Criteria	Failed Diagnostic Indicator
Sensor Resistance Range	Range Check	PWM < 5 % at Power ON
Sensor Operating Power	Range Check	PWM < 5 % at Power ON

## MiCS-VZ-89TE - PWM Output

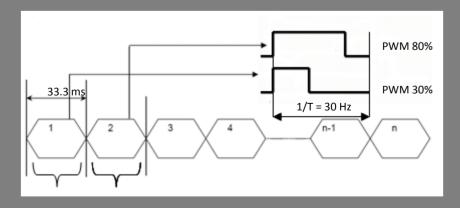
After Power-on self-test (2 seconds), the device will provide either a single "Failed Diagnostic Level" in case of sensor failure of the sensor or PWM multiplexed output indicating "CO\_ equivalent\_ Level" and "VOC \_isobutylene\_equivalent Level" referred to the isobutylene sensitivity unit.

A simple manner to test the reactivity and sensitivity of gas sensor is to expose to alcohol bottleneck for example

CO2 equ	PWM
[ppm]	Output
	[%]
400	55
1027	70.7
1654	86.4

2000

VOC (isobutylene) [ppb]	PWM Output [%]
0	5
200	13
500	25
1000	45



tVOC CO2 equ from from 5% to 45% 55% to 95%

# **MiCS-VZ-89TE Output**

Out of this initial period, the device will have the I2C data CO2 equivalent [ppm] and tVOC equivalent referred to the isobutylene sensitivity unit [ppb].

```
D1: Data_byte_1: tVOC: [13...242] -> tVOC [ppb] = (D1-13) * (1000/229)
```

D2: Data\_byte\_2: CO2\_equ: [13...242] -> CO2\_equ [ppm] = (D2 -13) \* (1600/229) + 400

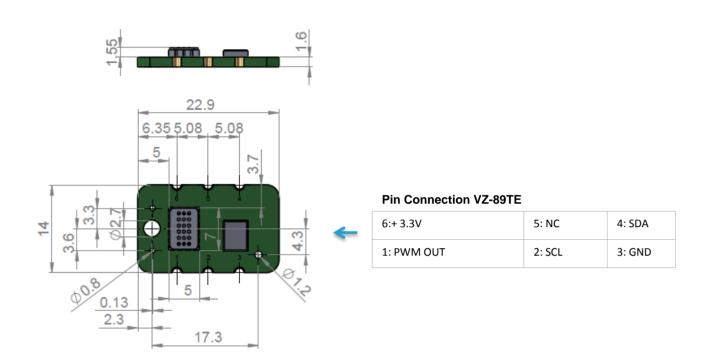
D3: Data byte 3: RS first byte(MSB) -> Resistor value  $[\Omega] = 10*(D5+(256*D4) + (65536*D3))$ 

D4: Data\_byte\_4: RS second byte D5: Data\_byte\_5: RS third byte(LSB)

D6: Status D7: CRC

# Package outline dimensions

The MiCS-VZ-89TE is available as PCB and can be mounted with a M2.5 screw in appliances. Connections are made with soldering on card edge (cut via connector)



# For more information please contact:

info.em@sgxsensortech.com

SGX Sensortech, Courtils 1 CH-2035 Corcelles-Cormondrèche Switzerland

www.sgxsensortech.com

Whilst SGX sensortech has taken care to ensure the accuracy of the information contained herein it accepts no responsibility for the consequences of any use thereof and also reserves the right to change the specification of goods without notice. SGX sensortech accepts no liability beyond the set out in its standard conditions of sale in respect of infringement of third party patents arising from the use of sensor or other devices in accordance with information contained herein.