

2.0x1.25mm SMD CHIP LED LAMP

Part Number: KPT-2012LSYCK

Super Bright Yellow

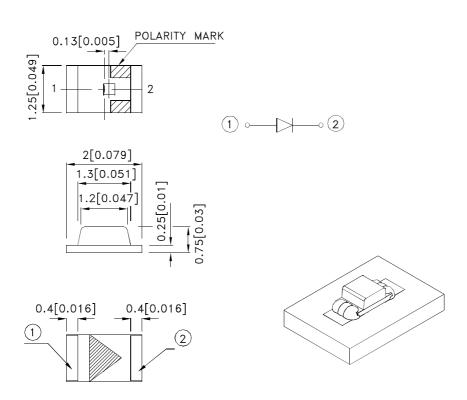
Features

- 2.0mm x1.25mm SMT LED,0.75mm thickness.
- Low power consumption.
- Wide viewing angle.
- Ideal for backlight and indicator.
- Various colors and lens types available.
- Package: 2000pcs / reel.
- Moisture sensitivity level : level 3.
- Low current IF=2mA operating.
- RoHS compliant.

Description

The Super Bright Yellow device is made with AlGaInP (on GaAs substrate) light emitting diode chip.

Package Dimensions



- 1. All dimensions are in millimeters (inches).
- 2. Tolerance is ±0.1(0.004") unless otherwise noted.
- 3. The specifications, characteristics and technical data described in the datasheet are subject to change without prior notice.

 4. The device has a single mounting surface. The device must be mounted according to the specifications.

SPEC NO: DSAC6112 **REV NO: V.7B** DATE: JUL/26/2013 PAGE: 1 OF 5 APPROVED: WYNEC ERP: 1203001811 CHECKED: Allen Liu DRAWN: Q.M.Chen

Selection Guide

Part No.	Part No. Dice		lv (mcd) [2] @ 2mA		Viewing Angle [1]
		, , , , , , , , , , , , , , , , , , ,	Min.	Тур.	201/2
KPT-2012LSYCK	Super Bright Yellow (AlGaInP)	Water Clear	4	10	120°

Notes:

- 1. 01/2 is the angle from optical centerline where the luminous intensity is 1/2 of the optical peak value.
 2. Luminous intensity/ luminous Flux: +/-15%.
 3. Luminous intensity value is traceable to the CIE127-2007 compliant national standards.

Electrical / Optical Characteristics at TA=25°C

Symbol	Parameter	Device	Тур.	Max.	Units	Test Conditions
λpeak	Peak Wavelength	Super Bright Yellow	590		nm	IF=2mA
λD [1]	Dominant Wavelength	Super Bright Yellow	590		nm	IF=2mA
Δλ1/2	Spectral Line Half-width	Super Bright Yellow	20		nm	IF=2mA
С	Capacitance	Super Bright Yellow	20		pF	VF=0V;f=1MHz
VF [2]	Forward Voltage	Super Bright Yellow	1.85	2.5	V	IF=2mA
lR	Reverse Current	Super Bright Yellow		10	uA	V _R =5V

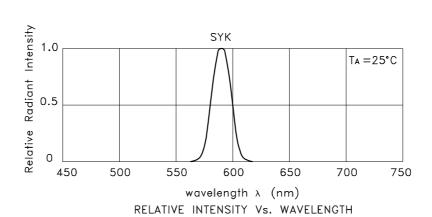
- Notes:
 1.Wavelength: +/-1nm.
 2. Forward Voltage: +/-0.1V.
 3.Wavelength value is traceable to the CIE127-2007 compliant national standards.

Absolute Maximum Ratings at TA=25°C

Parameter	Super Bright Yellow	Units	
Power dissipation	75	mW	
DC Forward Current	30	mA	
Peak Forward Current [1]	175	mA	
Reverse Voltage	5	V	
Operating Temperature	-40°C To +85°C		
Storage Temperature	-40°C To +85°C		

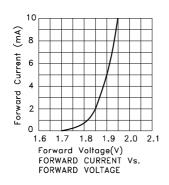
1. 1/10 Duty Cycle, 0.1ms Pulse Width.

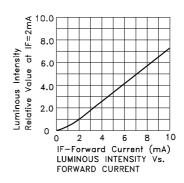
REV NO: V.7B SPEC NO: DSAC6112 DATE: JUL/26/2013 PAGE: 2 OF 5 APPROVED: WYNEC **CHECKED: Allen Liu** DRAWN: Q.M.Chen ERP: 1203001811

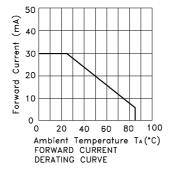


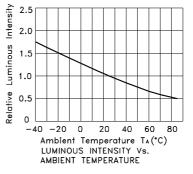
Super Bright Yellow

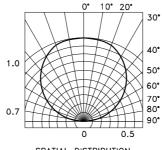
KPT-2012LSYCK











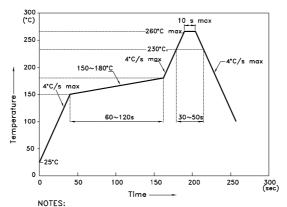
SPATIAL DISTRIBUTION

SPEC NO: DSAC6112 **REV NO: V.7B** DATE: JUL/26/2013 PAGE: 3 OF 5 APPROVED: WYNEC ERP: 1203001811 **CHECKED: Allen Liu** DRAWN: Q.M.Chen

KPT-2012LSYCK

Reflow soldering is recommended and the soldering profile is shown below. Other soldering methods are not recommended as they might cause damage to the product.

Reflow Soldering Profile For Lead-free SMT Process.



- NOTES:

 1.We recommend the reflow temperature 245°C(+/-5°C). The maximum soldering temperature should be limited to 260°C.

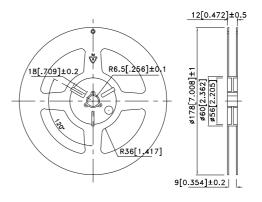
 2.Don't cause stress to the epoxy resin while it is exposed to high temperature.

 3.Number of reflow process shall be 2 times or less.

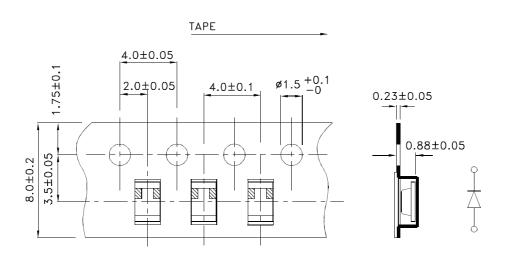
Recommended Soldering Pattern (Units: mm; Tolerance: ± 0.1)



Reel Dimension



Tape Dimensions (Units: mm)



SPEC NO: DSAC6112 APPROVED: WYNEC

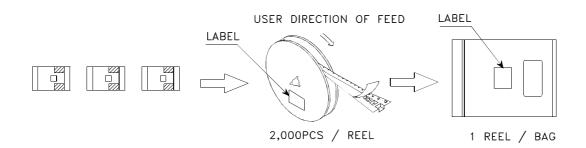
REV NO: V.7B CHECKED: Allen Liu

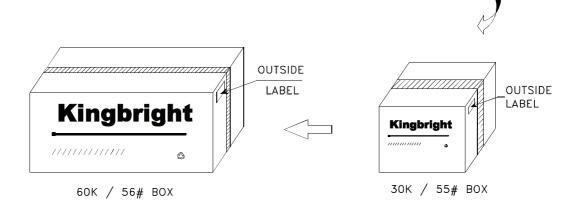
DATE: JUL/26/2013 DRAWN: Q.M.Chen

PAGE: 4 OF 5 ERP: 1203001811

PACKING & LABEL SPECIFICATIONS

KPT-2012LSYCK







Detailed application notes are listed on our website. http://www.kingbright.com/application notes

SPEC NO: DSAC6112
APPROVED: WYNEC

REV NO: V.7B CHECKED: Allen Liu DATE: JUL/26/2013 DRAWN: Q.M.Chen

PAGE: 5 OF 5 ERP: 1203001811