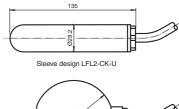
Float Switch

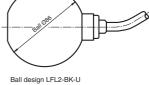
Features

- Switch element: Micro switch, mercury-free
- · Limit value detection for fluids
- Sleeve design: small diameter, mounting through G1 tap ٠ hole possible
- Ball design: high buoyancy

Function

The microswitch (change-over contact) is integrated in a PP float and is activated in the event of deviations from the horizontal position. The switching ball in the float, which moves along an axis, activates the microswitch.





CE

Assembly



Connection

Cable colours	
black-brown	
black-blue	

= = when potential-free contact open contact closed



Electrical specifications	
Contact loading	250 V AC/3 A; 150 V DC/0.25 A resistive load; 60 V DC/1 A resistive load
Rated insulation voltage	300 V
Pulse withstand voltage	4 kV
Directive conformity	
Low voltage	
Directive 2006/95/EC	EN 60947-5-1:2004 + Cor.:2005 + A1:2009
Conformity	
Degree of protection	IEC 60529:2001
Application	
Description	microswitch with switching ball, change-over contact
Function and system design	
Equipment architecture	This device may be used with any sequential circuit, as long as the circuit can support the electrical circuit values of the switching elements.
Operating conditions	
Installation conditions	
Installation instructions	 range of application and minimum length between mounting and float: PVC version: ≥ 50 mm (2 in), preferred for water PUR version: ≥ 100 mm (4 in), preferred for fuels, heating oils, oily fluids CSM/CM version: ≥ 100 mm (4 in), preferred for many acids and lyes mounting: The float switch is mounted either from sidewards through a cable gland ≥ G1A into the vessel or by means of a counter weight or rods (e. g. float switch assembly) from the top.
Process conditions	
Process pressure (static pressure)	sleeve design: ≤ 3 bar at 20 °C (68 °F) ball design: ≤ 2 bar at 20 °C (68 °F)
Density	sleeve design: $\geq 0.8 \text{ g/cm}^3$ ball design: $\geq 0.6 \text{ g/cm}^3$
Ambient conditions	
Ambient temperature	PVC version: 5 70 °C (41 158 °F) PUR version: 5 70 °C (41 158 °F) CSM/CM version: -20 70 °C (-4 158 °F)
Storage temperature	-25 70 °C (-13 158 °F)
Altitude	\leq 2000 m above MSL
Mechanical specifications	
Degree of protection	IP68
Mechanical construction	
Material	float: PP (Polypropylene) cable: - PVC version: PVC cable, highly flexible (3 x 0.75 mm ²) - PUR version: PUR cable, highly flexible (3 x 0.50 mm ²) - CSM/CM version: CSM/CM cable (chlorinated polyethylene, (3 x 0.75 mm ²))
Switching point	switch angle: upper switching point +25° (\pm 10°), lower switching point -14° (\pm 16°), measured against the horizontal
General information	
Supplementary information	Statement of Conformity, Declaration of Conformity, Attestation of Conformity and instructions have to be observed where applicable. For information see www.pepperl-fuchs.com.

USA: +1 330 486 0002 pa-info@us.pepperl-fuchs.com

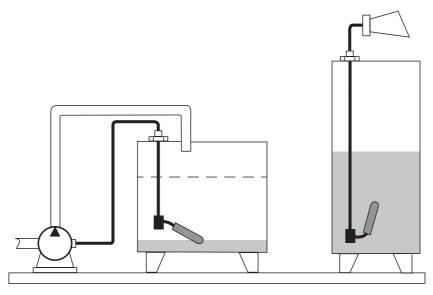
Germany: +49 621 776 2222 pa-info@de.pepperl-fuchs.com

Singapore: +65 6779 9091 pa-info@sg.pepperl-fuchs.com



Application

Controlling pumps and valves with one switch or signal level height or limit



Mounting

Mount the float switch in the following way:

- Insert the float switch into the tank through a tapped hole G1A.
- Srcew the float switch with the gland screw connection G1A. •
- If it is installed from above, use the counter weight LFL-Z32 or LFL-Z33 for mounting. •





The fulcrum of the cable should always be horizontal.

The cable length between the fixture and the floating body is dependent on the cable type.

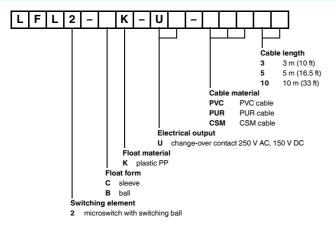
When using the counter weight, place an extra strain relief (e.g. a knot in the cable) behind the gland screw connection - on the outside of the tank.



Accessories

- LFL-Z231, counter nut, G1A, PVC
- LFL-Z32, counter weight, grey cast iron with plastic coating (Polycarbonate) •
- LFL-Z33, counter weight, grey cast iron with ECTFE coating (Halar) ٠
- LFL-Z131, gland screw connection G1A, PVC
- LFL-Z132, gland screw connection G1A, brass
- LFL-Z161, gland screw connection G2A, PVC
- LFL-Z431, gland screw connection 1 NPT, PVC
- LFL-Z432, gland screw connection 1 NPT, brass
- LFL-Z461, gland screw connection 2 NPT, PVC

Type code/model number





4