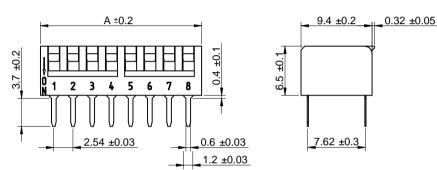
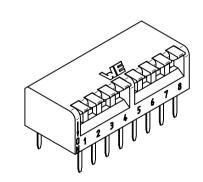
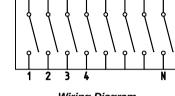
# 2.54 ±0.03







Wiring Diagram

## TECHNICAL CHARACTERISTICS

# **SPECIFICATION** >Contact Rating:

Switching: 25mA, 24VDC 100mA, 50VDC Non-Switching:

>Contact Resistance:

Initial: 50mOHM max. After Life Test: 100mOHM max. >Insulation Resistance: min. 100MOHM at 500VDC >Dielectric Strength: 500VAC for 1 minute >Operating Force: 1000g max. >Mechanical Life: min. 5000 cycles >Electrical Life: 2000 cycles / 25mA, 24VDC

>Flat Actuator Type

### MATERIAL

PPS UL 94V-0, color Black >Cover: >Base: HTN UL 94V-0, color Black >Actuator: PA 46 UL 94V-0. color White

>Contact: Gold Plated >Terminal: Tin Plated

# **SOLDERING INFORMATION**

>Terminal in THT version

>Wave soldering 260°C 10 sec. max

>Hand soldering with 30W or under at 350°C for 3 sec. max

or at 270°C for 5 sec. max

>Keep in "off" position during soldering

>Ultrasonic cleaning not re-commended

>Any inflow of Flux into the switch may influence the contact function

### **ENVIRONMENTAL**

>Storage condition: -40°C ~ +85°C >Operation condition: -40°C ~ +85°C >Compliance: Lead Free, ROHS, Reach

# **PACKAGING INFORMATION**

>Tube packaging only

>On delivery in "off" position

DIMENSION						
No.Of Pole	2	3	4	5	6	7
Dim. A (mm)	6.08	8.62	<u>11.16</u>	13.70	16.24	18.78
No.Of Pole	8	1	0	12		
Dim. A (mm)	21.32	26	.40	31.48		

This electronic component is designed and developed with the intention for use in general electronics equipments.

1.44 ±0.03

Before incorporating the components into any equipments in the field such as aerospace, aviation, nuclear control, submarine, transportation, (automotive control, train control, ship control), transportation signal, disaster prevention, medical, public information network etc. where higher safety and reliability are especially required or if there is possibility of direct damage or injury to human body, Wurth Elektronik must be asked for a written approval.

In addition, even electronic component in general electronic equipments, when used in electrical circuits that require high safety, reliability function or performance, the sufficient reliability evaluation-check for the safety must be performed before by the user before usage.

								, ,			
า	Projection Projection			GENERAL TOLERANCE .x = +/- 0,2 .xx = +/- 0.15		Basic mater	ial				
		WÜRTH ELEKTRONIK			.xx = 17-0,10						
,						Date	Name	DESCRIPTI	ON		
her					Drawn	09-02-24	Jelisarow	   WS-DITU, F	Piano tyne		
					Checked	09-02-24	Hsu	THT version, flat Actuator without top tape sealed			
d								TITI VEISIOI	i, ilat Actuator w	illiout top tape sealed	
s, ons					WE	Würth Elektronik		Scale	2:1	Position	SIZE
	b	Revised MatchCode	14-07-24	AL	(RDX CAD						- 0.22
	а	warning text	11-10-26	WJ	CAD		Drawing No. 4183171709xx			A4	
	REV	FILE	DATE	BY	EDV NO 4183171709xx.dft		System :Solid Edge V20				

Scale - 2:1