

#### 1.6X0.8mm SMD CHIP LED LAMP

Part Number: KP-1608SECK

Super Bright Orange

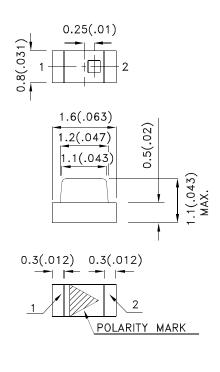
#### **Features**

- 1.6mmX0.8mm SMT LED, 1.1mm thickness.
- Low power consumption.
- Wide viewing angle.
- Ideal for backlight and indicator.
- Various colors and lens types available.
- Package: 2000pcs / reel.
- Moisture sensitivity level : level 3.
- RoHS compliant.

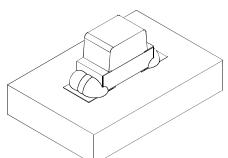
#### Description

The Super Bright Orange device is made with AlGaInP (on GaAs substrate) light emitting diode chip.

### **Package Dimensions**







- 1. All dimensions are in millimeters (inches).
- 2. Tolerance is  $\pm 0.1(0.004")$  unless otherwise noted.
- 3.The specifications, characteristics and technical data described in the datasheet are subject to change without prior notice.
  4.The device has a single mounting surface. The device must be mounted according to the specifications.





SPEC NO: DSAC1227 **REV NO: V.14A** DATE: JAN/10/2012 PAGE: 1 OF 5 APPROVED: WYNEC **CHECKED: Allen Liu** DRAWN: C.H.Han ERP: 1203000058

#### **Selection Guide**

Part No.	Dice	Lens Type	lv (mcd) [2] @ 20mA		Viewing Angle [1]
			Min.	Тур.	201/2
KP-1608SECK	Super Bright Orange (AlGaInP)	Matan Class	120	250	· 120°
		Water Clear	*80	*180	

#### Notes:

- 1. 01/2 is the angle from optical centerline where the luminous intensity is 1/2 of the optical peak value.
  2. Luminous intensity/ luminous Flux: +/-15%.

  \* Luminous intensity value is traceable to the CIE127-2007 compliant national standards.

### Electrical / Optical Characteristics at TA=25°C

Symbol	Parameter	Device	Тур.	Max.	Units	Test Conditions
λpeak	Peak Wavelength	Super Bright Orange	610		nm	IF=20mA
λD [1]	Dominant Wavelength	Super Bright Orange	601		nm	IF=20mA
Δλ1/2	Spectral Line Half-width	Super Bright Orange	29		nm	IF=20mA
С	Capacitance	Super Bright Orange	15		pF	VF=0V;f=1MHz
VF [2]	Forward Voltage	Super Bright Orange	2.1	2.5	V	IF=20mA
lr	Reverse Current	Super Bright Orange		10	uA	V <sub>R</sub> =5V

#### Notes:

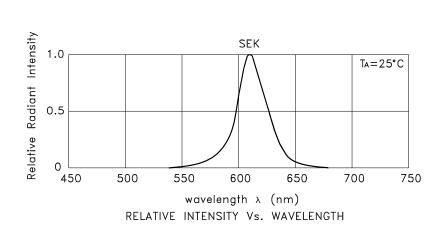
- 1.Wavelength: +/-1nm. 2. Forward Voltage: +/-0.1V.

#### Absolute Maximum Ratings at TA=25°C

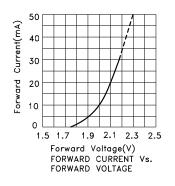
Parameter	Super Bright Orange	Units	
Power dissipation	75	mW	
DC Forward Current	30	mA	
Peak Forward Current [1]	195	mA	
Reverse Voltage	5	V	
Operating Temperature	-40°C To +85°C		
Storage Temperature	-40°C To +85°C		

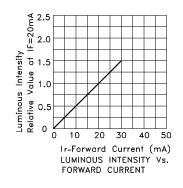
Note: 1. 1/10 Duty Cycle, 0.1ms Pulse Width.

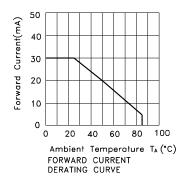
SPEC NO: DSAC1227 **REV NO: V.14A** DATE: JAN/10/2012 PAGE: 2 OF 5 APPROVED: WYNEC **CHECKED: Allen Liu** DRAWN: C.H.Han ERP: 1203000058

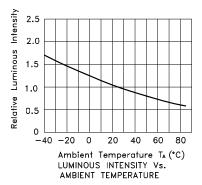


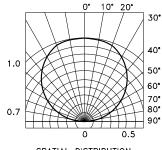
Super Bright Orange KP-1608SECK











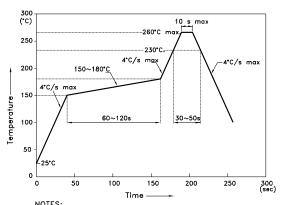
SPATIAL DISTRIBUTION

SPEC NO: DSAC1227 REV NO: V.14A DATE: JAN/10/2012 PAGE: 3 OF 5
APPROVED: WYNEC CHECKED: Allen Liu DRAWN: C.H.Han ERP: 1203000058

#### KP-1608SECK

Reflow soldering is recommended and the soldering profile is shown below. Other soldering methods are not recommended as they might cause damage to the product.

Reflow Soldering Profile For Lead-free SMT Process.



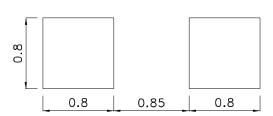
- NOTES:

  1.We recommend the reflow temperature 245°C(+/-5°C). The maximum soldering temperature should be limited to 260°C.

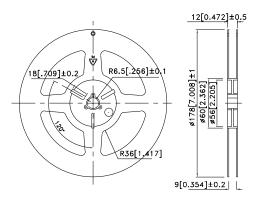
  2.Don't cause stress to the epoxy resin while it is exposed to high temperature.
- to high temperature.

  3.Number of reflow process shall be 2 times or less.

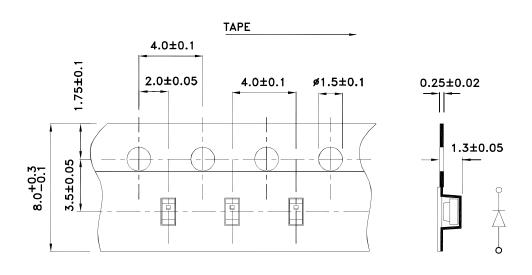
### Recommended Soldering Pattern (Units: mm; Tolerance: ± 0.1)



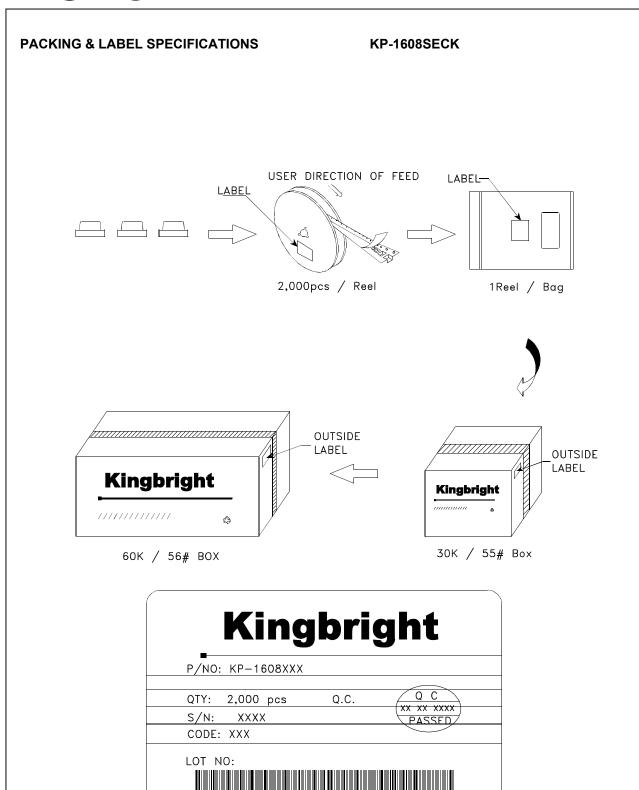
#### **Reel Dimension**



Tape Dimensions (Units : mm)



SPEC NO: DSAC1227 APPROVED: WYNEC REV NO: V.14A CHECKED: Allen Liu DATE: JAN/10/2012 DRAWN: C.H.Han PAGE: 4 OF 5 ERP: 1203000058



SPEC NO: DSAC1227 APPROVED: WYNEC REV NO: V.14A CHECKED: Allen Liu DATE: JAN/10/2012 DRAWN: C.H.Han

RoHS Compliant

PAGE: 5 OF 5 ERP: 1203000058