

www.sgxsensortech.com

PRODUCT SPECIFICATIONS SGX-BLD1

TRDU Battery Leakage Detection Sensor

BLD1 is a Battery Failure Detection sensor that measures H2 concentration when different battery leakage occur through CAN communication.

The module has to be placed in the battery enclosure allowing to sense H2 gas generated during a failure mode.

BLD1 solution allow Battery Management System (BMS) to monitor the safe operation of the battery and send an **earlier signal** during a thermal runaway warning to give time to passengers to leave the vehicle safely.

Features:

- Automotive product
- Fast response time (<1 second)
- Thermal conductivity gas sensor (high reliability technology)
- High H2 range detection from 0 up to 10%
- Low power consumption (25mA)
- CAN 500kbps High Speed communication
- Standard automotive 4 pins connector
- Watertight housing IP6K7





1 Functional specifications

Courtils 1 2035 Corcelles-Cormondrèche Switzerland

www.sgxsensortech.com

1.1 Principle

There are different failure mode during the battery life time that could occur in an Electric Vehicle.

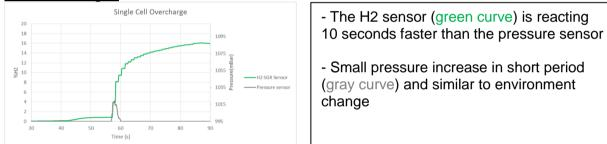
To prevent any injury to the passengers, one solution is to send an alarm as soon as possible to the passenger to leave the car when there is any leakage detection.

Our senor is able to detect the hydrogen gas during a thermal runway and all the failure mode compare to a pressure sensor that could detect just some of them.

In addition, the pressure sensor can't work in all the battery pack architectures (with a venting solution there is more or less no pressure increase detectable)

See below some failure mode examples with a comparison between H2 SGX sensor and a pressure sensor:

Cell Overcharge:



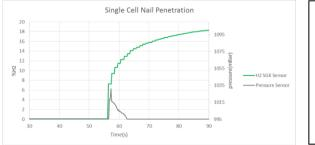
Cell Re-Overcharge:



- The H2 sensor is reacting (green curve).

- The pressure sensor **is not reacting** (gray curve).

Cell Nail penetration:



- The H2 sensor is reacting (green curve) faster than the pressure sensor (gray curve).

- Small pressure increase in short period (gray curve) and similar to environment change

Pressure sensor reference for testing: NPA-201



T: +41 (0) 32 732 1670 F: +41 (0) 32 732 1699 E: info@sgxsensortech.com

www.sgxsensortech.com

Ē

1.2 Main Characteristics

Main technical characteristics	
Temperature and humidity range	0~95% RH
	-40°C to +85°C
Temperature storage	-40°C to 120°C
IP level	IP6K7
Fixing	Bayonet Delphi clip (optional)
Connector	4 pins Tyco Electronics AMP-1-0967640-1 coding A
External dimensions	39mm x 35mm x 27 mm
Weight	< 15 g
Power supply operating range	9 to 18V
Power consumption	<25 mA, 12V <100uA in sleep mode
Output signal	CAN 500kbps High Speed
H2 Concentration range	Minimum 10 vol.% in air Note: Inflammability level >4%
Accuracy	H2 vol.% in air ≤4% : ± 0.4 vol.% H2 H2 vol.% in air ≥4% : ± 10%
Response time (T80)	<60ms
Start-up time	< 400ms
Lifetime	Minimum 10 years Minimum 13'000h



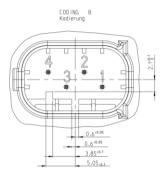
T: +41 (0) 32 732 1670 F: +41 (0) 32 732 1699 E: info@sgxsensortech.com

www.sgxsensortech.com

2 Interface and integration

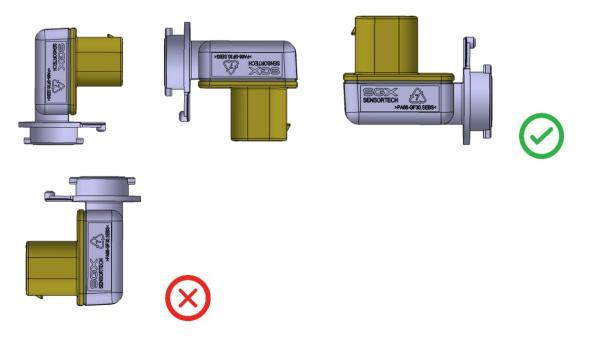
2.1 Connector specification

Connector type	Tyco Electronics AMP-1-0967640-1 coding A
Pinout	Pin1: Vbat Pin2: Ground Pin3: CAN Low Pin4: CAN High
CAN communication	500kbps High Speed



2.2 Recommendation for integration

The sensor must be exposed to measure the air in the battery pack at all times. Preferably, the filtering membrane included in the module should be facing downward. If this is not possible, it should be vertical, but should never be facing upward, to prevent accumulation of dirt, water.



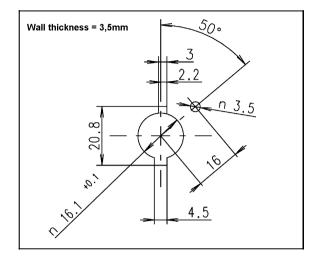


T: +41 (0) 32 732 1670 F: +41 (0) 32 732 1699 E: info@sgxsensortech.com

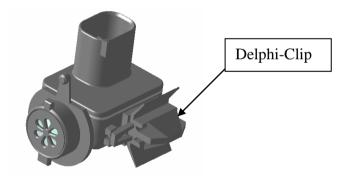
www.sgxsensortech.com

Ē

Bayonet fixing, mating with following interface:



Optional, the sensor can be mounted with a standard Delphi-clip.



Recommended hole for Delphi-Clip

15±0.1mm

8±0.1mm



Sheet Metal Thickness (Max) 0.8 - 2.8mm

For samples availability check with your SGX Sensortech contact person.