SUNON

SPECIFICATION FOR APPROVAL

CUSTOMER	:	
DESCRIPTION	:	DC BRUSHLESS FAN
DIMENSIONS	:	80X80X20 mm
MODEL	:	PMD1208PKB1-A
P/N	:	(2).GN
SUNON SPEC. NO.	:	D08017060G-00
CUSTOMER APPROVAL NO.	:	
APPROVED BY CUSTOMER	•	
(AUTHORIZED)		

	N Dolphin CHECKED Cindy APPROVED Me				SPEC.NO	D08017060G-00			
		-	ISSUE DATE	04.23.2005					
DRAWN			EDITION	1					
	7/17					REVISION DATE	04.14.2007		
						E.SPEC	EN80042		
建準電	機工業股份有	·限公司					-		
SUNON	WEALTH	ELECTR	IC MACHI	NE INDUS	STRY CO.,	LTD.			
No. 30, Lane 296, Sinya Rd., Cianjhen District					TEL:886-7-8135888				
KAOHSIUNG, TAIWAN, R. O. C.]	FAX:886-7-8230505/8230606/8231010				
URL:http://www.sunon.com E-m					E-mail: sunon@email.sunon.com.tw				

96.04.19 發行章

SUNON

		5011011
	BRUSHLESS FAN L : PMD1208PKB1-A	
P/N	: (2).GN	
CHARACTERISTICS	• (2).011	
1. Motor Design	: DC brushless 4 pole motor design.	
2. Insulation Resistance	: More than 10M ohm between intern	al stator and
	lead wire(+) measured at DC 500V.	
3. Dielectric Strength	: Applied AC 500V for one minute or	AC 600V for
	2 seconds between housing and lead	wire(+)
4. Noise Level	: Measured in a semi-anechoic chamb	er
	with background noise level below 1	5
	dB(A). The fan is running in free air	with the
	microphone at a distance of one met	er
	from the fan intake.	
5. Input Power, Current & Speed	: Measured after continuous 10 minut	te
	operation at rated voltage in clean a	ir, and
	at ambient temperature of 25 degree	s C.
6. Tolerance	: ±15% on rated power and current.	
7. Air Performance	: Measured by a double chamber. The	e values
	are recorded when the fan speed has	stabilized
	at rated voltage.	
建準電機工業股份有限公司	SPEC.NO D08017060G-00 REVISION	DATE 04. 14. 2007
SUNONWEALTH ELECTRIC	ISSUE DATE 04. 23. 2005 E D I T	
MACHINE INDUSTRY CO., LTE	PAGE 2 OF 9	TH THE

SPECIFICATIONS		
MODEL: PMD1208PKB1-A		
P/N : (2).GN		14 1000
1-1. Rated Voltage	:	12 VDC
1-2. Operating Voltage Range	:	6~13.8 VDC
1-3. Starting Voltage	:	6 VDC (25 deg. C POWER ON/OFF)
1-4. Rated Speed	:	4600 RPM ± 10%
1-5. Air Delivery	:	53.0 CFM
1-6. Static Pressure	:	0.36 Inch-H ₂ O
1-7. Rated Current	:	390 mA
1-8. Rated Power	:	4.7 WATTS
1-9. Noise Level	:	49 dB(A)
1-10. Direction of Rotation	:	Counter-clockwise viewed from front of fan blade
1-11. Operating Temperature	:	-10 to +70 deg. C
1-12. Storage Temperature	:	-40 to +70 deg. C
1-13. Bearing System	:	Precision ball bearing system
1-14. Weight	:	85 g
1-15. Safety	:	UL/CUR/TUV/CE Approvals
1-16. Protection	:	 Automatic Restart Capability Note: In a situation where the fan is locked by an external force while the electricity is on, an increase in coil temperature will be prevented by temporarily turning off the electrical power to the motor. The fan will automatically restart when the locked rotor condition is released. Polarity Protection

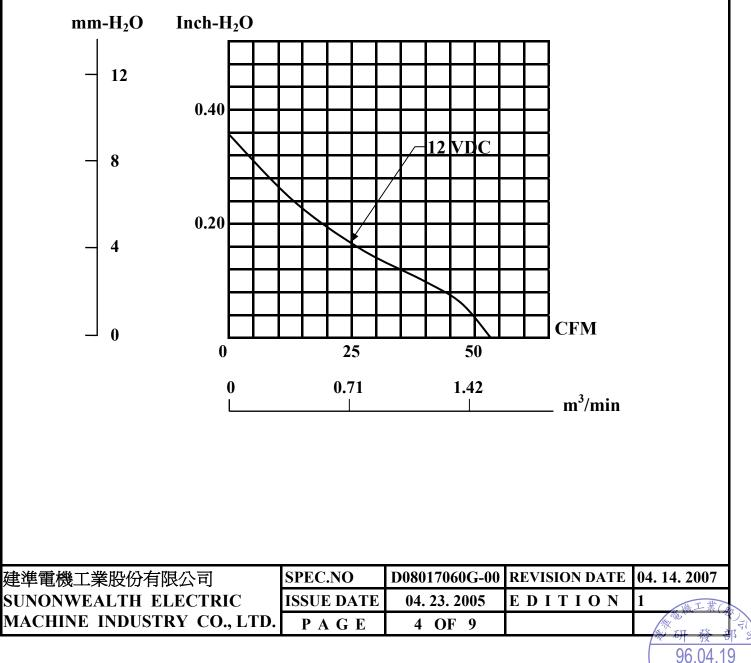
建準電機工業股份有限公司	SPEC.NO	D08017060G-00	REVISION DATE	04. 14. 2007	
SUNONWEALTH ELECTRIC	ISSUE DATE	04. 23. 2005	ΕΟΙΤΙΟΝ	1 藏土業(月	
MACHINE INDUSTRY CO., LTD.	PAGE	3 OF 9			FT AN
					<u></u>

外级部 96.04.19 發行章

MODEL : PMD1208PKB1-A P/N : (2).GN

PERFORMANCE CURVES





發行章

MATERIAL

2-1. Frame

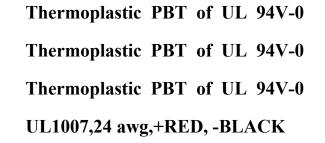
:

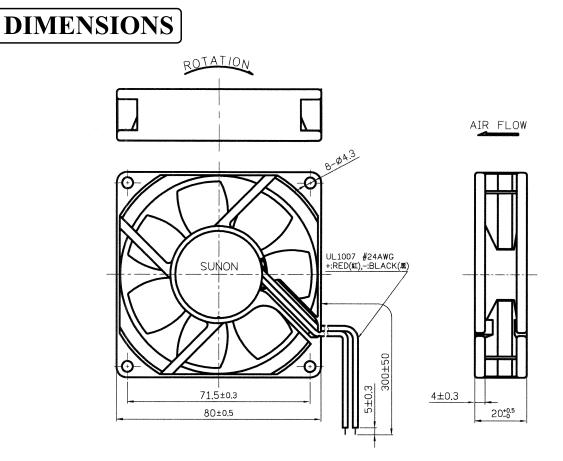
:

:

:

- 2-2. Impeller
- 2-3. Bobbin
- 2-4. Lead Wire





1. Air Flow Direction: Toward label side.

2. Best Mounting Direction: Any orientation.

UNITS: mm							
建準電機工業股份有限公司	SPEC.NO	D08017060G-00	REVISION DATE	04. 14. 2007			
SUNONWEALTH ELECTRIC	ISSUE DATE	04. 23. 2005	ΕΟΙΤΙΟΝ	1 工業 (加)			
MACHINE INDUSTRY CO., LTD.	PAGE	5 OF 9		TI IN IN			

96.04.19 行

發

Notes

I .SAFETY

- 1. DO NOT use or operate this fan in excess of the limitations set forth in this specification. SUNON is not be responsible for the non-performance of this fan and/or any damages resulting from its use, if it is not used or operated in accordance with the specifications.
- 2. SUNON recommends adding a protection circuit to the product or application in which this fan is installed, such as a thermo-fuse, or current-fuse or thermoprotector. The failure to use such a device may result in smoke, fire, electric shock by insulation degradation in cases of motor lead short circuit, overload, or over voltage, and/or other failure.
- 3. SUNON recommends installing a protection device to the product or application in which this fan is installed if there is a possibility of reverse-connection between VDC (+) and GND (-). The failure to install such a device may result in smoke, fire, and/or destruction, although these conditions may not manifest immediately.
- 4. This fan must be installed and used in compliance with all applicable safety standards and regulations.
- 5. Use proper care when handling and/or installing this fan. Improper handling or installation of this fan may cause damage that could result in unsafe conditions.
- 6. Use proper care during installation and/or wiring. Failure to use proper care may cause damage to certain components of the fan including, but not limited to, the coil and lead wires, which could result in smoke and/or fire.
- 7. DO NOT use power or ground PWM to control the fan speed. If the fan speed needs to be adjusted, please contact Sunon to customize the product design for your application.
- 8. For critical or extreme environments, including non stop operation, please contact Sunon and we will gladly provide assistance with your product selection to ensure an appropriate cooling product for your application.

建準電機工業股份有限公司	SPEC.NO	D08017060G-00	REVISION DATE	04. 14. 2007
SUNONWEALTH ELECTRIC	ISSUE DATE	04. 23. 2005	ΕΟΙΤΙΟΝ	1 《微工業(發)
MACHINE INDUSTRY CO., LTD.	PAGE	6 OF 9		愛研發部

96.04.1

Notes

II. SPECIFICATION MODIFICATION

- 1. SUNON offers engineering assistance on fan installation and cooling system design.
- 2. All changes, modifications and/or revisions to the specifications, if any, are incorporated in the attached specifications.
- 3. No changes, modifications and/or revisions to these specifications are effective absent agreement, by both Sunon and the customer, in writing.
- 4. This fan will be shipped in accordance with the attached specification unless SUNON and the customer have agreed otherwise, in writing, as specficied in Paragraph 3, above.

III. OTHER

- 1. When building your device, please examine thoroughly any variation of EMC, temperature rise, life data, quality, etc. of this product by shock/drop/vibration testing, etc. If there are any problems or accidents in connection with this product, it should be mutually discussed and examined.
- 2. Use proper care when handling this fan. Components such as fan holders or bearings may be damaged, if touched with fingers or other objects. Additionally, static electricity (ESD) may damage the internal circuits of the fan.
- **3.** DO NOT operate this fan in proximity to hazardous materials such as organic silicon, cyanogens, formalin, phenol, or corrosive gas environments including, but not limited to, H₂S, SO₂, NO₂, or Cl₂.
- 4. SUNON recommends that you protect this fan from exposure to outside elements such as dust, condensation, humidity or insects. Exposure of this fan to outside elements such as dust, condensation, humidity or insects may affect its performance and may cause safety hazards. SUNON does not warrant against damage to the product caused by outside elements

建準電機工業股份有限公司	SPEC.NO	D08017060G-00	REVISION DATE	04. 14. 2007
SUNONWEALTH ELECTRIC	ISSUE DATE	04. 23. 2005	ΕΟΙΤΙΟΝ	1 《微工業(發)
MACHINE INDUSTRY CO., LTD.	PAGE	7 OF 9		微研發 部

96.04.1

Notes

- 5. This fan must be installed properly and securely. Improper mounting may cause harsh resonance, vibration, and noise.
- 6. Fan guards may prevent injury during handling or installation of the fan and are available for sale with this fan.
- 7. Unless otherwise noted, all testing of this fan is conducted at 25°C ambient temperature and sixty-five percent (65%) relative humidity.
- 8. DO NOT store this fan in an environment with high humidity. This fan must be stored in accordance with the attached specifications regarding storage temperature. If this fan is stored for more than 6 months, SUNON recommends functional testing before using.
- 9. SUNON reserves the right to use components from multiple sources at its discretion. The use of components from other sources will not affect the specifications as described herein.
- 10. The "Life Expectancy" of this fan has not been evaluated for use in combination with any end application. Therefore, the Life Expectancy Test Reports (L10 and MTTF Report) that relate to this fan are only for reference.

VI. WARRANTY

This fan is warranted against all defects which are proved to be fault in our workmanship and material for one year from the date of our delivery. The sole responsibility under the warranty shall be limited to the repair of the fan or the replacement thereof, at SUNON's sole discretion. SUNON will not be responsible for the failures of its fans due to improper handing, misuse or the failure to follow specifications or instructions for use. In the event of warranty claim, the customer shall immediately notify SUNON for verification. SUNON will not be responsible for any consequential damage to the customer's equipment as a result of any fans proven to be defective.

建準電機工業股份有限公司	SPEC.NO	D08017060G-00	REVISION DATE	04. 14. 2007
SUNONWEALTH ELECTRIC	ISSUE DATE	04. 23. 2005	ΕΟΙΤΙΟΝ	1 《微工業》
MACHINE INDUSTRY CO., LTD.	PAGE	8 OF 9		♥研發部

Declaration of RoHS

Control declaration of environment-related substances/materials

1.In accordance with the Restriction of Hazardous Substances (RoHS) Directive, Sunon product with P/N: GN models have complied with law and discipline not to employ the forbidden substances, and restrict the allowable concentration of some limited substances deliberately in our components.

No		Substance	Criteria		
1	CFCs & HCFCs (ozone depleti	ng substances)	Forbidden		
2	Chlorinated Organic Solvent	Chlorinated Organic Solvent			
		Plastic (Frame, Impeller, wire harness, etc.)	<100ppm		
	Lead and its compounds	Solder	<1000ppm		
3		Steel alloy	<3500ppm		
		Aluminium alloy	<4000ppm		
		Copper alloy	<4wt%		
		Solder	<20ppm		
4	Cadmium and its compounds	Parts composed of metals containing zinc (e.g. brass, zinc for die casting)	<100ppm		
		Plastic	<5ppm		
5	PBBs and PBDEs				
6	PCB and PCT				
7	CP, Short-chain Chlorinated pa	araffins C10-13, Cl≥48 wt%	Forbidden		
8	Mirex				
9	PCN	Forbidden			
10	Hexavalent Chromium compou	ins	<100ppm		
11	Mercury and its compounds				
12	Asbestos		Forbidden		
13	Organic Tin compounds		Forbidden		
14	Azo compounds		Forbidden		
15	TBBP-A in external case plastic	c parts of products (PCB is exempted)	<1000ppm		
16	Nickel in external case parts, whic	h are likely to result in prolonged skin exposure	<1000ppm		

建準電機工業股份有限公司	SPEC.NO	D08017060G-00	REVISION DATE	04. 14. 2007
SUNONWEALTH ELECTRIC	ISSUE DATE	04. 23. 2005	ΕΟΙΤΙΟΝ	1 减工業(加)
MACHINE INDUSTRY CO., LTD.	PAGE	9 OF 9		

<u>96.04.19</u>