Touchless Switch



Description

- Touchless momentary push button (NO1) or as latching switch (LA)
- Protection against unintended switching
- Precise operating
- Potential free output contacts
- Laser lettering possible
- Vandal resistant
- 4 wires, 26AWG, 0.128 mm²

Unique Selling Proposition

- Variable supply voltage
- High reliability
- Wiping and cleaning the surface does not trigger a switching operation

Technical Data

Electrical Data	
Switching Function	momentary (NO1) or latching (LA)
Switching Voltage	max. 42 VAC / 60 VDC
Switching Current	max. 100 mA
Electrical Rating	1 W
Switch Resistance OFF	> 10 MΩ
Switch Resistance ON	< 16Ω
Supply Voltage LED	VDC
Current Consumption LED red	8.0 mA (typ) / 15.0 mA (max)
/ green	Peak: 34 mA (switch is open)
	10.0 mA (typ) / 17.0 mA (max)
	Peak: 34 mA (switch is closed)
Reverse Polarity Protection	yes
Output Type	OptoMOS Relay
Lifetime	>20 million actuations
connection type ²	4 wires, 26AWG, 0.128 mm ²

See below: Approvals and Compliances

Characteristics

- Housing made from stainless steel
- With ring illumination
- Wearless, no moving parts
- Attractive design
- Insensitive to water and rain
- Other versions on request

- MOQ: 1000 pcs.

Weblinks

pdf data sheet, html datasheet, General Product Information, CAD-Drawings, Product News, Detailed request for product, Landing Page

Mechanical Data	
Actuation Type	optical
Actuating Force	none
Shock Protection	IK09
Mounting Depth	16.5 mm
Tightening Torque Plastic Nut	2.5 Nm
Climatical Data	
Operating Temperature	-30 to 85 °C
Storage Temperature	-40 to 85 °C
IP Protection Class Front Side	IP67 acc. to IEC 60529
Material	
Housing	Stainless Steel
Illuminated Ring (Ring Illumi-	PMMA
nation)	
Sensor Window	PC
Seal Ring	NBR70

¹ on request also available as NC / ² on request also available with cable or connector

Approvals and Compliances

Detailed information on product approvals, code requirements, usage instructions and detailed test conditions can be looked up in Details about Approvals

SCHURTER products are designed for use in industrial environments. They have approvals from independent testing bodies according to national and international standards. Products with specific characteristics and requirements such as required in the automotive sector according to IATF 16949, medical technology according to ISO 13485 or in the aerospace industry can be offered exclusively with customer-specific, individual agreements by SCHURTER.

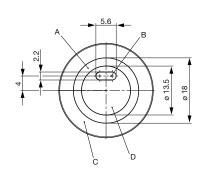
TTS

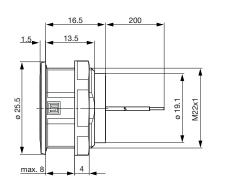
Compliances

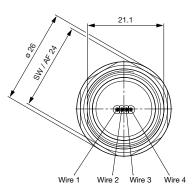
The product complies with following Guide Lines

	0		
Identification	Details	Initiator	Description
CE	CE declaration of conformity	SCHURTER AG	The CE marking declares that the product complies with the applicable requirements laid down in the harmonisation of Community legislation on its affixing in accordance with EU Regulation 765/2008.
RoHS	RoHS	SCHURTER AG	Directive RoHS 2011/65/EU, Amendment (EU) 2015/863
REACH	REACH	SCHURTER AG	On 1 June 2007, Regulation (EC) No 1907/2006 on the Registration, Evaluation, Authorization and Restriction of Chemicals 1 (abbreviated as "REACH") entered into force.

Dimension [mm]

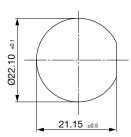






- A B C D ring illumination
- sensor window housing
- actuator

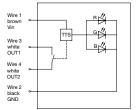
Mounting hole



Connection diagram

Connection wire assignment								
Wire-number Wire color function								
Wire 1	brown	Vin = 5 VDC28 VDC						
Wire 2	black	GND						
Wire 3	white	OUT1						
Wire 4	white	OUT2						





Lettering Colour of Laser Lettering

Material	Lettering Colour	
Stainless Steel	black	Filled letters

Order Index Lettering

Laser Marking			
001 = A	021 = U	041 =÷	061 = EIN
002 = B	022 = V	042 = *	062 = AUS
003 = C	023 = W	043 = =	063 = AUF
004 = D	024 = X	044 = #	064 = AB
005 = E	025 = Y	045 = ↔	065 = ON
006 = F	026 = Z	046 = ‡	066 = OFF
007 = G	027 = 0	047 = →	067 = UP
008 = H	028 = 1	048 = ←	068 = DOWN
009 = I	029 = 2	049 = ↓	069 = HIGH
010 = J	030 = 3	050 = ↑	070 = LOW
011 = K	031 = 4	051 = %	071 = ON/OFF
012 = L	032 = 5	052 = √	072 = START
013 = M	033 = 6	053 = CTRL	073 = RESET
014 = N	034 = 7	054 = RETURN	074 =
015 = O	035 = 8	055 = SHIFT	075 = 🌾
016 = P	036 = 9	056 = LOCK	076 =
017 = Q	037 = +	057 = STOP	077 =
018 = R	038 =-	058 = ENTER	
019 = S	039 =.	059 = BACK	
020 = T	040 = x	060 = LINE	
Please note that the font size d	lepends on the number of charac	ers	

TT	S -	22	- NO	A10	- 06]-[S0	NC	В	S0	NC	-	RI	0RG	VAR	-	w	0	000	-	Α	С
			2																			

Diameter		0	1
22 mm	=	22	
Switch Function		9	2
Normally open	=	NO	
Latching	=	LA	
Rated current		0	3
100mA	=	A10	
Detection distance		9	4
6 cm	=	06	
Housing material		۹,	5
Stainless steel	=	S0	
Housing color		0	6
Natural	=	NC	
Mounting		9	7
Thread (M) W/ anti-rotation protection	=	В	
Actuator material		0	8
Stainless steel	=	S0	
Actuator color		0	9
Natural	=	NC	
Illumination type		۹,	10
Ring illumination	=	RI	

Illered and the second second		6 4	
Illumination color		🔍 🍳 1'	1
Red-green	=	0RG	
Supply voltage illumination	on	S 🐴 🕺	2
5-28V	=	VAR	
Terminal-main function		Sec. 4	3
Flexible Wire	=	W	
Lettering type		S 🔍 🐴	4
No lettering	=	0	
Marking type		S 🐴 🔤	5
None	=	000	
Housing shape		S 10	6
Round	=	A	
Accessories		S 1	7
Hex nut plastic w / O-Ring	=	С	

All Variants

Diameter [mm]	Illumination	Illumination Color	Function	Accessories	Order Number
Diameter [mm]	mannadon	inactive / active	Tuncuon	Accessories	
22	Ring Illumination	bi-colored green / red	latching (LA)	Hex nut plastic	3-131-913
22	Ring Illumination	bi-colored green / red	momentary (NO1)	Hex nut plastic	3-131-894

Latching and momentary NO switch are open after power-up (protection against unintended switching)

10 Pcs

Availability for all products can be searched real-time:https://www.schurter.com/en/Stock-Check/Stock-Check-SCHURTER

Minimum order quantity for standard variants with or without laser marking is 10 pieces.

Packaging unit

09.07.2021