

T-1 (3mm) RIGHT ANGLE LED INDICATOR

P/N: L-710A8EW/1YD

YELLOW

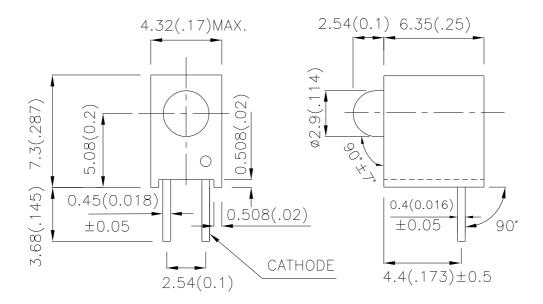
Features

- ●I.C. COMPATIBLE.
- •BLACK CASE ENHANCES CONTRAST RATIO.
- •WIDE VIEWING ANGLE.
- •HIGH RELIABILITY LIFE MEASURED IN YEARS.
- ●UL RATING: 94V-0.
- ●HOUSING MATERIAL: TYPE 66 NYLON.
- ●RoHS COMPLIANT.

Description

The Yellow source color devices are made with Gallium Arsenide Phosphide on Gallium Phosphide Yellow Light Emitting Diode.

Package Dimensions



Notes

- All dimensions are in millimeters (inches).
- 2. Tolerance is $\pm 0.25(0.01")$ unless otherwise noted.
- 3. Lead spacing is measured where the leads emerge from the package.

4. Specifications are subject to change without notice.

SPEC NO: DSAE7180 REV NO: V.4 DATE: NOV/17/2005 PAGE: 1 OF 3
APPROVED: J. Lu CHECKED: Allen Liu DRAWN: W.J.ZHU

Kingbright

Selection Guide

Part No.	Dice	Lens Type	lv (m @ 10	,	Viewing Angle	
		,	Min.	Тур.	2 θ 1/2	
L-710A8EW/1YD	YELLOW (GaAsP/GaP)	YELLOW DIFFUSED	5	12	40°	

Electrical / Optical Characteristics at Ta=25°C

Symbol	Parameter	Device	Тур.	Max.	Units	Test Conditions
λpeak	Peak Wavelength	Yellow	590		nm	IF=20mA
λD	Dominant Wavelength	Yellow	588		nm	IF=20mA
Δλ1/2	Spectral Line Half-width	Yellow	35		nm	IF=20mA
С	Capacitance	Yellow	20		pF	VF=0V;f=1MHz
VF	Forward Voltage	Yellow	2.1	2.5	V	IF=20mA
lR	Reverse Current	Yellow		10	uA	VR = 5V

Absolute Maximum Ratings at Ta=25°C

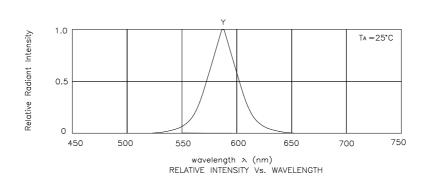
Parameter	Yellow			
Power dissipation	105	mW		
DC Forward Current	30	mA		
Peak Forward Current [1]	140	mA		
Reverse Voltage	5	V		
Operating/Storage Temperature	-40°C To +85°C			
Lead Solder Temperature [2]	260°C For 3 Seconds			
Lead Solder Temperature [3]	der Temperature [3] 260°C For 5 Seconds			

- 1. 1/10 Duty Cycle, 0.1ms Pulse Width.
- 2. 2mm below package base.
- 3. 5mm below package base.

DATE: NOV/17/2005 SPEC NO: DSAE7180 REV NO: V.4 PAGE: 2 OF 3 APPROVED: J. Lu CHECKED: Allen Liu DRAWN: W.J.ZHU

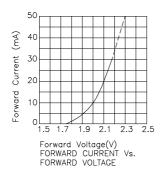
Note: 1. θ 1/2 is the angle from optical centerline where the luminous intensity is 1/2 the optical centerline value.

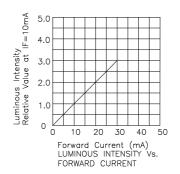
Kingbright

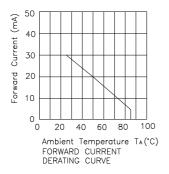


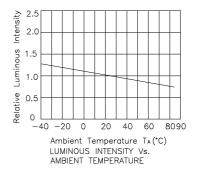
Yellow

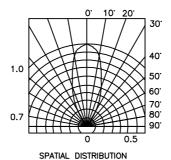
L-710A8EW/1YD











Remarks:

If special sorting is required (e.g. binning based on forward voltage, luminous intensity/ luminous flux or wavelength), the typical accuracy of the sorting process is as follows:

- 1. Wavelength: +/-1nm
- 2. Luminous Intensity/ Luminous Flux: +/-15%
- 3. Forward Voltage: +/-0.1V

Note: Accuracy may depend on the sorting parameters.

SPEC NO: DSAE7180 REV NO: V.4 DATE: NOV/17/2005 PAGE: 3 OF 3
APPROVED: J. Lu CHECKED: Allen Liu DRAWN: W.J.ZHU