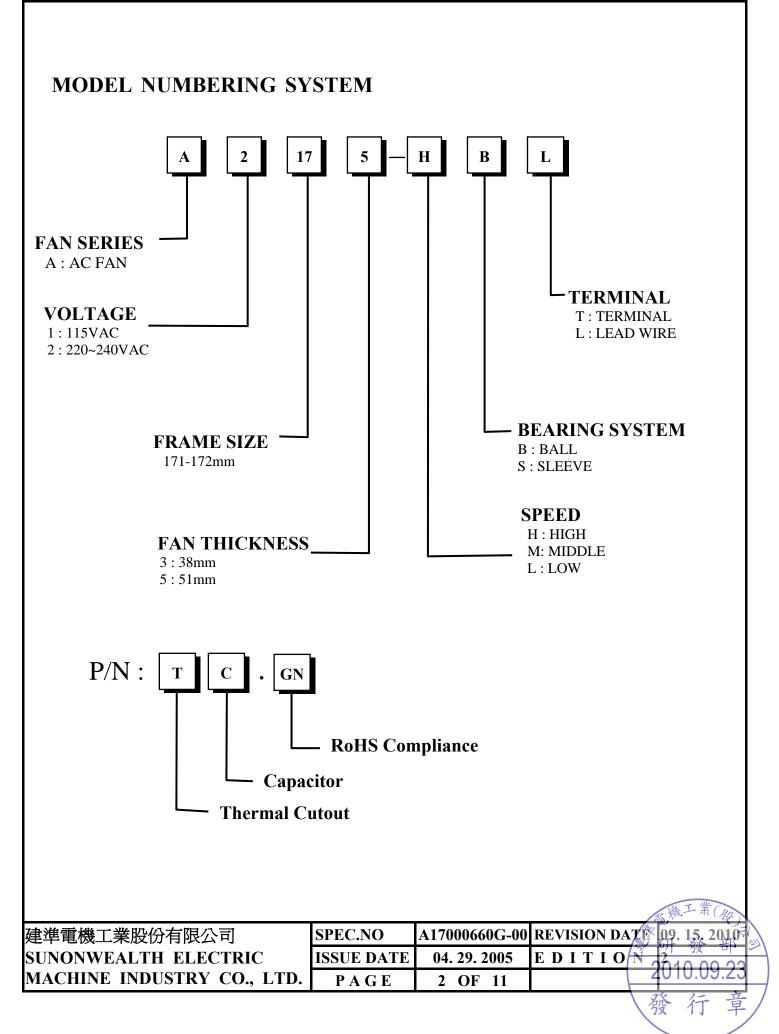
SPECIFICATION FOR APPROVAL

CUSTOMER	:	
DESCRIPTION	:	AXIAL AC FAN
DIMENSIONS	:	171X151X51 mm
MODEL	:	A2175-HBL
P/N	:	TC.GN
SUNON SPEC. NO.	:	A17000660G-00
CUSTOMER APPROVAL NO.	•	
APPROVED BY CUSTOMER	:	
(AUTHORIZED)		

						SPEC.NO	A17000660G-00
	A					ISSUE DATE	04.29.2005
DRAWN	Anna 09/15	CHECKED	Kiddy March	APPROVED	Jacky	EDITION	2
	09/15		March			REVISION DATE	09.15.2010
						E.SPEC	EA17103
建準電	機工業股份	有限公司	J				
SUNO	NWEALTH	ELECT	RIC MACHI	INE INDU	JSTRY CO., 1	LTD.	217
NO. 30	, LN. 296, X	KINYA RI	D., QIANZHE	N DIST.,	TEL:886-7-8	8135888	藏機工業金
KAOH	SIUNG CI	ГҮ 80673,	, TAIWAN (R	. O. C)	FAX:886-7-	8230505/823060	6/82301發 部
URL:ht	ttp://www.s	unon.com	1		E-mail: suno	on@email.sunon	con20*0.09.23

發行章



	5011011
	AXIAL AC FAN
]	MODEL : A2175-HBL
]	P/N : TC.GN
CHARACTERISTICS	
1. Motor Design	: Reliable Alveolate Motor Construction.
2. Insulation Resistance	: 500Megohms minimum at 500 VDC.
3. Dielectric Strength	: 1800 VAC for one second .
4. Motor Protection	: Thermal protected.
5. Noise Level	: Measured in a semi-anechoic chamber
	with background noise level below 15
	dB(A). The fan is running in free air with the
	microphone at a distance of one meter
	from the fan intake.
6. Tolerance	: ±15% on rated power and current.
7. Air Performance	: Measured by a double chamber. The values
	are recorded when the fan speed has stabilized
	at rated voltage.
建準電機工業股份有限公司	SPEC.NO A17000660G-00 REVISION DATE 09. 15, 2010
SUNONWEALTH ELECTRI	
MACHINE INDUSTRY CO.	,LTD. PAGE 3 OF 11 4010.09.23 發行章

發

行

SPECIFICATIONS

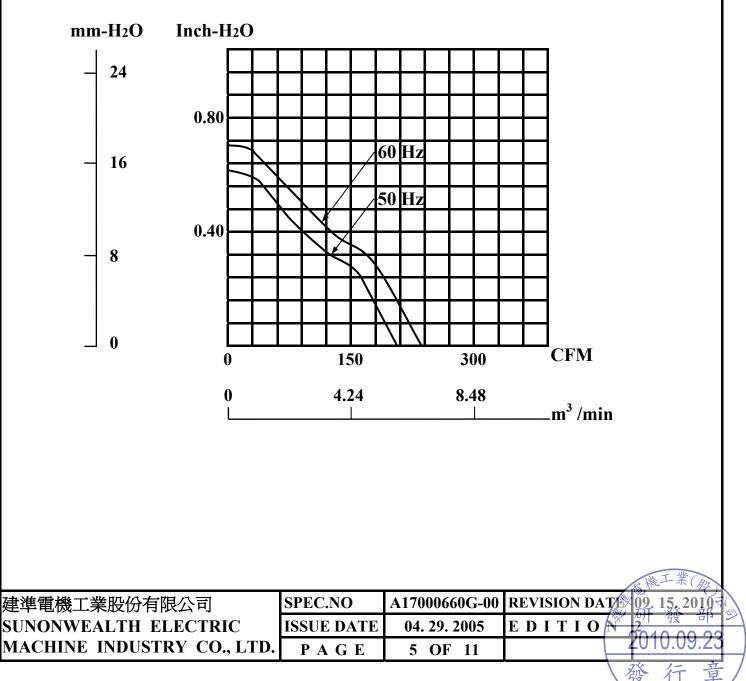
MODEL: A2175-HBL : TC.GN P/N

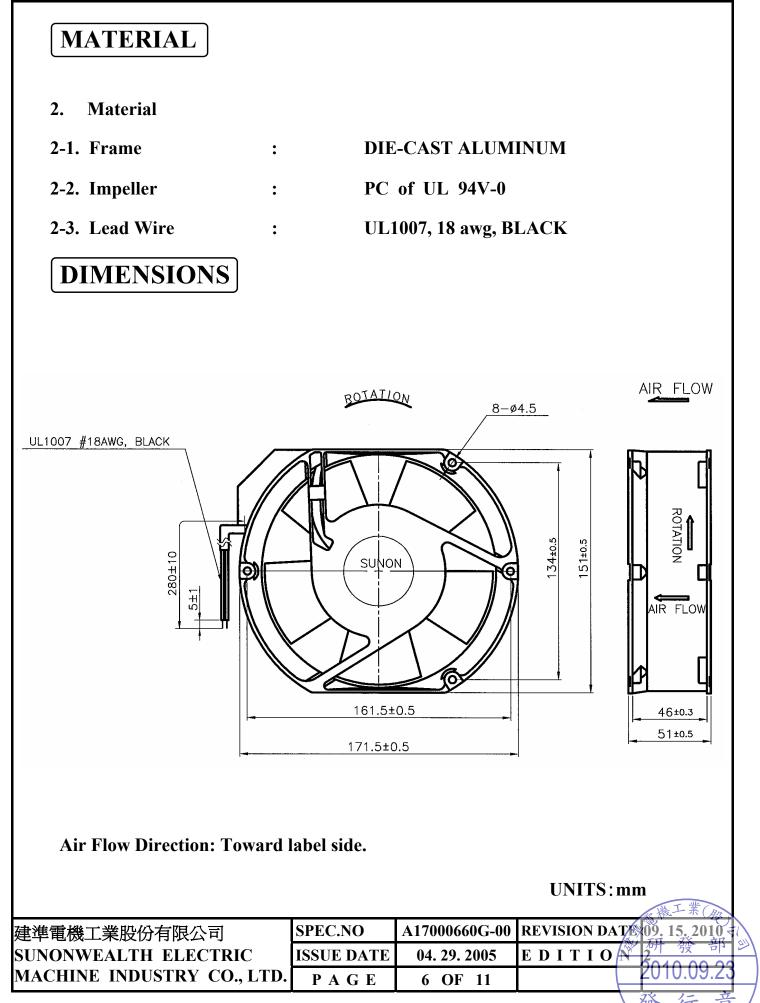
1-1. Rated Voltage	: 220-240 VAC 50/60 Hz					
1-2. Operating Voltage Range	: 150-250 VAC					
1-3. Starting Voltage	: 150 VAC(25 deg. C POWER ON/OFF)					
1-4. Rated Speed	: 2800/3200 RPM ± 10%					
1-5. Air Delivery	: 203/239 CFM					
1-6. Static Pressure	: 0.62/0.69 Inch-H ₂ O					
1-7. Rated Current	: 0.11/0.11 AMP					
1-8. Rated Power	: 25/26 WATTS					
1-9. Noise Level	: 51/58 dB(A)					
1-10. Direction of Rotation	: Clockwise viewed from front of fan blade					
1-11. Operating Temperature	: -10 to +70 deg. C					
1-12. Storage Temperature	: -40 to +70 deg. C					
1-13. Bearing System	: Precision ball bearing system					
1-14. Weight	: 908 g					
1-15. Safety	: UL/CUR/CE/TUV Approvals					
1-16. Vibration	 Vibration of acceleration 1.5G and frequency 5~50~5Hz is applied in all 3 directions(X,Y,Z), in cycles of 1 minute each, for a total vibration time of 30 minutes. 					
	SPEC.NO A17000660G-00 REVISION DATE 09. 15. 2010					
SUNONWEALTH ELECTRIC	ISSUE DATE 04. 29. 2005 E D I T I O 於 27 發 部					
MACHINE INDUSTRY CO., LTD.	PAGE 4 OF 11 2010.09.23					

MODEL : A2175-HBL P/N : TC.GN


PERFORMANCE CURVES

STATIC PRESSURE






Alveolate Motor



Thermal Cutout

With Capacitor



Capacitor

				竊機工業(學)
建準電機工業股份有限公司	SPEC.NO	A17000660G-00	REVISION DA	71 09 15 2010
SUNONWEALTH ELECTRIC	ISSUE DATE	04. 29. 2005	ΕΟΙΤΙΟ	N 2010 00 22
MACHINE INDUSTRY CO., LTD	PAGE	7 OF 11		2010.09.20
				∖發行草/

Notes

I .SAFETY

- 1. DO NOT use or operate this fan in excess of the limitations set forth in this specification. SUNON is not be responsible for the non-performance of this fan and/or any damages resulting from its use, if it is not used or operated in accordance with the specifications.
- 2. SUNON recommends adding a protection circuit to the product or application in which this fan is installed, such as a thermo-fuse, or current-fuse or thermoprotector. The failure to use such a device may result in smoke, fire, electric shock by insulation degradation in cases of motor lock, motor lead short circuit, overload, or over voltage, and/or other failure.
- 3. SUNON recommends installing a protection device to the product or application in which this fan is installed if there is a possibility of reverse-connection between VDC (+) and GND (-). The failure to install such a device may result in smoke, fire, and/or destruction, although these conditions may not manifest immediately.
- 4. This fan must be installed and used in compliance with all applicable safety standards and regulations.
- 5. Use proper care when handling and/or installing this fan. Improper handling or installation of this fan may cause damage that could result in unsafe conditions.
- 6. Use proper care during installation and/or wiring. Failure to use proper care may cause damage to certain components of the fan including, but not limited to, the coil and lead wires, which could result in smoke and/or fire.
- 7. DO NOT use power or ground PWM to control the fan speed. If the fan speed needs to be adjusted, please contact Sunon to customize the product design for your application.
- 8. For critical or extreme environments, including non stop operation, please contact Sunon and we will gladly provide assistance with your product selection to ensure an appropriate cooling product for your application.

				「工業」	
建準電機工業股份有限公司	SPEC.NO	A17000660G-00	REVISION DAT	in the in An	
SUNONWEALTH ELECTRIC	ISSUE DATE	04. 29. 2005	ΕΟΙΤΙΟΙ	微子研發部 🖇	2
MACHINE INDUSTRY CO., LTD.	PAGE	8 OF 11		2010.09.23	

Notes

II. SPECIFICATION MODIFICATION

- 1. SUNON offers engineering assistance on fan installation and cooling system design.
- 2. All changes, modifications and/or revisions to the specifications, if any, are incorporated in the attached specifications.
- 3. No changes, modifications and/or revisions to these specifications are effective absent agreement, by both Sunon and the customer, in writing.
- 4. This fan will be shipped in accordance with the attached specification unless SUNON and the customer have agreed otherwise, in writing, as specficied in Paragraph 3, above.

III. OTHER

- 1. When building your device, please examine thoroughly any variation of EMC, temperature rise, life data, quality, etc. of this product by shock/drop/vibration testing, etc. If there are any problems or accidents in connection with this product, it should be mutually discussed and examined.
- 2. Use proper care when handling this fan. Components such as fan holders or bearings may be damaged, if touched with fingers or other objects. Additionally, static electricity (ESD) may damage the internal circuits of the fan.
- **3.** DO NOT operate this fan in proximity to hazardous materials such as organic silicon, cyanogens, formalin, phenol, or corrosive gas environments including, but not limited to, H₂S, SO₂, NO₂, or Cl₂.
- 4. SUNON recommends that you protect this fan from exposure to outside elements such as dust, condensation, humidity or insects. Exposure of this fan to outside elements such as dust, condensation, humidity or insects may affect its performance and may cause safety hazards. SUNON does not warrant against damage to the product caused by outside elements.

				X I X
建準電機工業股份有限公司	SPEC.NO	A17000660G-00	REVISION DA	TE 09. 15. 2010
SUNONWEALTH ELECTRIC	ISSUE DATE	04. 29. 2005	ΕΟΙΤΙΟ	柳 研 發 部 到
MACHINE INDUSTRY CO., LTD.	PAGE	9 OF 11		2010.09.23

Notes

- 5. This fan must be installed properly and securely. Improper mounting may cause harsh resonance, vibration, and noise.
- 6. Fan guards may prevent injury during handling or installation of the fan and are available for sale with this fan.
- 7. Unless otherwise noted, all testing of this fan is conducted at 25°C ambient temperature and sixty-five percent (65%) relative humidity.
- 8. DO NOT store this fan in an environment with high humidity. This fan must be stored in accordance with the attached specifications regarding storage temperature. If this fan is stored for more than 6 months, SUNON recommends functional testing before using.
- 9. SUNON reserves the right to use components from multiple sources at its discretion. The use of components from other sources will not affect the specfications as described herein.
- 10. The "Life Expectancy" of this fan has not been evaluated for use in combination with any end application. Therefore, the Life Expectancy Test Reports (L10 and MTTF Report) that relate to this fan are only for reference.

VI. WARRANTY

This fan is warranted against all defects which are proved to be fault in our workmanship and material for one year from the date of our delivery. The sole responsibility under the warranty shall be limited to the repair of the fan or the replacement thereof, at SUNON's sole discretion. SUNON will not be responsible for the failures of its fans due to improper handing, misuse or the failure to follow specifications or instructions for use. In the event of warranty claim, the customer shall immediately notify SUNON for verification. SUNON will not be responsible for any consequential damage to the customer's equipment as a result of any fans proven to be defective.

				11 I II
建準電機工業股份有限公司	SPEC.NO	A17000660G-00	REVISION DAT	E 09. 15. 2010
SUNONWEALTH ELECTRIC	ISSUE DATE	04. 29. 2005	ΕΟΙΤΙΟΝ	愛研發部 🔊
MACHINE INDUSTRY CO., LTD.	PAGE	10 OF 11		2010.09.23

發

行

Declaration of RoHS

Control declaration of environment-related substances/materials

1.In accordance with the Restriction of Hazardous Substances (RoHS) Directive, Sunon product with P/N: GN models have complied with law and discipline not to employ the forbidden substances, and restrict the allowable concentration of some limited substances deliberately in our components.

No		Criteria	
1	CFCs & HCFCs (ozone depleting substances)		
2	Chlorinated Organic Solvent		Forbidden
		Plastic (Frame, Impeller, wire harness, etc.)	<100ppm
		Solder	<1000ppm
3	Lead and its compounds	Steel alloy	<3500ppm
		Aluminium alloy	<4000ppm
		Copper alloy	<4wt%
		Solder	<20ppm
4	Cadmium and its compounds	Parts composed of metals containing zinc (e.g. brass, zinc for die casting)	<100ppm
		Plastic	<5ppm
5	PBBs and PBDEs		
6	PCB and PCT		
7	CP, Short-chain Chlorinated pa	Forbidden	
8	Mirex	Forbidden	
9	PCN	Forbidden	
10	Hexavalent Chromium compou	Inds	<100ppm
11	Mercury and its compounds	Forbidden	
12	Asbestos		
13	Organic Tin compounds		
14	Azo compounds		
15	TBBP-A in external case plastic parts of products (PCB is exempted)		
16	Nickel in external case parts, which are likely to result in prolonged skin exposure		

				WH T X
建準電機工業股份有限公司	SPEC.NO	A17000660G-00	REVISION DA	
SUNONWEALTH ELECTRIC	ISSUE DATE	04. 29. 2005	ΕΟΙΤΙΟ	例研發部 到
MACHINE INDUSTRY CO., LTD.	PAGE	11 OF 11		2010.09.23