




48000 SERIES





#### **MAIN FEATURES:**

- O 1 to 3W Small Compact Size PCB Mount
- Single Output Primary Side Regulated
- Output Range: 3.3VDC 24VDC
- O Input Range: 85VAC 265VAC/47 63Hz Or 120VDC 370VDC
- Very Low Standby Power Consumption < 0.15W</li>
- O Better Energetic Efficiency: Meet Requirements Of Energy Star **And EC Code Of Conduct**
- Encapsulated Design And Same Footprint As EE20 Transformer: **Upgrade Your Application Without Redesign Of PCB**
- O Safety: IEC/EN61558-2-16,IEC/EN60950,IEC/EN60335, IEC/EN62368,UL/CUL60950,UL/CUL62368, CE, VDE, ENEC Mark
- O Materials: Uses UL 94-V0 Plastic And Resin
- EMC : Conducted And Radiated Emissions Conform To EN55032, EN55014 And FCC Part 15, CLASS B
- O Immunity Conform To EN61000-3-3, IEC61000-4-2, IEC61000-4-3,IEC61000-4-4,IEC61000-4-5, IEC61000-4-6, IEC61000-4-11

Part No	Power Rating Watts	Output Voltage (VDC)	Output Current (mA)	Ambient Temp. (℃)	Efficiency Typical	Input Range
	2.75		830	50	>620/@220VAC	85VAC-265VAC
48021	2.5	3.3	750	60	>63%@230VAC	(120VDC-370VDC)
	1.0		300	80	>60%@230VAC	
	3.0		600	50	>65%@230VAC	
48022	2.5	5.0	500	60	703%@230VAC	
	1.0		200	80	>60%@230VAC	
	3.0	9.0	330	60	>70%@230VAC	
48023	2.5		280	70		
	1.0		110	80	>67%@230VAC	
	3.0		250	60	>72%@230VAC	
48024	2.5	12	210	70	772%@230VAC	
	1.0	84	80	>67%@230VAC		
	3.0		200	60	×720/@220\/AC	
48025	2.5	15	170	70	>72%@230VAC	
	1.0		67	80	>67%@230VAC	

Revision: 6

Please refer to MYRRA's website and catalogue for MYRRA SMPS application notes.

Page: 1 of 6



			. <b>AL</b> 'us 🔐 <b>(LL</b> '10	<b>CE</b> ✓ RoHS		48000 SERIES
	3.0		170	60	>72%@230VAC	
48026	2.5	18	140	70	>12%@230VAC	
	1.0		56	80	>67%@230VAC	
	3.0		125	60		
48027	2.5	24	105	70	>74%@230VAC	
	1.0		42	80	>70%@230VAC	

Note: Other output voltages are available upon request.

Мо	del: 2.5 Watt	Specification		
	Rated AC input Voltage	100~240Vac or 140VDC-340VDC		
	AC Input Voltage Range	85~265Vac or 120VDC-370VDC		
AC Input	AC Input Frequency Range	47Hz~63Hz		
Characteristics	Rated AC Input Frequency	50/60Hz		
	Input Current	0.15A Max@85Vac~265Vac, at full load		
	Standby Power	0.15W Max(Meet Requirements Of Energy Star And EC Code Of Conduct)		
DC Output Characteristics	Output Voltage Accuracy	± 5%		
	Output Voltage Line	3.3V type: ± 5 %		
	Regulation	Other types(5V,9V,12V,15V,18V and 24V): ± 3 %		
	Output Voltage Load Regulation	± 5%		
		Max 200mVp-p@ Rated AC input, at nominal line (The		
	Ripple & Noise	measuring will be terminated with a 47uF AL E-Cap and		
	Trippie & Troise	a 0.1uF Ceramic-Cap. An oscilloscope set at 20MHz		
		bandwidth)		
		The output voltage shall not exceed $\pm 10\%$ rated output		
	Dynamic Response	voltage @ 50%←→100% Load change, 1A/uS , 1KHz 50%		
		duty cycle		



	c <b>SN</b> °us 4	A8000 SERIES 48000 SERIES		
	Hold Up Time	5mS min@ 100Vac ~240Vac, DC output with full load		
	Turn On Delay	3S max @ 85Vac~265Vac input and DC output with full load		
	Rise Time	50ms max @ 85Vac~265Vac input and DC output with full load		
	Overshoot	The output voltage shall not exceed +10% rated output voltage @ Power on and 85Vac~265Vac input, and DC with full load		
	Undershoot	The output voltage shall not exceed -10% rated output voltage @ Power off and 85Vac~265Vac input and DC output with full load		
	Efficiency	See table (Meets Requirements Of Energy Star And EC Code Of Conduct)		
	Over Current Protection	The power supply shall automatic protect. The power supply shall auto-recover normal operation after the deformation is removed. No excessive heat, odor, or plastic deformation shall occur with no safety hazard		
Protection Characteristics	Output Short Circuit Protection	The power supply shall withstand a continuous output short without damage in 24 hours; The short may be applied before power on, or after power on; The power supply shall resume normal operation after the short is removed, no excessive heat, odor, or plastic deformation shall occur with no safety hazard		
	Over temperature protection	The power supply shall shut down when the junction temperature of PWM controller exceeds the thermal shutdown temperature, typically 140°C ±10°C.		
	Operation Temperature	-25°C ~+ (see table)		
	Operation Humidity	10~ 90% RH(No Condensing) @ full load		
Environmental	Storage Temperature	-40°C~ +85°C		
	Storage Humidity	5%~95%		
	Cooling Method	Ordinary or thermostat		

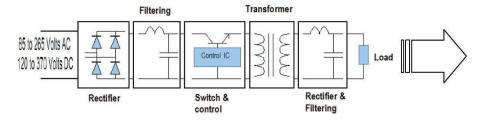


	c <b>S1</b> ° <sub>US</sub>	48000 SERIES 48000 SERIES		
	Dielectric Strength	Primary to Secondary: 4000Vac 5mA, 3 secs.		
	Radiation	Meeting EN55032,EN55014,FCC part 15, Class B. under 3dB margin		
	Conduction	Meeting EN55032,EN55014, FCC part 15,Class B. under 3dB margin		
	Lightning Surge	MeetingIEC61000-4-5:2014,±1KV (surge level can be extended to 6KV with an external circuit - please refer to MYRRA's website and catalogue for MYRRA SMPS application notes).		
	Electrical Fast Transient	Meeting IEC61000-4-4:2012, ±1KV		
	Voltage Dips And Interruptions	Meeting IEC61000-4-11:2004		
Safety & EMC	Voltage Fluctuation And Flicker	Meeting EN61000-3-3:2013		
Requirement	Electrostatic Discharge	Meeting IEC61000-4-2:2008  Contact Discharge ±4KV,Air Discharge ±8KV		
	RF Field Strength Susceptibility  Meeting IEC61000-4-3:2006+A1:2007+A2:2010			
	Conducted Susceptibility Meeting IEC61000-4-6:2013			
	Safety Standards	Meet all requirements of UL/CUL60950 UL/CUL62368 IEC/EN60950 IEC/EN60335 IEC/EN61558-2-16 IEC/EN62368 CE,VDE, ENEC Mark		
Reliability	MTBF	Calculated by MIL-HDBK-217-F2 >200K Hours @230VAC input at max operation temperature; >550K Hours @230VAC input at 25deg.C		
Requirement	Burn-In Test	The unit shall be burned in for 2~ 5hours under 230Vac input and DC with full load at an ambient temperature of 30~45 degrees C		

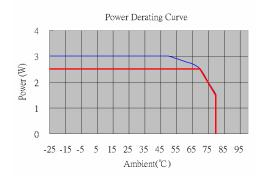


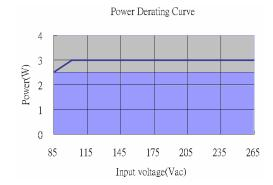
	cSN 18
Net Weight	About 16 grams per product unit
Guarantee	This product meets RoHS standard

#### **SCHEMATIC**



### **DERATING GRAPH** (Typically 12V type)





#### **DIMENSIONS and PINOUT**





48000 SERIES

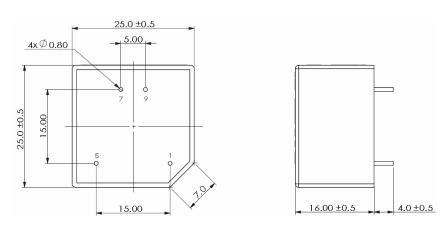
4 PINS

PRI:

Pins 1 – 5: AC or DC Input

SEC:

Pin 7: DC Output +V Pin 9: DC Output 0V



(View From Pins Side)