


# TGS 2602 - for the detection of Air Contaminants

## Features:

- \* High sensitivity to VOCs and odorous gases
- \* Low power consumption
- \* High sensitivity to gaseous air contaminants
- \* Long life
- \* Uses simple electrical circuit
- \* Small size

# **Applications:**

- \* Air cleaners
- \* Ventilation control
- \* Air quality monitors
- \* VOC monitors
- \* Odor monitors



The sensing element is comprised of a metal oxide semiconductor layer formed on the alumina substrate of a sensing chip together with an integrated heater. In the presence of detectable gas, sensor conductivity increases depending on gas concentration in the air. A simple electrical circuit can convert the change in conductivity to an output signal which corresponds to the gas concentration.

The **TGS 2602** has high sensitivity to low concentrations of odorous gases such as ammonia and H<sub>2</sub>S generated from waste materials in office and home environments. The sensor also has high sensitivity to low concentrations of VOCs such as toluene emitted from wood finishing and construction products. Figaro also offers a microprocessor (FIC02667) which contains special software for handling the sensor's signal for appliance control applications.

Due to miniaturization of the sensing chip, TGS 2602 requires a heater current of only 42mA and the device is housed in a standard TO-5 package.

The figure below represents typical sensitivity characteristics, all data having been gathered at standard test conditions (see reverse side of this sheet). The Y-axis is indicated as sensor resistance ratio (Rs/Ro) which is defined as follows:

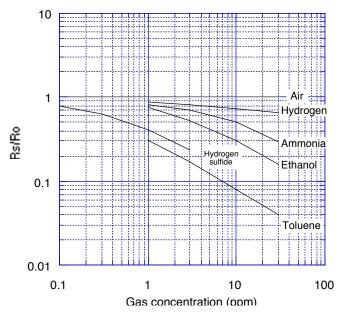
Rs = Sensor resistance in displayed gases at various concentrations

Ro = Sensor resistance in fresh air

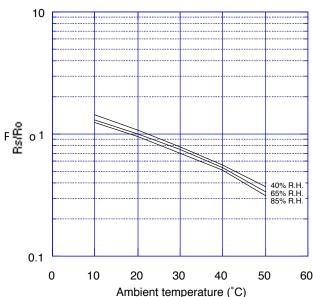
The figure below represents typical temperature and humidity dependency characteristics. Again, the Y-axis is indicated as sensor resistance ratio (Rs/Ro), defined as follows:

Rs = Sensor resistance in fresh air at various temperatures/humidities Ro = Sensor resistance in fresh air at 20°C and 65% R.H.

#### **Sensitivity Characteristics:**



## **Temperature/Humidity Dependency:**

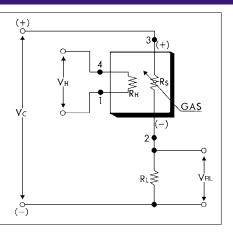


IMPORTANT NOTE: OPERATING CONDITIONS IN WHICH FIGARO SENSORS ARE USED WILL VARY WITH EACH CUSTOMER'S SPECIFIC APPLICATIONS. FIGARO STRONGLY RECOMMENDS CONSULTING OUR TECHNICAL STAFF BEFORE DEPLOYING FIGARO SENSORS IN YOUR APPLICATION AND, IN PARTICULAR, WHEN CUSTOMER'S TARGET GASES ARE NOT LISTED HEREIN, FIGARO CANNOT ASSUME ANY RESPONSIBILITY FOR ANY USE OF ITS SENSORS IN A PRODUCT OR APPLICATION FOR WHICH SENSOR HAS NOT BEEN SPECIFICALLY TESTED BY FIGARO.

#### **Basic Measuring Circuit:**

The sensor requires two voltage inputs: heater voltage (V<sub>H</sub>) and circuit voltage (V<sub>C</sub>). The heater voltage (V<sub>H</sub>) is applied to the integrated heater in order to maintain the sensing element at a specific temperature which is optimal for sensing. Circuit voltage (V<sub>C</sub>) is applied to allow measurement of voltage (Vout) across a load resistor (R<sub>L</sub>) which is connected in series with the sensor. DC voltage is required for the circuit

voltage since the sensor has a polarity. A common power supply circuit can be used for both  $V_{\rm C}$  and  $V_{\rm H}$  to fulfill the sensor's electrical requirements. The value of the load resistor (R<sub>L</sub>) should be chosen to optimize the alarm threshold value, keeping power consumption (Ps) of the semiconductor below a limit of 15mW. Power consumption (Ps) will be highest when the value of Rs is equal to R<sub>L</sub> on exposure to gas.



## **Specifications:**

| <u>specifications.</u>                                             |                                  |            |                                        |                                |
|--------------------------------------------------------------------|----------------------------------|------------|----------------------------------------|--------------------------------|
| Model number                                                       |                                  |            | TGS 2602-B00                           |                                |
| Sensing element type                                               |                                  |            | D1                                     |                                |
| Standard package                                                   |                                  |            | TO-5 metal can                         |                                |
| Target gases                                                       |                                  |            | Air contaminants                       |                                |
| Typical detection range                                            |                                  |            | 1 ~ 30 ppm of EtOH                     |                                |
| Standard circuit conditions                                        | Heater voltage                   | Vн         | 5.0±0.2V DC/AC                         |                                |
|                                                                    | Circuit voltage                  | <b>V</b> c | 5.0±0.2V DC                            | Ps≤15mW                        |
|                                                                    | Load resistance                  | RL         | Variable                               | 0.45kΩ min.                    |
| Electrical<br>characteristics<br>under standard test<br>conditions | Heater resistance                | Rн         | approx. 59Ω at room temp.              |                                |
|                                                                    | Heater current                   | Ін         | 56±5mA                                 |                                |
|                                                                    | Heater power consumption         | Рн         | 280mW (typical)                        |                                |
|                                                                    | Sensor resistance                | Rs         | 10k~100kΩ in air                       |                                |
|                                                                    | Sensitivity (change ratio of Rs) |            | 0.15~0.5                               | Rs (10ppm of EtOH)<br>Rs (air) |
| Standard test<br>conditions                                        | Test gas conditions              |            | normal air<br>at 20±2°C, 65±5%RH       |                                |
|                                                                    | Circuit conditions               |            | Vc = 5.0±0.01V DC<br>VH = 5.0±0.05V DC |                                |
|                                                                    | Conditioning period before test  |            | 7 days                                 |                                |

The value of power consumption (Ps) can be calculated by utilizing the following formula:

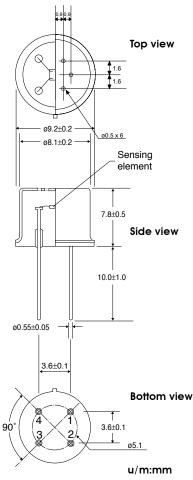
$$Ps = \frac{(Vc - Vout)^2}{Rs}$$

Sensor resistance (Rs) is calculated with a measured value of Vout by using the following formula:

$$Rs = \frac{Vc \times RL}{Vout} - RL$$

For information on warranty, please refer to Standard Terms and Conditions of Sale of Figaro USA Inc. All sensor characteristics shown in this brochure represent typical characteristics. Actual characteristics vary from sensor to sensor. The only characteristics warranted are those in the Specification table above.

# **Structure and Dimensions:**



#### Pin connection:

- 1: Heater
- 2: Sensor electrode (-)
- 3: Sensor electrode (+)
- 4: Heater

#### FIGARO USA, INC.

121 S. Wilke Rd. Suite 300 Arlington Heights, IL 60005 Phone: (847)-832-1701 Fax: (847)-832-1705

e-mail: figarousa@figarosensor.com

REV: 01/05