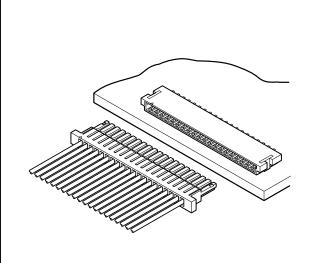






1.0 mm pitch/Disconnectable Crimp style connectors



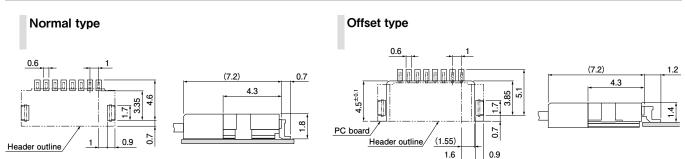
- Specifications ·
- Current rating: 1.0 A AC/DC (AWG #28)
- Voltage rating: 50 V AC/DC
- Temperature range: -25°C to +85°C (including temperature rise in applying electrical current)
- Contact resistance: Initial value/ 20 m Ω max.
 - After environmental tests/ 40 m Ω max.
- Insulation resistance: 100 $M\Omega$ min.
- Withstanding voltage: 500 VAC/minute
- Applicable wire: AWG #32 to #28
- * In using the products, refer to "Handling Precautions for Terminals and Connectors" described on our website (Technical documents of Product information page).
- * RoHS2 compliance
- * Dimensional unit: mm
- * Contact JST for details.

Standards -

Recognized E60389

- Thin design
- Low insertion force
- Deformation preventive design

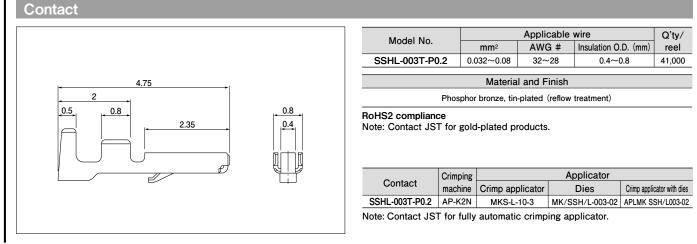
PC board layout and Assembly layout



Note: 1. The above figure is the figure viewed from the connector mounting side.

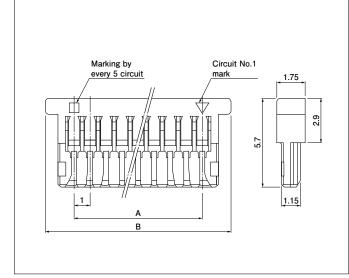
2. Tolerances are non-cumulative: ± 0.05 mm for all centers.

3. The dimensions above should serve as a guideline. Contact JST for details.



SHL CONNECTOR

Housing



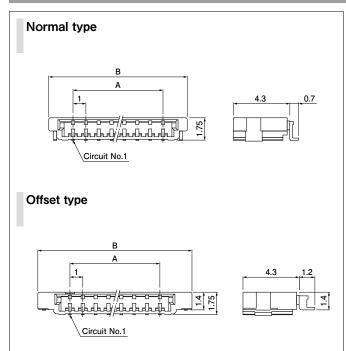
No. of	Model No.	Dimensions (mm)		Q'ty/box	
circuits	With protrusions	Α	В	Q ty/box	
2	SHLP-02V-S-B	1.0	4.6	6,000	
5	SHLP-05V-S-B	4.0	7.6	3,000	
6	SHLP-06V-S-B	5.0	8.6	3,000	
7	SHLP-07V-S-B	6.0	9.6	3,000	
8	SHLP-08V-S-B	7.0	10.6	3,000	
10	SHLP-10V-S-B	9.0	12.6	2,000	
11	SHLP-11V-S-B	10.0	13.6	2,000	
12	SHLP-12V-S-B	11.0	14.6	2,000	
14	SHLP-14V-S-B	13.0	16.6	2,000	
16	SHLP-16V-S-B	15.0	18.6	1,000	
20	SHLP-20V-S-B	19.0	22.6	1,000	
22	SHLP-22V-S-B	21.0	24.6	1,000	
26	SHLP-26V-S-B	25.0	28.6	1,000	
30	SHLP-30V-S-B	29.0	32.6	1,000	

Material and Finish

PBT, UL94V-0, natural (white)

RoHS2 compliance

Shrouded header



No. of - circuits	Model No.		Insulation O.D. (mm)				0.4		
	Normal type	Offset type	Normal type Offset type			t type	Q'ty/		
			A	В	Α	В			
2	SM02B-SHLS-TF	-	1.0	4.8	-	-	4,500		
5	SM05B-SHLS-TF	-	4.0	7.8	-	-	4,500		
6	SM06B-SHLS-TF	-	5.0	8.8	-	-	4,500		
7	SM07B-SHLS-TF	-	6.0	9.8	-	-	4,500		
8	SM08B-SHLS-TF	SM08B-SHLS-1-TF	7.0	10.8	7.0	12.0	4,500		
10	SM10B-SHLS-TF	-	9.0	12.8	-	-	4,500		
11	SM11B-SHLS-TF	-	10.0	13.8	-	-	4,500		
12	SM12B-SHLS-TF	-	11.0	14.8	-	-	4,500		
14	SM14B-SHLS-TF	SM14B-SHLS-1-TF	13.0	16.8	13.0	18.0	4,500		
16	SM16B-SHLS-TF	-	15.0	18.8	-	-	4,500		
20	SM20B-SHLS-TF	SM20B-SHLS-1-TF	19.0	22.8	19.0	24.0	4,500		
22	SM22B-SHLS-TF	_	21.0	24.8	-	_	4,500		
26	SM26B-SHLS-TF	-	25.0	28.8	-	_	4,500		
30	SM30B-SHLS-TF	-	29.0	32.8	-	—	4,500		
	Material and Finish								

Contact: Phosphor bronze, copper-undercoated, tin-plated (reflow treatment) Housing: PA, UL94V-0, natural (ivory) Solder tab: Brass, copper-undercoated, tin-plated (reflow treatment)

RoHS2 compliance This product displays (LF)(SN) on a label. Note: Contact JST for the headers with gold-plated pins.