
R&S®HMC804x

Power Supply 100 W and 1, 2 or 3 Channels





At a glance

One, two or three channels - R&S®HMC804x power supplies with their specifications and wide range of functions are ideal for use in development labs and industrial environments. Thanks to their high energy efficiency, the linear power supplies remain cool and quiet, even at maximum load. Practical interfaces and connectors allow users to work quickly and conveniently with the R&S®HMC804x, even in 19" racks.

The R&S®HMC804x family consists of three models with a maximum total power of up to 100W and a continuous voltage range from 0V to 32V. The one-channel R&S®HMC8041 delivers a maximum of 10 A, the two-channel R&S®HMC8042 a maximum of 5 A and the three-channel R&S®HMC8043 a maximum of 3 A per channel. The two-channel and three-channel models enable users to connect multiple outputs in parallel or in series to increase the voltage or current. The outputs are galvanically isolated, floating, and protected against overloading and short circuits. Voltage, current and power values are output on a brilliant QVGA display.

The R&S®HMC804x offers a wide range of logging functions, an integrated energy meter and electronic fuses that can be individually combined for each channel, making it ideal for hardware developers, labs and industrial environments. Linear switching power supplies ensure high efficiency, for minimum heat dissipation even at full load. Developers and industrial users benefit from useful functions such as sequenced start of channels, EasyArb and EasyRamp functions that are directly programmable on the device, an analog input for external control of voltage values, an external trigger input for controlling channels and arb steps, and adjustable overvoltage/overpower protection for each channel.



All connectors, including SENSE, are available on the rear panel. A cage clamp facilitates rack installation and deinstallation. The LXI-compliant power supply can be controlled via LAN, USB or an optional GPIB interface. The CDC (virtual COM port) and TMC classes are supported for communications via USB. The remote control commands are based on the SCPI standard.

The R&S®HMC804x power supplies from the Rohde & Schwarz value instruments product range offer top quality and intelligent, practical functions at an extremely attractive price.

Key facts

Clear display of all measured parameters

- Brilliant QVGA color display (320 x 240 pixel)
- Realtime voltage, current and power values
- High setting and readback resolution: 1 mV and 0.1 mA/1.0 mA (depending on current and model)
- I Low residual ripple due to linear postregulation
- I High energy efficiency, low heat dissipation and quiet fan

Galvanically isolated, floating and short-circuit-proof outputs

- Front panel: 4mm (0.16in) safety sockets (R&S®HMC8041 including SENSE)
- I Rear panel: WAGO cage clamp for all channels including SENSE
- I Convenient parallel and serial operation via
- V/I tracking

Protective functions adjustable for each channel

- Overvoltage protection (OVP) for all outputs
- Overpower protection (OPP) for all outputs
- FuseLink (freely combinable electronic fuses)
- FuseDelay (fuse activation delay)

Ideal power supply for hardware developers and labs

- EasyArb function for user-definable V/I curves
- EasyRamp for simulating a start-up curve (directly programmable on device)
- Sequencing (sequenced start of channels)
- Energy meter (measurement of energy output)
- Analog input for external control via voltage (0 V to 10 V) and current (4 mA to 20 mA)
- Trigger input for starting/controlling EasyArb
- Data logging to USB flash drive in CSV format

Remote control

- USB interface (CDC/virtual COM port, TMC)
- LAN interface, LXI-compliant
- Optional GPIB interface
- I Remote control via SCPI-based commands

Application	How the HAMEG R&S®HMC804x meets your needs
Engineering lab	 I FuseLink (freely combinable electronic fuses) I EasyArb function for user-definable V/I curves I EasyRamp for simulating a start-up curve (directly programmable on device) I Built-in energy meter I Data logging to USB flash drive in CSV format
Automatic test equipment (ATE)	 I Analog input for external control via voltage (0 V to 10 V) and current (4 mA to 20 mA) I Trigger input for starting/controlling EasyArb I Sequencing (sequenced start of channels)
Production environment	 Rear connectors for all channels, including SENSE WAGO cage clamp on the rear panel for easy installation and deinstallation Remote control via SCPI-based commands LAN interface, integrated web server, LXI-compliant Optional GPIB interface (R&S°HMC804xG models)

Ideal for industrial environments





Power supply units in industrial production environments are often found in 19" racks. The HMC804x series instruments are very suitable for this use as all models can be integrated into 19" racks with the rack mounting kits HZC95. Two HMC8043 models built side by side result in 6 channels on 2 rack units. Please ensure sufficient space is available in the rack for adequate cooling (required minimum space above a HMC804x: 1 rack unit).

Additionally, all front panel connectors plus SENSE lines are located at the back panel of the instrument. In order to facilitate the regular fitting-out for calibration the rear panel connector was designed with a WAGO cage clamp. The complementary part is available as option HZC40.

Base unit	Channels	Power	GPIB- Interface
R&S®HMC8043G	3	99 W (33 W/Channel, 3 A (max.))	V
R&S®HMC8043	3	99 W (33 W/Channel, 3 A (max.))	x
R&S®HMC8042G	2	100W (50W/Channel, 5A (max.))	✓
R&S®HMC8042	2	100W (50W/Channel, 5A (max.))	x
R&S®HMC8041G	1	100W (10A (max.))	✓
R&S®HMC8041	1	100W (10A (max.))	x

R&S®HMC8043, R&S®HMC8042, R&S®HMC8041 **Power Supply**

	The specifications are based on a 30 min warm-up period.		
Electrical Specifications			
	Total power output	100W	
	Maximum power per Channel R&S°HMC8043 R&S°HMC8042 R&S°HMC8041	33W 50W 100W	
	Voltage Output	0-32V	
	Current Output R&S°HMC8043 R&S°HMC8042 R&S°HMC8041	3A max (power limit) 5A max 10A max	
	Number of outputs R&S°HMC8043 R&S°HMC8042 R&S°HMC8041	3 2 1	
	Line & load regulation (Sense con	nected)	
	Constant voltage R&S°HMC8043 R&S°HMC8042 R&S°HMC8041	<0.02% + 3mV <0.03% + 5mV <0.03% + 5mV	
	Constant Current R&S°HMC8043 R&S°HMC8042 R&S°HMC8041	<0.03% 200μA <0.03% 200μA <0.03% 200μA	
	Voltage ripple 20Hz to 20MHz (Front connector)	$450\mu V_{rms} / 4mV_{pp}$	
	Current ripple 20Hz to 20Mhz	typ. $<1mA_{rms}$	
	Response time (10%90% load change)	1ms (±20mV)	
	Remote Sense max. voltage	1V	
	Programming accuracy (23° C ±5° C)		
	voltage: all models	<0.05% +2mV	
	current: R&S®HMC8043 R&S®HMC8042/41	0.05% +2mA 0.1% +5mA	
	Readback accuracy (23° C ± 5° C)		
	voltage: all models	<0.05%+2mV	
	current: R&S°HMC8043 R&S°HMC8042 R&S°HMC8041	0.05% +2mA 0.05% +7mA 0.05% +4mA	

Resolution			
voltage	1mV		
current	0.1mA (I<1A) 1mA (I>=1A)		
Voltage to earth	250V _{DC}		
Reverse Voltage	33V max.		
Inverse Voltage	0.4V max.		
Max. current allowed in case of inverse voltage	3A		
Supplemental characteristics			
Front connectors	4 mm saftey sockets		
Rear connectors	Wago male connector (713-1428/037-000 8x2-pole, pin spacing 3.5 mm / 0.138 in		
Temperature coefficient for 12 months (per K) ±(% of output + offset)	voltage: >0,02% +3mV current: >0,02%+3mA		
Output voltage overshoot during turn-off of AC power and channel output on	100mV		
Over temperature protection	Yes		
Voltage programming speed	(within 1 % of total excursion)		
Positive voltage change			
no load	10ms + µC-time		
with resistive load	10ms + μC-time		
Negative voltage change			
no load	500ms + μC-time		
with resistive load	10ms + μC-time		
Command processing time	<30ms		
Over Voltage Protection	Yes		
Over Power Protection	Yes		
Energiemeter	Yes		
EasyRamp	Yes		
EasyRamp time	10ms 10s		
Electronic Fuse			
Fuse trip time	<100us		
Fuse linking	<100us + trip time of linked channel		
Fuse delay	10ms 10s		

Analog Interface				
Shunt resistance 420mA	250 Ohm			
Input resistance 010V	>10 kOhm			
Update rate V/I interface	10 changes/sec			
Response time V/I interface	<150ms			
Trigger level	TTL			
Trigger response time	<1ms			
Resolution	14 bit			
Arbitrary (EasyARB)				
Parameter	Voltage, current, time and interpolation mode			
Number of Points	512			
Dwell time	10ms 10min			
Repetition rate	continous or burst mode with 1255 repetitions			
Trigger	manually, interface or trigger input			
Logging				
Sampling speed	1000,100,10,13600 Sa/s			
Resolution R&S®HMC8043	1mV / 0.1mA (<100Sa/s); 10mV / 1mA (1000Sa/s)			
Resolution R&S®HMC8042/41	1mV / 1mA (<100Sa/s); 10mV / 10mA (1000Sa/s)			
Memory	Internal memory and External memory (USB-Stick)			
Maximum number of Points	limited by memory			
Sequencing	·			
Synchronicity	<100us			
Delay per channel	1ms 60s			
Remote interfaces	USB-TMC, USB-CDC (Virtual COM), LAN (LXI), GPIB (optional)			

Miscellaneous		
Input power option	100-240 VAC +/-10% 50/60 Hz	
Maximum input power	200W	
Fuse	T3, 15L 250V	
Operating temperature	+0°C+40°C	
Storage temperature	-20°C+70°C	
Humidity	580%	
Display	3,5" / QVGA	
Dimensions (H x W x D)	222 x 88 x 280 mm	
Rack mount capability 1/2 19"	Yes	
Weight	2,6kg	

Recommended Accessories

HZC95

19" rackmount kit for HMC series, 2 HE



HZC40

Female connector with ejectors, 8x2-pole



Accessories included:

Line cord, printed operating manual, software-CD

Printed operating manual



Software-CD



HZ72


IEEE-488 (GPIB) bus interface cable



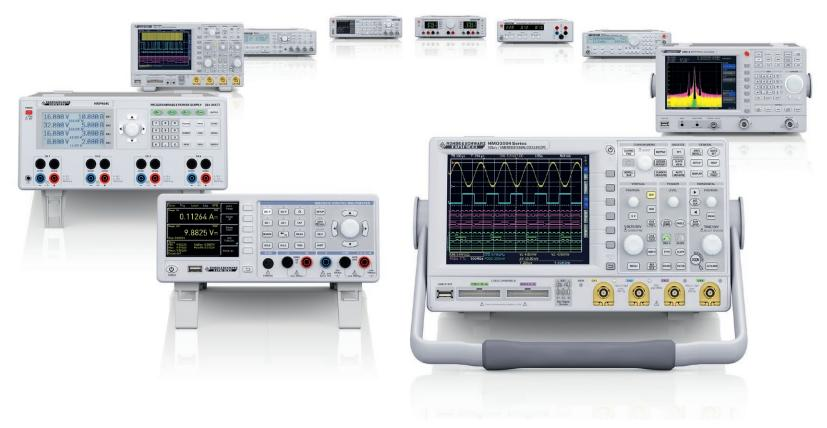
HZ10

5x silicon test lead

HZ10S: black, HZ10R: red, HZ10B: blue







www.hameg.com

HAMEG Instruments GmbH
Industriestr. 6 | 63533 Mainhausen | Germany | Phone +49 (0) 6182 8000

R&S° is a registered trademark of Rohde & Schwarz GmbH & Co. KG
HAMEG Instruments° is a registered trademark of HAMEG Instruments GmbH
Trade names are trademarks of the owners
PD 3607.0169.32 | Version 01.00 | 05/2014 | © HAMEG Instruments GmbH
Data without tolerance limits is not binding | Subject to change

