

## **Industrial Power Supplies**

TIS Series, 50-600 Watt

#### **Features**

- Switch mode power supplies for **DIN-rail mount**
- 6 power ranges with 2, 3, 6, 12, 20 and 24 A output current (24 VDC models)
- Selectable 115/230 VAC input
- Very low ripple and noise
- EMI complies with EN 61000-6-3 and EN 61000-6-4
- Operating temp. range –25°C to +70°C
- For system operation available with **built-in functions:**

**RED:** Redundancy module for N+1 Systems with true current sharing

Signal module with AC-powerfail, power good signal and external On/Off control

UDS: DC-UPS module for uninterruptable battery backed-up power systems

- Worldwide safety approvals incl. class I, div. 2 location
- Easy snap-on mount on DIN-rails or chassis mount
- 3-year product warranty













The switching power supplies of the TIS series have been particularly designed for applications in industrial process control systems and with machine tools. Excellent specifications and high immunity against electrical disturbances guarantee reliable power for sensitive loads in rugged industrial environments. With the help of optional function modules specific requirements for system applications can be easily realized with a standard model. With the UDS module the power supplies can be extended to a perfect DC-UPS with automatic battery-backup. This function is very often required in applications where a time delayed shutdown of a system is necessary. To monitor and control the power supply a signal module can be installed. For parallel operation with active power sharing a redundancy option is available. This flexibility makes the TIS series power supplies a cost effective solution for many industrial applications.

Models				
Order Code	Input Voltage	Output Power	Output Voltage	Output Current
(includes terminal plugs)	nom.	max.	nom.	max.
TIS 50-112	115-240 VAC	50.14	12 VDC	3.5 A
TIS 50-124	universal input	50 W	24 VDC	2.0 A
TIS 75-112	11.5 /000 \ // 0		12 VDC	6.0 A
TIS 75-124	115/230 VAC	75 W	24 VDC	3.0 A
TIS 75-148	selectable		48 VDC	1.5 A
TIS 150-124	115/230 VAC	2	24 VDC	6.0 A
TIS 150-148	selectable	150 W	48 VDC	3.0 A
TIS 300-124	11.5 /000 \ // 0		24 VDC	12.0 A
TIS 300-148	115/230 VAC	300 W	48 VDC	6.0 A
TIS 300-172	selectable		72 VDC	4.2 A
TIS 500-124-115	115 VAC	500 W	24 VDC	20.0 A
TIS 500-124-230	230 VAC	500 W	24 VDC	20.0 A
TIS 600-124	115/000 \ \ \ \ \ \ \ \ \ \ \ \ \ \ \ \ \ \		24 VDC	24.0 A
TIS 600-148	115/230 VAC	600 W	48 VDC	12.0 A
TIS 600-172	selectable		72 VDC	8.5 A



# Industrial Power Supplies TIS Series 50-600 Watt

Input Specifications				
Input voltage range				
Input frequency			47 – 63 Hz	
Input current at full load (typ.)		TIS 50: TIS 75: TIS 150: TIS 300: TIS 500: TIS 600:	4.9 A 6.0 A	at 230 VAC 0.50 A 0.75 A 1.6 A 2.9 A 4.3 A 5.0 A
Recommended circuit breaker, characteristic C or fuse, slow blow typ		TIS 50: TIS 75: TIS 150: TIS 300: TIS 500: TIS 600:	15.0 A 15.0 A	
Output Specifications				
Output voltage adj. range		12 VDC models: 24 VDC models: 48 VDC models: 72 VDC models:	24 – 28 VDC 48 – 52 VDC	
	t variation d variation (10–90%)	TIS 50, TIS 75, TIS 150: TIS 300, TIS 500, TIS 600:	0.2 % 1.0 % 0.3 % (2.0 % in par	allel operation)
Ripple and noise (20MHz bandwid	lth)		<50 mV pk-p	k
Electronic short circuit protection			current limitation at 110 % typ. (constant current, automatic restart)	
Over voltage protection, trigger poi	int at		140 % typ. V	out nom.
Hold-up time		TIS 50 TIS 300: TIS 500: TIS 600:	min. 20 ms	230 VAC min. 30 ms min. 40 ms min. 25 ms



# Industrial Power Supplies TIS Series 50-600 Watt

Temperature ranges	– Operating (ambient temp.)		-25°C to +70°C		
	- Derating above 50°C (122°F)		2 %/K		
	- Storage (non operating)		−25°C to +85°C		
<b>Humidity</b> (non condensing)			95 % rel. H max.		
Pollution degree			2		
Temperature coefficient			0.02 %/K		
Switching frequency			80 kHz typ. (pulse width modulation)		
Efficiency	TIS		85 % typ. 90 % typ. 90 % typ.		
Isolation			according to IEC/EN 60950, UL 60950, UL 508		
Reliability, calculated MTBF (MIL-HDBK-217F, at +25°C,		TIS 50/75: TIS 150/300: TIS 500/600:	420′000 h / 360′000 h		
Safety standards			IEC/EN 60950-1 (SELV, except 72 VDC models) UL/cUL 60950-1, UL 508, UL/cUL 1604		
Safety approvals	– CB report – UL approvals		for IEC 60950  UL/cUL 60950, File e181381  UL/cUL 508, File e210002  UL/cUL 1604, File e213613 not for TIS 50 & 500  (Class I, Div. 2, Groups A, B, C and D hazardous locations		
	<ul><li>CSA certificate</li><li>Certification documents</li></ul>		www.ul.com -> certifications UL 60950-1, CSA 60950-1 www.tracopower.com/overview/tis		
Electromagnetic compatibil	lity (EMC), Emissions  — Conducted RI suppression on input  — Radiated RI suppression		EN 61000-6-3 / EN 61000-6-4 EN 55011 class B, EN 55022 class B, FCC part 15, level B EN 55011 class A, EN 55022 class A, FCC part 15, level A		
Electromagnetic compatibil	ity (EMC), Immunity  — Electrostatic discharge (ESD)  — Radiated RF field immunity  — Electrical fast transient / burst immunit  — Surge immunity  — Immunity to conducted RF disturbance  — Power frequency field immunity	,	EN 61000-6-2 IEC/EN 61000-4-2		
Safety class			degree of electrical protection 1 (IEC 536)		
Case protection			IP 20 (IEC 529)		
Environment	– Vibration – Shock		IEC 60068-2-6; 1 gn, 200 sweeps, each axis IEC 60068-2-27; 15 gn, 11 ms, each axis		
Enclosure material			aluminium (chassis) / zinc plated steel (cover)		
Mounting (snap-on with sel	f locking spring)		for 35 mm DIN-rails as per EN 50022		
Connection			detachable screw terminal block (plugs included) (TIS 600: fixed screw terminal block)		

Instruction manual can be downloaded under:

www.tracopower.com/overview/tis

All specifications valid at nominal input voltage, full load and +25 °C after warm-up time unless otherwise stated.



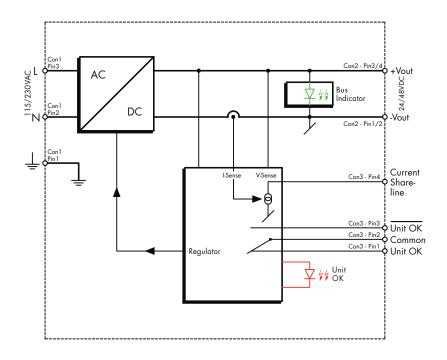
## Power Supplies with Redundancy Function

With this option a parallel operation of up to 5 units is possible. Decoupling diodes and current share lines allow to build true N+1 redundant systems with active current sharing for all units. This function also includes an alarm relay to signal a single unit failure.

This option is available for TIS 150 W, TIS 300 W and TIS 600 W models.

Please note: This option cannot be combined with other options.

Models				
Order Code	Input Voltage	Output Power	Output Voltage	Output Current
(includes terminal plugs)		max.	nom.	max.
TIS 150-124 RED	115/230 VAC	150 \	24 VDC	6.0 A
TIS 150-148 RED	selectable	150 W	48 VDC	3.0 A
TIS 300-124 RED			24 VDC	12 A
TIS 300-148 RED	selectable	300 W	48 VDC	6.0 A
TIS 600-124 RED	115/230 VAC	(00)	24 VDC	24 A
TIS 600-148 RED	selectable	600 W	48 VDC	12 A



## **Specifications**

Rating per relay contact

60 VDC /0.36 A max.

Instruction manual for RED option can be downloaded under: www.tracopower.com/overview/tis

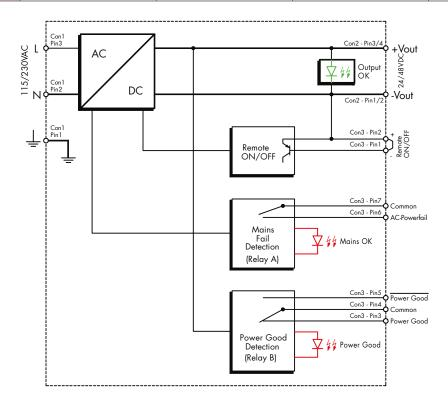


## Power Supplies with Powerfail Functions

These models provide 3 functions required in many process control system applications:

- ◆ AC-Powerfail signal (relay contact)
- ◆ Power Good signal (relay contact)
- Remote On/Off

Models				
Order Code	Input Voltage	Output Power	Output Voltage	Output Current
(includes terminal plugs)		max.	nom.	max.
TIS 150-124 SIG	115/230 VAC	150 W	24 VDC	6.0 A
TIS 150-148 SIG	selectable	130 **	48 VDC	3.0 A
TIS 300-124 SIG	115/230 VAC	300 W	24 VDC	12 A
TIS 300-148 SIG	selectable	300 **	48 VDC	6.0 A
TIS 600-124 SIG	115/230 VAC 600 W		24 VDC	24 A
TIS 600-148 SIG	selectable	000 W	48 VDC	12 A



Specifications	
Power Good signal trigger point	models with 24 Vout: >22.8 VDC ±0.5 V relay B closed (pin 4 - pin 3) models with 48 Vout: >45.6 VDC ±1.0 V relay B closed (pin 4 - pin 3)
AC-Powerfail signal	<b>Vin &lt;93 resp. &lt;187 VAC relay A closed</b> (pin 7 – pin 6)
Raiting per relay contact	60 VDC /0.36 A max.
Remote On/Off         - ○n           - ○ff	short circuit con 3 pin 1 and pin 2 open circuit con 3 pin 1 and pin 2

Instruction manual for SIG option can be downloaded under: www.tracopower.com/overview/tis



#### **DC-UPS-System**



In addition to the standard power supply function, these models include a professional battery management system to charge and monitor an external battery. In the event of a power failure the battery is switched automatically and without any interruption to the DC output. Once mains power is available again, the battery is switched off. The backup time is limited only by battery capacity and load. Charge current and voltage can be adjusted to values as required by battery type. Power fail and low battery alarm signals

are available via two independent relay contacts. During normal operation the battery status is monitored by periodically loading the battery for a short time. If a cell resistance is high, there is a relay alarm is available. The battery is fully protected under any operational conditions. The power supply is short circuit protected even in battery backup operation but, for safety reasons, the battery should be fitted with a fast blow fuse. Battery mode can be activated by interconnecting pin 7 and 8.

Models				
Order Code 1)	Input Voltage	Output Power	Output Voltage	Output Current 2)
		max.	nom.	max.
TIS 300-124 UDS	115/230 VAC	300 W	24 VDC	12 A
	selectable			
TIS 600-124 UDS	115/230 VAC	600 W	24 VDC	24 A
	selectable			

<sup>1)</sup> Includes terminal plugs, does not include batteries

#### **External Batteries**

For external batteries we recommend:

Two Panasonic LC-R123R4PG in series for 3.4 Ah: www.tracopower.com/products/tsp-panas\_034.pdf Two Panasonic LC-R127R2PG1 in series for 7.2 Ah: www.tracopower.com/products/tsp-panas\_072.pdf

#### **Mounting Devices for Batteries**

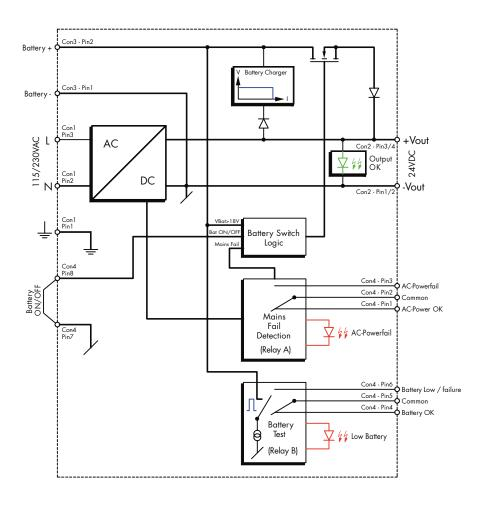
Order Code:

**TIS 24-32AF** Frame & wiring for two Panasonic LC-R123R4PG batteries **TIS 24-70AF** Frame & wiring for two Panasonic LC-R127R2PG1 batteries

Mounting devices including Batteries on request.

<sup>2)</sup> reduce max. output current by battery charging current

## **DC-UPS-System**

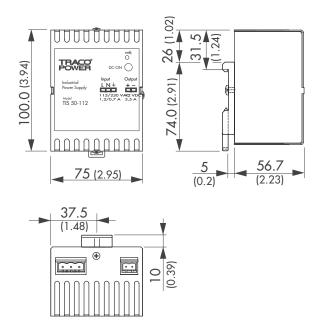


Cl (f		TIS 300-124 UDS:	1.0 A
Charging current (factor	y set)		
		TIS 600-124 UDS:	2.4 A
Adjustment range of cha	arging current	TIS 300-124 UDS:	0.15 – 1.5 A
		TIS 600-124 UDS:	0.25 – 2.5 A
Holding current for char	ged battery at voltage 27.3 VDC		<50 mA
Overload or short circui	t during battery operation		system switches off
AC-Powerfail signal			Vin <93 or <187 VAC relay A closed
Ü			(pin 2 – pin 3)
Low battery signal	– Battery voltage below 22 V		relay B closed (pin 5 – pin 6)
, 0	<ul> <li>Raiting per relay contact</li> </ul>		60 VDC /0.36 A max.

## Supporting documents: www.tracopower.com/overview/tis

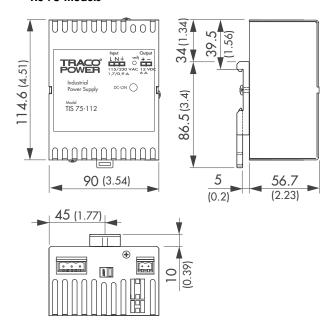
#### **Case Dimensions**

#### TIS 50 models



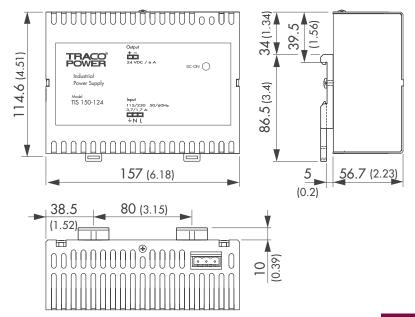
Weight: 0.41 kg (0.9 lb)

#### TIS 75 models



Weight: 0.48 kg (1.06 lb)

#### TIS 150 models

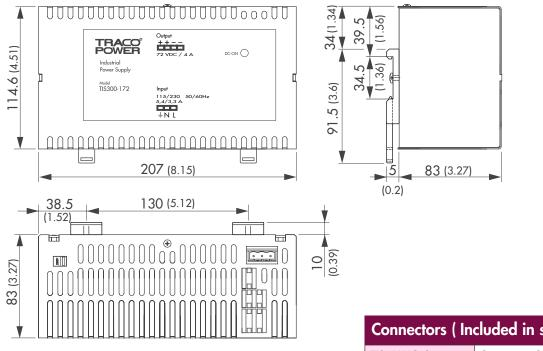


Weight: 0.80 kg (1.76 lb)

Connectors (Included in shipment)						
	TIS PLUG-1	Connector Set for TIS 50/75/150				
	TIS PLUG-1-RED	Connector Set for TIS 150-1xx RED				

#### **Case Dimensions**

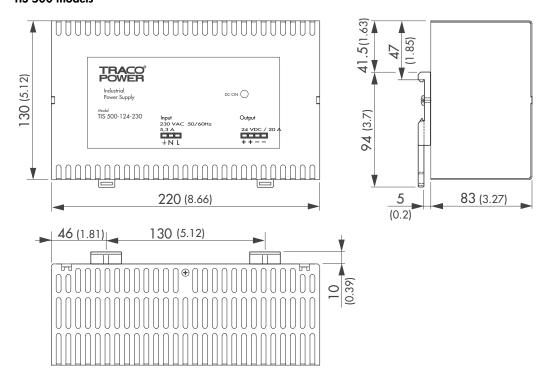
#### TIS 300 models



Weight: 1.4 kg (3.09 lb)

Connectors (Included in shipment)				
TIS PLUG-3	Connector Set for TIS 300			
TIS PLUG-3-RED	Connector Set for TIS 300-1xx RED			
TIS PLUG-3-UDS	Connector Set for TIS 300-1xx UDS			
TIS PLUG-5	Connector Set for TIS 500			

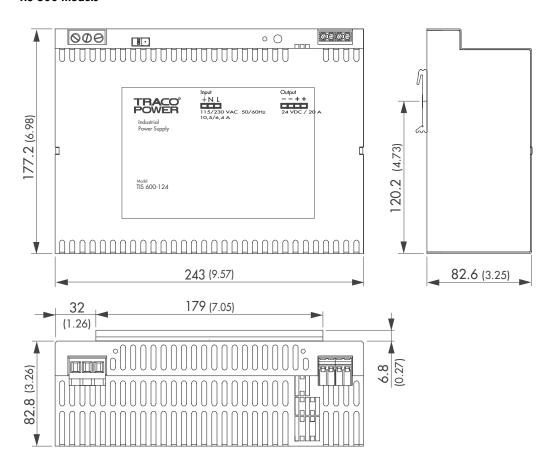
#### TIS 500 models



**Weight:** 1.9 kg (4.19 lb)

## **Outline Dimensions mm (inches)**

#### TIS 600 models

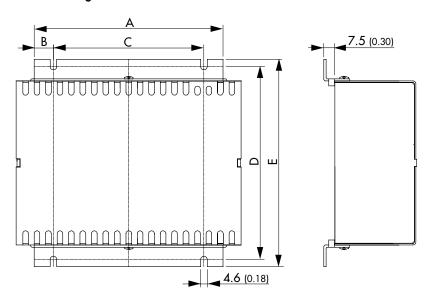


Weight: 2.0 kg (4.41 lb)

Connectors (Included in shipment)				
TIS PLUG-6-RED	Connector Set for TIS 600-1xx RED			
TIS PLUG-6-UDS	Connector Set for TIS 600-1xx UDS			

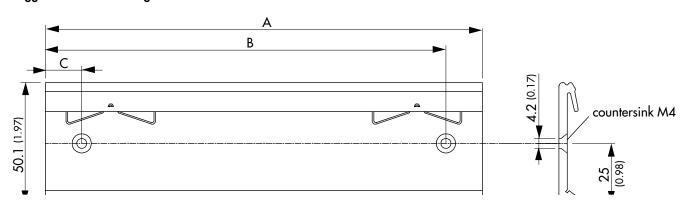
## **Optional Mounting Systems**

#### Wall mounting kit



Models	Order code	Α	В	С	D	E
TIS 75	MK-75	37 (1.46)	14.5 (0.57)	_	134.5 (5.30)	150.5 (5.93)
TIS 150	MK-150	132 (5.20)	13.5 (0.53)	105 (4.13)	134.5 (5.30)	150.5 (5.93)
TIS 300	MK-300	132 (5.20)	13.5 (0.53)	105 (4.13)	134.5 (5.30)	150.5 (5.93)
TIS 500	MK-500	132 (5.20)	13.5 (0.53)	105 (4.13)	134.5 (5.30)	150.5 (5.93)
TIS 600	MK-600	190 (7.48)	37.5 (1.48)	115 (4.53)	197.0 (7.76)	207.0 (8.15)

#### Rugged DIN-Rail mounting kit

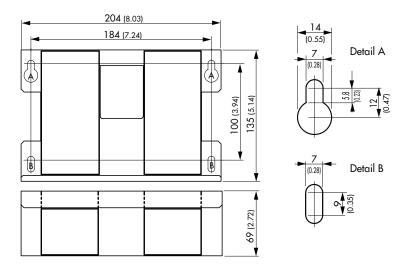


Models	Order code	Α	В	С
TIS 150	RMK-150	150 (5.91)	115 (4.53)	35 (1.38)
TIS 300	RMK-300	200 (7.87)	165 (6.50)	35 (1.38)
TIS 500	RMK-300	200 (7.87)	165 (6.50)	35 (1.38)
TIS 600	standard	180 (7.09)	165 (6.50)	15 (0.59)



## **Outline Dimensions mm (inches)**

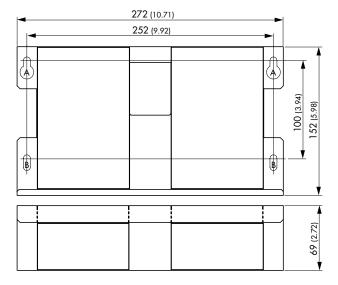
#### TIS 24-32AF (Frame & wiring, excluding batteries)



On request:

TIS 24-32AP: Package with 2 Panasonic LC-R123R4PG batteries included

#### TIS 24-70AF (Frame & wiring, excluding batteries)



On request:

TIS 24-70AP: Package with 2 Panasonic LC-R127R2PG1 batteries included

