75009631

DATA SHEET

Valid from: 24.04.2019

 $\mathsf{EPIC}^{\scriptscriptstyle{(\!g\!)}}\,\mathsf{KIT}\,\,\mathsf{H-\!A}\,\,\mathsf{16}\,\,\mathsf{SS}\,\mathsf{TS}\,\,\mathsf{M20}\,\,\mathsf{ZW}$



Description

- H-A inserts, easy to service, with screw termination up to 2.5 mm² wire cross section
- The small H-A is used whenever there is minimal space
- Easy cable connection with strait cable entry in the contacts.
- Optimally matched components
- · Reduced ordering effort
- No wrong orders





Components of the combination

Article number of the combination 75009631

Housing H-A 16 Ts M20 ZW (19565000) Insert H-A 16 SS (10530000)

General characteristics

Series H-A 16 Version Male

Connection type Screw termination

Pin-arrangement 16 + PE Contact diameter 2,5 mm

Termination cross section Screw termination: 0,5 – 2,5 mm²

Degree of protection (DIN EN 60529) IP 65 (latched)
Degree of protection (NEMA 250/UL 50E) 12, 4 (latched)

Cycles of mechanical operation 100

Temperature range -40°C to +125°C, short term up to +125

Materials and surfaces

Housing Zinc die-casting
Housing, surface Powder-coating, grey

Insert PB

Contact, base material Copper alloy Contact, surface Hard-silver

Electrical characteristics

Rated Voltage, IEC 400 V
Rated Voltage, UL 600 V
Rated Voltage, CSA 600 V
Rated Impulse Voltage 4 kV
Rated Current, IEC 16 A
Rated Current, UL 16 A
Rated Current, CSA 16 A

Contact Resistance 1,5 - 4 mOhm

Degree of Soiling

Creator: JOKR1/PDP	Document: DB75009631EN	Page 1 of 3
Released: IVSE1/PDP	Version: 02	

DATA SHEET

Valid from: 24.04.2019

75009631

$\mathsf{EPIC}^{\scriptscriptstyle{(\! R)}}\,\mathsf{KIT}\;\mathsf{H}\text{-A}\;\mathsf{16}\;\mathsf{SS}\;\mathsf{TS}\;\mathsf{M20}\;\mathsf{ZW}$



Approvals

VDE-Approval, VDE-REG.-Nr. UL File Number

B437 E75770



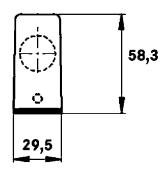
Standards

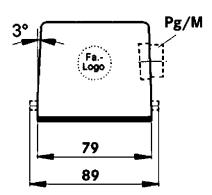
Safety Standard

IEC 61984; UL 1977; CSA-C22.2 182.3

Technical Drawings:

Housing




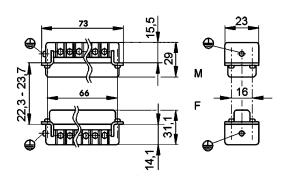


Insert

Pin assignment:

Dimensions:





Creator: JOKR1/PDP	Document: DB75009631EN	Page 2 of 3
Released: IVSE1/PDP	Version: 02	

75009631

DATA SHEET

Valid from: 24.04.2019

 $\mathsf{EPIC}^{\scriptscriptstyle{(\! g)}}\,\mathsf{KIT}\;\mathsf{H}\text{-A}\;\mathsf{16}\;\mathsf{SS}\;\mathsf{TS}\;\mathsf{M20}\;\mathsf{ZW}$





Industrial machinery and plant engineering



Mechanical resistance



Robust



Waterproof



Assembly time



Space requirement

Info

Compact, robust metal housings size H-A 16 Robust power supply connector Straight cable entry into the contacts

Application range

Machine and equipment manufacturing Control engineering Electronic laboratory

Remark

Photographs are not to scale and do not represent detailed images of the respective products.