nissha

FIS GAS SENSOR SB-95-12

for CARBON MONOXIDE and METHANE

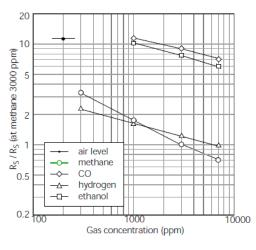
The SB-95-12 is a tin dioxide semiconductor gas sensor which has an excellent performance in detecting both CO and methane selectively with single sensor element. This unique feature was realized by using a mini-bead type sensing element with a periodic temperature change operation method.

Structure

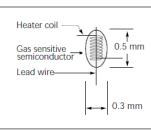
Gas sensitive semiconductor material is a mini bead type and a heater coil and electrode wire are embedded in the element. The sensing element is installed in the metal housing which uses double stainless steel mesh (100 mesh) in the path of gas flow. This sensor unit is placed in an external housing which contains active charcoal filter (Fig 1b).

Operating conditions

When the sensor is operated with high/low periodic operation (Fig 2), sensor signal changes according to the temperature dependency characteristics. By detecting the sensor signal at sufficient timings (at a high temperature for methane and at a low temperature for CO) selective detection of both methane and CO has been achieved. Fig 3a and 3b show the sensitivity characteristics of the SB-95-12, at high and low temperature signals respectively.







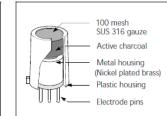


Fig 1a. Sensing element

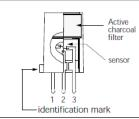


Fig 1b. Configuration

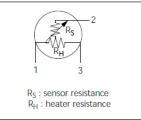


Fig 1c. Pin Layout



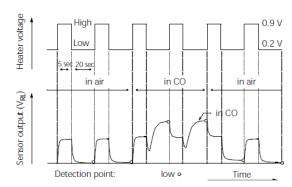


Fig 2 SB-95-12: Operating conditions and output signal

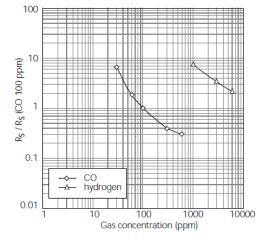


Fig 3b. SB-95-12: Sensitivity at LOW signal for CO

SPECIFICATIONS

nissha

Specifications: SB-95-12

A. Standard Operating conditions

Symbol	Parameter	Specification	Conditions etc.
VH(H)	Heater voltage (high)	0.9 V ± 5%	AC, DC or pulse
VH(L)	Heater voltage (low)	0.2 V ± 5%	AC, DC or pulse
VC	Circuit voltage	Less than 5V	DC: Pin2 (+) - Pin 1 (-)
RL	Load resistance	Variable (> 200 Ω)	PS < 10 mW
RH	Heater resistance	2.8 Ω ± 0.2 Ω	at room temperature
TH(H)	Heating time (high)	$5 \sec \pm 0.1 \sec$	
TH(L)	Heating time (low)	20 sec ± 0.1 sec	
IS(H)	Current consumption(high)	132 mA ± 15 mA	VH=0.9V
I S (L)	Current consumption(low)	59 mA ± 10 mA VH=0.2V	
Ps	Power dissipation of sensing element	Less than 10 mW	$P_{S} = \frac{(VC-VRL)^{2}}{R}$

B. Environmental conditions

Symbol	Parameter	Specification	Conditions etc.
Tao	Operating temperature	-10 °C to 50 °C	
Tas	Storage temp	-20 °C to 60 °C	
RH	Relative humidity	Less than 95% RH	
(O2)	Oxygen concentration	21% ± 1%	Absolute minimum
		(Standard condition)	level: more than 18%
		The sensitivity characteristics are influenced by	
		the variation in oxygen concentration. Please	
		consult us for details.	

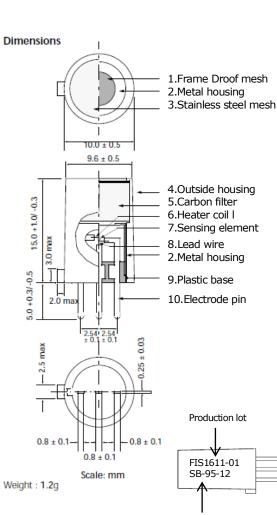
C. Sensitivity characteristics

Model	SB-95-12			
Symbol	Parameter	Specification	Conditions etc.	
Rs(L)	Sensor resistance at LOW period	4.5 k – 40 kΩ	at 100ppm of CO	
a(L) (30-100)	Sensitivity slope (30-100 ppm)	1.05 to 2.1	log(Rs(30ppm)/Rs(100ppm)) log(3ppm0/100ppm)	
a(L) (100-300)	Sensitivity slope at LOW period	0.5 to 1.0	log(Rs(300ppm) /Rs(100ppm)) log(300ppm/100ppm)	
Rs(H)	Sensor resistance at HIGH period	0.2 kΩ - 2.3 kΩ	at 3000 ppm of methane	
β(H)	Sensitivity slope at HIGH period	0.45 to 0.65	Rs (3000 ppm) /Rs (1000ppm	
Standard Test Conditions:		Humidity:65% ± (in clean air)	°C VC :5.0 V ± 5% 5% VH (high) :0.9 V ± 5% VH (low) : 0.2 V ± 5% RL (high): 750Ω ± 1% RL (high): 750Ω ± 1% RL (low) : 10 kΩ ± 1% <th (low)="" 1%<="" 10="" :="" <="" kω="" rl="" td="" ±=""></th>	
		Pre-heating time: more than 4 days		

D. Mechanical characteristics

Items	Conditions		Specifications
Vibration	Frequency: 5- 500 Hz Acceleration: 1.3 G Sweep Time: 40 min.		Should satisfy the specifications shown in the sensitivity
Drop	Height: Number of impacts:	60 cm 3 times	characteristics after test.

Please contact



Model No.

E. Parts and Materials

No.	Parts	Materials
1	Flameproof mesh	SUS 316 (100 mesh, double)
2	Metal housing	Nickel plated brass
3	Stainless steel mesh	SUS 316 (100 mesh, single)
4	Outside housing	Nylon 6 (UL94 V-0)
5	Carbon filter	Activated carbon
6	Heater coil	Platinum
7	Sensing element	Tin dioxide
8	Lead wire	Platinum
9	Plastic base	PBT (poly butylen telephtalate)
10	Electrode pins	Iron-nickel alloy

OCTOBER, 2018

Nissha FIS, Inc. 2-4-28, Tagawa Yodogawa, Osaka 532-0027 Japan

Tel:+81 6-7176-3911 Fax:+81 6-7176-3912 http://www.fisinc.co.jp

In the interest of continued product improvement, we reserve the right to change design features without prior