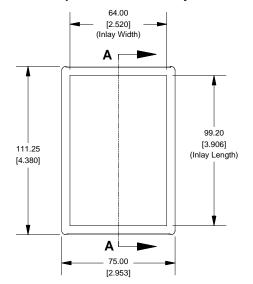
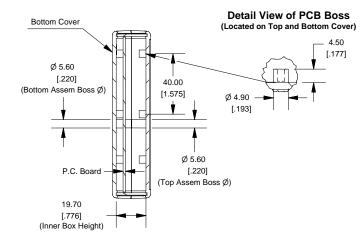
2

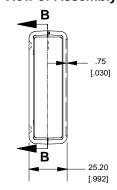
Top View of Assembly



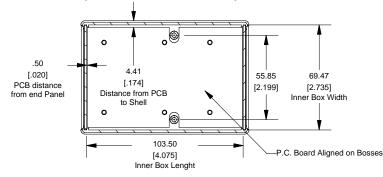
SECTION A-A (Side View Inside Assembly)



End View of Assembly



SECTION B-B (Inside of Bottom Cover)



Enclosures can be Factory Modified (Milling, Drilling, Printing etc.) Solid models of this enclosure available in STEP or IGES. Contact Factory mjm@hammondmfg.com

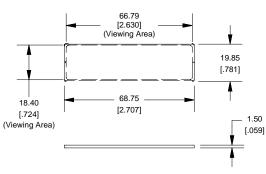
·	
NOTE	
Designed specifically to house smart card readers.	
Enclosure molded from GP ABS (UL94-HB) plastic.	
Purchased assembly includes top and bottom cover, front and rear	
plastic panels (2 types - flat and contoured) and 2 cover screws.	

PART NUMBERS		
1593N Enclosure		
Black Enclosure	1593NBK	
Grey Enclosure	1593NGY	
ACCESSORIES		
Cover Screws (Pkg 100) [#4 x 3/4" self-tapping oval head (19.1mm)]	1593QS100 (Silver) 1593QS100BK (Black)	
P.C. Board Screws [#4 x 1/4" self-tapping (6.4mm)]	1593ATS50 (Pkg 50) 1593ATS100 (Pkg 100)	
Belt or Pocket Clip	1599CLIP (Black) 1599CLIPGY (Grey)	
Infared Panels (Pkg 10)	1502DID10	

Infared Panels (Pkg 10) HAMMOND MANUFACTURING TM 1599CLIPGY (Grey) 1593DIR10

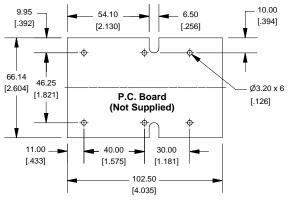
www.hammondmfg.com

Front/Rear Panel (Dashed Line Indicates Viewing Area)



2

Maximum P.C. Board Size



4