

Power Relay RM 8

- 2 pole 25 A, 2 form C (2 CO) contacts
- DC or AC coil
- Mechanical indicator
- Push-to-test button
- Chassis- or DIN-rail mount





E0165-B

Approvals

Typical applications

VDE REG.-Nr. 40003144, UL E214025 Technical data of approved types on request

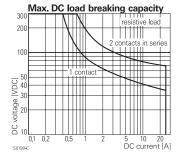
Contact Data

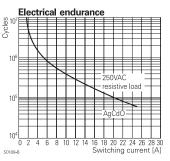
oontaot bata	
Contact arrangement	2 form C (CO)
Rated voltage	400VAC
Max. switching voltage	400VAC
Rated current	25A
Limiting making current, 20ms max.	60A
Switching power	6000VA
Contact material	AgCdO, AgNi90/10
Min. recommended contact load	24VDC/100mA
Frequency of operation,	
with/without load, DC coil	960/6000h-1
Operate/release time max., DC coil	15/10ms
Bounce time max., form A/form B, DC coil	4/6ms

Conta	ct ratings		
Туре	Contact	Load	Cycles
IEC 61	810		
RM8	C (CO)	25 A, 250 VAC, cosφ=1 35°C	10x10 ³
UL 508	3		
RM80	A/B (NO/NC)	25 A, 240 VAC, 1 phase per pole,	
		general purpose 40°C	6x10 ³
RM8	A/B (NO/NC)	25 A, 415 VAC, resistive, AC-Coil 45°C	10x10 ³
RM80	A/B (NO/NC)	25 A, 415 VAC, resistive, DC-Coil 50°C	10x10 ³
RM82	A/B (NO/NC)	16 A, 415 VAC, resistive, 70°C	30x10 ³
RM82	A/B (NO/NC)	240 VAC, 1phase, 2HP, 50°C	6x10 ³

Mechanical endurance

10x10⁶ operations





Coil Data	
Coil voltage range	6 to 220VDC
	6 to 400VAC
Operative range, IEC 61810	2
Coil insulation system according UL	class 130 (B)

Coil versions DC coil

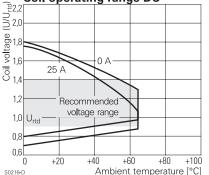
COIL									
	(Coil code	Э	Rated	Coil	Rated coil			
STD	LED	PD ³⁾	LED+	voltage	resistance	power			
	bipolar		PD ³⁾	VDC	$\Omega \pm 10\%^{1)2)}$	W			
006	L06	0A6	LA6	6	32	1.1			
012	L12	0B2	LB2	12	110	1.3			
024	L24	0C4	LC4	24	475	1.2			
048	L48	0E8	LE8	48	2000	1.2			
060	L60	0G0	LG0	60	2850	1.3			
110	M10	1B0	MB0	110	10000 ¹⁾	1.2			
221	N21	2C1	NC1	220	400002)	1.2			
Operat	Operate voltage, DC coil 75% of rated coil voltage								
Releas	Release voltage, DC coil 10% of rated coil voltage								
Keleas	Release voltage, DC coil 10% of rated coil voltage								

1) Coil resistance ±12%, 2) Coil resistance ±15%

3) Protection diode PD; standard polarity: +A1 / -A2

All figures are given for coil without pre-energization, at ambient temperature +23°C





Datasheets and product specification according to IEC 61810-1 and to be used only together with the 'Definitions' section. Datasheets and product data is subject to the terms of the disclaimer and all chapters of the 'Definitions' section, available at http://relays.te.com/definitions

Datasheets, product data, 'Definitions' section, application notes and all specifications are subject to change.

1



Power Relay RM 8 (Continued)

Coil Data (continued)

Coil versions, AC coil									
Coil c	ode	Rated	Operate	Release	Coil	Rated coil			
STD	LED	voltage	voltage	voltage	resistance	power			
			50/60Hz	50/60Hz		50/60Hz			
		VAC	VAC	VAC	$\Omega \pm 10\%^{(1)2)}$	VA			
506	R06	6	4.8/5.1	1.8	4.7	2.86/2.36			
512	R12	12	9.6/10.2	3.6	19.5	2.71/2.27			
524	R24	24	19.2/20.4	7.2	80	2.62/2.00			
548	R48	48	38.4/40.8	14.4	320	2.60/2.17			
560	R60	60	48.0/51.0	18.0	500	2.62/2.20			
615	S15	115	92.0/97.8	34.5	1850	2.65/2.22			
730	T30	230	184.0/195.5	69.0	7500	2.69/ 2.26			
900	V00	400	320.0/340.0	120.0	23500 ²⁾	2.61/2.20			

2) Coil resistance ±15%

All figures are given for coil without pre-energization, at ambient temperature +23°C

Insulation Data

Initial dielectric strength	
between open contacts	1500Vrms
between contact and coil	2500Vrms
between adjacent contacts	4000Vrms
Initial surge withstand voltage	
between contact and coil	5000V(1.2/50µs)
between adjacent contacts	6000V(1.2/50µs)
Clearance/creepage	
between contact and coil	≥4.0/14.9mm
between adjacent contacts	≥15.3/15.3mm
Material group of insulation parts	Illa

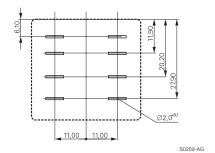
Other Data

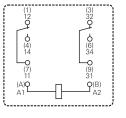
Material compliance: EU RoHS/ELV, China RoHS, REACH, Halogen content refer to the Product Compliance Support Center at www.te.com/customersupport/rohssupportcenter

<u></u>	
Ambient temperature	
DC coil	-45 to +65°C
AC coil	-45 to +40°C
16 A contact load	-45 to +70°C
Category of environmental protection	
IEC 61810	RTI - dust protected
Vibration resistance (functional)	
form A (NO)/form B (NC)	10/5g, 30 to 150Hz
Terminal type	quick-connect
Cover retention, pull/push force	100/100N
Weight	81g
Packaging unit	10/25 pcs.

Terminal assignment

Bottom view on pins

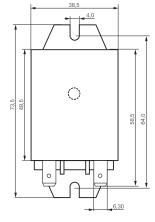


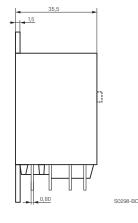


S0269-AD

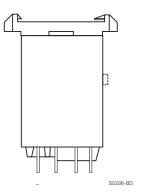
Dimensions

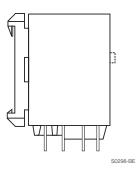
Cover with mounting brackets, 6.3mm quick connect terminals





Cover with DIN-snap-on attachement horizontal vertical





04-2011, Rev. 0411 <u>www.te.com</u> © 2011 Tyco Electronics Corporation, a TE Connectivity Ltd. company

2

Datasheets and product specification according to IEC 61810-1 and to be used only together with the 'Definitions' section.

Datasheets and product data is subject to the terms of the disclaimer and all chapters of the 'Definitions' section, available at http://relays.te.com/definitions

Datasheets, product data, 'Definitions' section, application notes and all specifications are subject to change.



Power Relay RM 8 (Continued)

Product	code structure			Typical product code	RM	8	0	9	024
Гуре									
	Power relay RM8								
Contact c	configuration								
8	2 form C contacts (2 CO), 25A								
lersion	i i						-		
0	AgCdO, without test button	3	AgCdO, with test button						
2	AgNi90/10, without test button	7	AgNi90/10, with test button						
Inclosure	9								
5	cover with mounting brackets, 6.3mm	quick co	onnect terminals						
8	cover with DIN-snap-on attachment, h	norizontal	l, 6.3mm quick connect terminal	S					
9	cover with DIN-snap-on attachment, v	vertical, 6	.3mm quick connect terminals						
Coil	, i contra de la con								-
Co	il code: please refer to coil versions tabl	е							

Product code	Contacts	Version	Enclosure	Coil	Coil	Part number
RM805024	2 form C,	Without	Mounting brackets	DC-coil	24VDC	2-1393844-7
RM805524	2 CO contacts	test button	quick c. 6.3 mm	AC-coil	24VAC	2-1393147-9
RM805615	25 A				115VAC	3-1393147-1
RM805730					230VAC	3-1393147-3
RM808024			DIN-snap-on	DC-coil	24VDC	2-1393844-9
RM808524			horizontal	AC-coil	24VAC	3-1393147-7
RM808730					230VAC	5-1393149-7
RM809024			DIN-snap-on	DC-coil	24VDC	5-1393149-8
RM809615			vertical	AC-coil	115VAC	3-1393147-8
RM809730					230VAC	3-1393147-9
RM835024		With	mounting brackets	DC-coil	24VDC	4-1393147-1
RM835524		test button	quick c. 6.3 mm	AC-coil	24VAC	4-1393147-3
RM835615					115VAC	4-1393147-4
RM835730					230VAC	4-1393147-6
RM838024			DIN-snap-on	DC-coil	24VDC	4-1393147-8
RM838524			horizontal	AC-coil	24VAC	5-1393147-0
RM838730					230VAC	5-1393147-1
RM839024			DIN-snap-on	DC-coil	24VDC	5-1393147-4
RM839524			vertical	AC-coil	24VAC	5-1393147-5
RM839730					230VAC	5-1393147-6

3