
Surface Mount Terminal Blocks with Push-Buttons Pin Spacing 4 mm, 8 mm 2060 Series



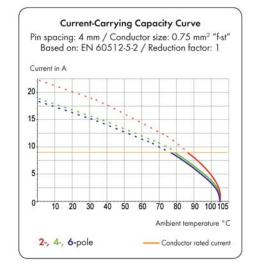
- Surface mount terminal blocks with CAGE CLAMP®S connection and push-buttons
- Direct push-in of solid conductors
- Push button for connection of stranded conductors, and for removal of all wire types
- A total height of only 4.5mm helps minimize shadowing in LED applications
- Packaged in tape-and-reel for automated SMT processes
- Large flat area for easy pick-n-place
- Wiring ports with balcony design creates "lead-in" for ease of wiring, even at a slight angle

Technical data:

| Pin Spacing | 4 mm 0.157 in | | | 8 mm 0.314 in | | |
|------------------------------------|------------------|-----------------------------|--------|------------------|-----------------------------|--------|
| Rating per | IEC/EN 60664-1 | | | IEC/ | EN 606 | 64-1 |
| Overvoltage category | III | Ш | Ш | III | Ш | Ш |
| Pollution degree | 3 | 2 | 2 | 3 | 2 | 2 |
| Rated voltage | 63 V | 160 V | 320 V | 63 V | 160 V | 320 V |
| Rated surge voltage | 2.5 kV | 2.5 kV | 2.5 kV | 2.5 kV | 2.5 kV | 2.5 kV |
| Nominal current | 9 A | 9 A | 9 A | 9 A | 9 A | 9 A |
| Approvals per | , | 1 P ₃ \1P | | , | 1 P ₃ \1P | |
| Rated voltage, 1-pole | | 600 V | | | - | |
| Rated voltage for 2-poles and more | | 250 V | | | 600 V | |
| Nominal current UL | | 9 A | | | 9 A | |
| Nominal current CSA | | 6 A | | | 6 A | |



| Connection technology | CAGE CLAMP®S |
|-------------------------------|----------------------------|
| Conductor size: solid | $0.20 - 0.75 \text{ mm}^2$ |
| Conductor size: fine-stranded | $0.20 - 0.75 \text{ mm}^2$ |
| AWG | 24 - 18 |
| Strip length | 6 - 7 mm / 0.24 - 0.28 in |
| Conductor entry angle | 0° to PCB |



Material data:

| Material group | I |
|-------------------------------|---|
| Insulating material | Glass fiber-reinforced polyphthalamide (PPA-GF) |
| Flammability rating per UL 94 | VO |
| Lower/Upper temperature limit | -60°C/+105°C* |
| Contact material | Copper alloy |
| Contact plating | Tin-plated |

2060 Series accessories:

| Operating Tools | 233-335 |
|----------------------|----------|
| Shorting Bar | 2000-402 |
| Interconnecting Link | 2060-90x |

Application notes:

Suitable for lead-free, reflow-soldering profiles acc. to DIN EN 61760-1 and IEC 60068-2-58 up to max. 260°C peak temperature. Due to customer specific variables (e.g., component configuration and orientation, type of soldering machine, solder paste), it is recommended that trial runs are conducted to ensure product and process compatibility under actual manufacturing conditions.

Recommendation for stencil: Material thickness, 150 µm. Stencil layout identical to pad layout.

Depending on reflow soldering temperatures and times, color deviations may occur for light gray connectors. These deviations will have no impact on functionality.

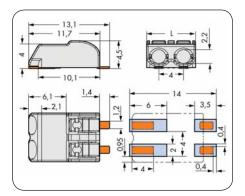
^{*}For applications requiring upper temperature limit higher than 105°C, contact factory. Restrictions may apply.

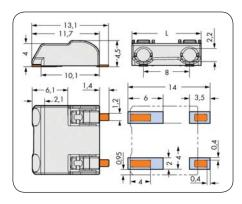
Surface Mount Terminal Blocks with Push-Buttons 2060 Series

Pin spacing 4 mm / 0.157 in Pin spacing 8 mm / 0.314 in $0.2 - 0.75 \text{ mm}^2$ $0.2 - 0.75 \text{ mm}^2$ AWG 24 - 18 AWG 24 - 18 160 V/2.5 kV/2 9 A 2 - 3p 630 V/6 kV/2 9 A 1р 600 V/9 A 🕦 600 V/9 A 🕦 250 V/9 A 🕦 600 V/6 A : **91** 250 V/6 A 🔊 **12**° A 6\V 006

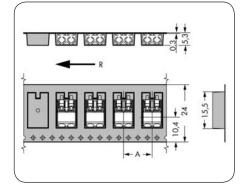













L = (pole no. x pin spacing) - 0.1 mm

R = Feed direction A = (pole no. x pin spacing) + 4 mm

| Pole No. | Item No. | Pack Unit/ | | Pole No. | Item No. | Pack (| Jnit/ | |
|---|------------------|-----------------|----------------------------|---|--------------|---------|----------|--|
| | | Pieces per Reel | | | | Pieces | per Reel | |
| Surface mount terminal blocks with push-buttons | | | | Surface mount terminal blocks with push-buttons | | | | |
| in tape-and-reel packaging | | | in tape-and-reel packaging | | | | | |
| | | | | | | | | |
| 1 | 2060-401/998-404 | 0 | 1500 | | | | | |
| 2 | 2060-402/998-404 | | 1000 | 2 | 2060-802/998 | 3-404 🔘 | 1000 | |
| 3 | 2060-403/998-404 | 0 | <i>7</i> 50 | | | | | |
| 1 | 2060-421/998-404 | | 1500 | | | | | |
| 2 | 2060-422/998-404 | • | 1000 | | | | | |
| 3 | 2060-423/998-404 | • | <i>7</i> 50 | | | | | |
| | | | | | | | | |
| Reel diameter: 330 mm | | | Reel diameter: 330 mm | | | | | |
| | | | | | | | | |
| | | | | | | | | |





Inserting solid conductors via push-in termination.





Inserting/removing fine-stranded conductors by lightly pressing on push-button (e.g., using a 233-335 operating tool or a ball point pen).



2000-402 Shorting Bar – used to complete the circuit at the end of a string of linear LED modules, e.g., insert with WAGO logo facing upward, and at a slight angle so the bottom of the housing clears the bottom edge of the terminal block wire entry opening.