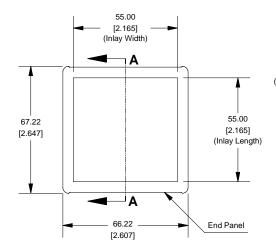
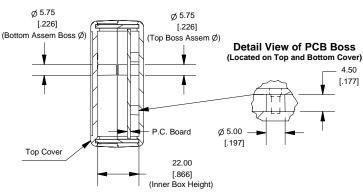
2

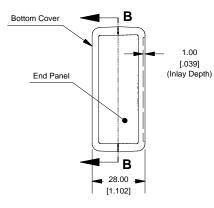
Top View of Assembly



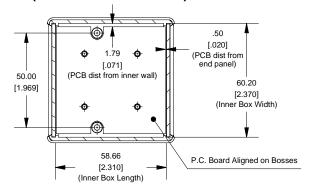
SECTION A-A (Side View Inside Assembly)



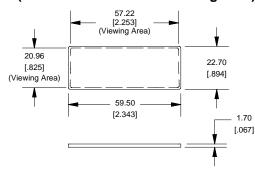
End View of Assembly



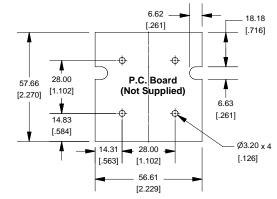
SECTION B-B (Inside of Bottom Cover)



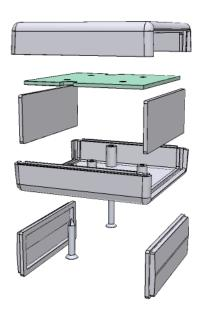
Front/Rear Panel (Dashed Line Indicates Viewing Area)



Maximum P.C. Board Size



Hand Held Instrument (1593K)



Enclosures can be Factory Modified (Milling, Drilling, Printing etc.) Solid models of this enclosure available in STEP or IGES. Contact Factory mjm@hammondmfg.com

	NOTE	
ARS	(III 94-HB)	nlastic

Purchased assembly includes top and bottom cover, front and rear plastic panels (2 types - flat and contoured) and 2 cover screws.

PART NUMBERS			
1593K Enclosure			
Black Enclosure	1593KBK		
Grey Enclosure	1593KGY		
ACCESSORIES			
Cover Screws (Pkg 100) [#4 x 3/4" self-tapping oval head (19.1mm)]	1593QS100 (Silver) 1593QS100BK (Black)		
P.C. Board Screws [#4 x 1/4" self-tapping (6.4mm)]	1593ATS50 (Pkg 50) 1593ATS100 (Pkg 100)		
Belt or Pocket Clip	1599CLIP (Black) 1599CLIPGY (Grey)		
Infared Panels (Pkg 10)	1593DIR10		



4

.