

# Antenna YCN001AA Datasheet

Antenna Services

Version: 1.1

Date: 2020-12-15

Status: Released



www.quectel.com



Our aim is to provide customers with timely and comprehensive service. For any assistance, please contact our company headquarters:

**Quectel Wireless Solutions Co., Ltd.** 

Building 5, Shanghai Business Park Phase III (Area B), No.1016 Tianlin Road, Minhang District, Shanghai 200233, China Tel: +86 21 5108 6236 Email: info@guectel.com

Or our local office. For more information, please visit: http://www.quectel.com/support/sales.htm.

For technical support, or to report documentation errors, please visit: http://www.quectel.com/support/technical.htm Or email to support@quectel.com.

#### **General Notes**

Quectel offers the information as a service to its customers. The information provided is based upon customers' requirements. Quectel makes every effort to ensure the quality of the information it makes available. Quectel does not make any warranty as to the information contained herein, and does not accept any liability for any injury, loss or damage of any kind incurred by use of or reliance upon the information. All information supplied herein is subject to change without prior notice.

#### Disclaimer

While Quectel has made efforts to ensure that the functions and features under development are free from errors, it is possible that these functions and features could contain errors, inaccuracies and omissions. Unless otherwise provided by valid agreement, Quectel makes no warranties of any kind, implied or express, with respect to the use of features and functions under development. To the maximum extent permitted by law, Quectel excludes all liability for any loss or damage suffered in connection with the use of the functions and features under development, regardless of whether such loss or damage may have been foreseeable.

#### **Duty of Confidentiality**

The Receiving Party shall keep confidential all documentation and information provided by Quectel, except when the specific permission has been granted by Quectel. The Receiving Party shall not access or use Quectel's documentation and information for any purpose except as expressly provided herein. Furthermore, the Receiving Party shall not disclose any of the Quectel's documentation and information to any third party without the prior written consent by Quectel. For any noncompliance to the above requirements, unauthorized use, or other illegal or malicious use of the documentation and information, Quectel will reserve the right to take legal action.



## Copyright

The information contained here is proprietary technical information of Quectel. Transmitting, reproducing, disseminating and editing this document as well as using the content without permission are forbidden. Offenders will be held liable for payment of damages. All rights are reserved in the event of a patent grant or registration of a utility model or design.

Copyright © Quectel Wireless Solutions Co., Ltd. 2020. All rights reserved.



# **About the Document**

# **Revision History**

Version	Date	Author	Note
-	2020-05-26	Kenny YIN	Creation of the document
1.0	2020-05-26	Kenny YIN	First official release
1.1	2020-12-15	Kenny YIN	Updated the antenna image in Chapter 2.



#### Contents

Ab	out the Document	3
Со	ntents	4
	Product Description	
2	Product Features	5
3	Product Specifications	6
4	Overall Performance	7
5	Product Size1	2



## **1 Product Description**

The antenna is designed for superior performance, and can be widely used for wireless applications. We provide comprehensive antenna design support such as simulation, testing and manufacturing for custom antenna solutions to meet your specific application needs.

### 2 Product Features

- Cellular LTE
- High efficiency
- Excellent performance





# **3 Product Specifications**

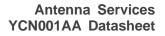
Passive Electrical Specifications						
Frequency Range	700–2700 MHz					
Input Impendence	50 Ω					
VSWR	≤ 3.5					
Gain	≤2.5 dBi					
Polarization Type	Linear					
Mechanical Specifications						
Antenna Size (mm)	144 x Ø 13					
Casing	TPEE					
Radiator	Cuprum					
Connect Type	SMA (Male pin with internal thread)					
Working Temperature	-20 °C to +70 °C					
Radome Color	Black					
Water proof grade	IP67					



#### 4 Overall Performance

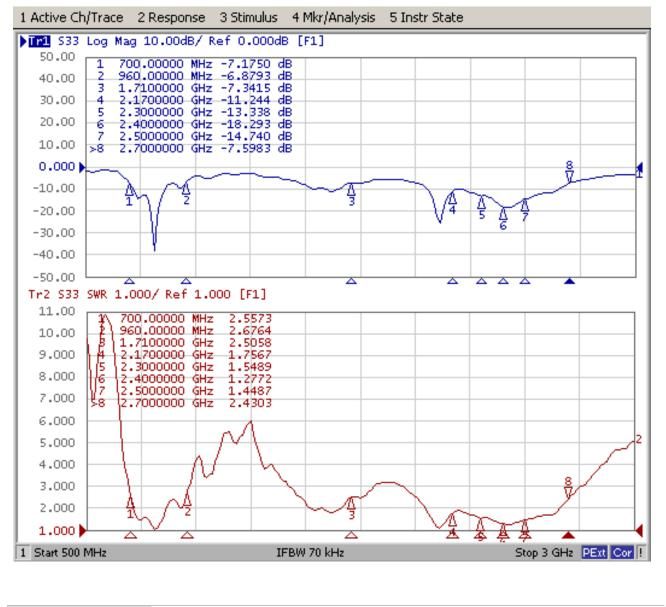
- Test Environment
  - Agilent Technologies Network Analyzer E5071B 300 kHz 8.5 GHz
  - SATEM24 Chamber 5G (FR1) SISO/MIMO, 400 MHz 6.0 GHz.







#### • VSWR

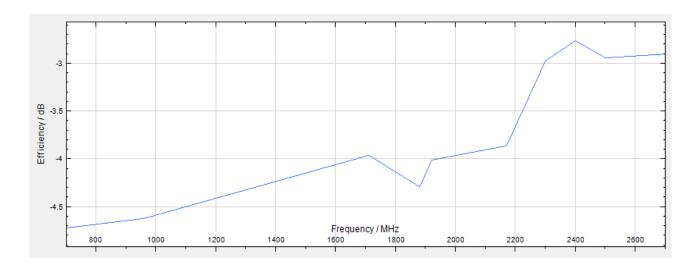


Frequency (MHz)	700	960	1710	2170	2300	2400	2500	2700
VSWR	2.55	2.67	2.50	1.75	1.54	1.27	1.44	2.43



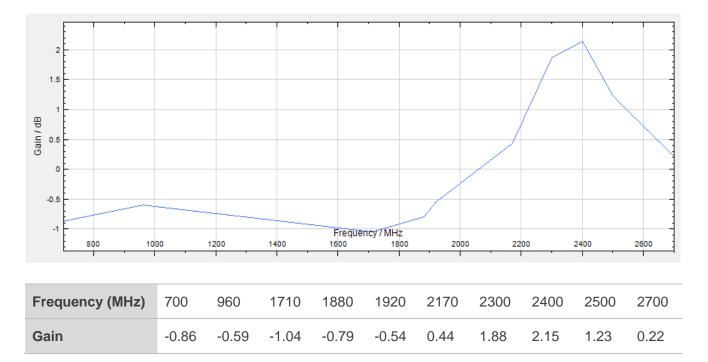


QUECTEL Build a Smarter World



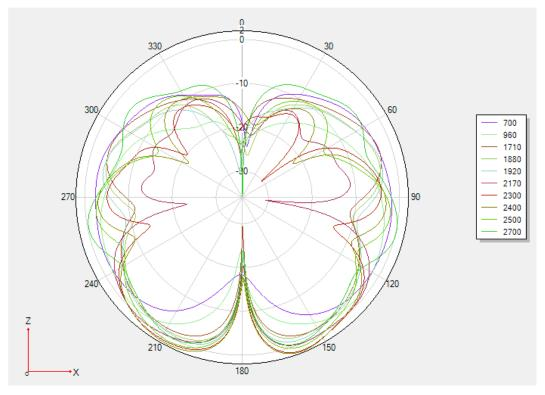
Frequency (MHz)	700	960	1710	1880	1920	2170	2300	2400	2500	2700
Efficiency (%)	33.3	34.5	40.1	37.2	39.7	41.1	50.4	52.9	50.8	51.2

#### Gain

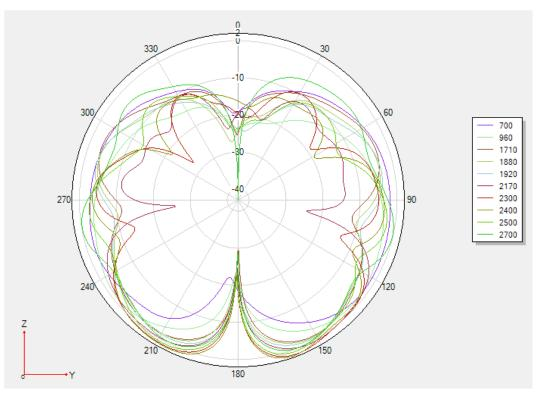




#### Radiation Patterns

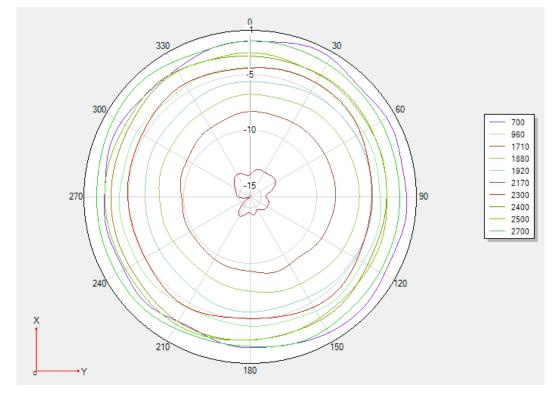


Phi 0 2D



Phi 90 2D





Theta 90 2D



ROHS

# 5 Product Size

