# nissha

# FIS GAS SENSOR SB-12A-00

# for METHANE DETECTION

The SB-12A is a tin dioxide semiconductor gas sensor which has an excellent performance in methane detection with significant low power consumption concept (120 mW). High sensitivity, low sensitivity to noise gases, guick response speed and strong poisoning resistance features achieve reliable gas detection system applications.

#### Structure

Gas sensitive semiconductor material is a mini bead type and a heater coil and electrode wire are embedded in the element. The sensing element is installed in the metal housing which uses double stainless steel mesh (100 mesh) in the path of gas flow. The mesh is an anti-explosion feature (Fig1b).

#### **Operating conditions**

Fig 2 shows the standard operating circuit for this model. The change of the sensor resistance (Rs) is obtained as the change of the output voltage across the fixed or variable resistor (RL). In order to obtain the best performance and specified characteristics, the values of the heater voltage (VH) circuit voltage (VC) and load resistance (RL) must be within the range of values given in the standard operating conditions shown in the Specification table on the next page.

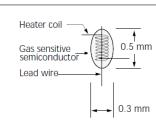


Fig 1a. Sensing element

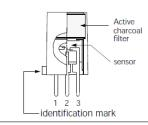


Fig 1c. Pin Layout

#### Sensitivity characteristics

Fig 3 shows the sensitivity characteristics curves of the SB-12A (typical data). Sensitivity characteristics of our gas sensors are expressed by the relationship between the sensor resistance and gas concentration. The sensor resistance decreases with an increase of gas concentration based on a logarithmic function.

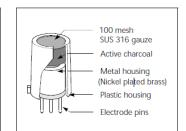


Fig 1b. Configuration

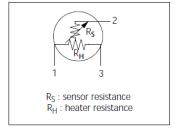
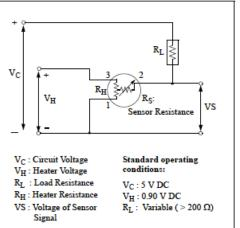


Fig 1d. Equivalent circuit

The sensitivity characteristics of the SB-12A is specified by the following parameters.

- Sensor resistance at methane 3000 ppm
- Sensor resistance change ratio: between methane 1000 ppm and 3000 ppm (slope)
- Sensor resistance change ratio: between methane 3000 ppm and ethanol

See the specification table on the next page for further details.





SPECIFICATIONS

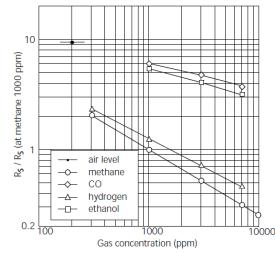


Fig3. Sensitivity characteristics

# 1000 ppm.

# <u> NISSHa</u>

# Specifications: SB-12A-00

# A. Standard Operating conditions

Symbol	Parameter	Specification	Conditions etc.
VH	Heater voltage	0.9 V ± 0.05 V	AC, DC or pulse
VC	Circuit voltage	Less than 5 V	DC: Pin2 (+) - Pin 1 (-)
RL	Load resistance	Variable (> 200 $\Omega$ )	Ps < 10 mW
RH	Heater resistance	2.8 Ω ± 0.2 Ω	at room temperature
IH	Heater current	130 mA (Typical value)	IH = VH / RH
PH	Heater power consumption	120 mW (Typical value)	$PH = VH^2 / RH$
PS	Power dissipation of sensing element	Less than 10mW	$P_{S} = \frac{(VC-VRL)^{2}}{R}$

### **B.** Environmental conditions

Symbol	Parameter	Specification	Conditions etc.
T <sub>ao</sub>	Operating temperature	-10 °C to 50 °C	
Tas	Storage temp	-20 °C to 60 °C	
RH	Relative humidity	Less than 95%RH	
	Oxygen concentration	21% ± 1% (Standard condition)	Absolute minimum level : more than 18%.
(O <sub>2</sub> )		The sensitivity characteristics are influenced by the variation in oxygen concentration. Please consult us for details.	

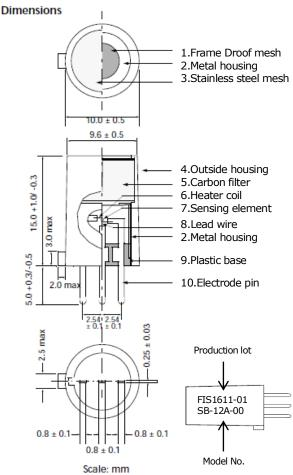
### C. Sensitivity characteristics

Model	SB-12A-00		
Symbol	Parameter	Specification	Conditions etc.
Rs	Sensor resistance	0.2 k to 1.0 kΩ	at CH4 3000ppm
β	Ratio of sensor resistance	0.45 to 0.65	<u>Rs (at CH₄ 3000ppm)</u> Rs (at CH₄ 1000ppm)
Ethanol selectivity		≥ 5.0	<u>Rs (at Ethanol 1000ppm)</u> Rs(at CH₄ 3000ppm)
CH4 selectivity		≥ 9.0	Rs in air Rs(at CH4 3000ppm)
$\begin{array}{cccc} \text{Temp}: 20^{\circ}\text{C}\pm2^{\circ}\text{C} & \text{VC}: 5.0 \ \text{V}\pm1 \ \ \text{\%}\\ \text{Standard Test Conditions: Humidity}: 65\%\pm5\% & \text{VH}: 0.9 \ \text{V}\pm1\%\\ & (\text{in clean air}) & \text{RL}: 10 \ \text{k}\Omega\pm5\%\\ & \text{Pre-heating time: more than 48 hours} \end{array}$			VH : 0.9 V ± 1 % RL : 10 kΩ ± 5%

### **D.** Mechanical characteristics

Items	Conditions	Specifications
Vibration	Frequency:5 - 500 HzAcceleration:1.3 GSweep Time:40 min.	Should satisfy the specifications shown in the
Drop	Height : 60 cm Number of impacts :3 times	sensitivity characteristics after test.

#### Please contact



# Weight : 1.2g

# **E. Parts and Materials**

No.	Parts	Materials
1	Flameproof mesh	SUS 316
1		(100 mesh, double)
2	Metal housing	Nickel plated brass
3	Stainless steel mesh	SUS 316
5	Stailless steel mesh	(100 mesh, single)
4	Outside housing	Nylon 6 (UL94 V-0)
5	Carbon filter	Activated carbon
6	Heater coil	Platinum
7	Sensing element	Tin dioxide
8	Lead wire	Platinum
9	Plastic base	PBT (poly butylen
		telephtalate)
10	Electrode pins	Iron-nickel alloy

### **OCTOBER, 2018**

Nissha FIS, Inc. 2-4-28, Tagawa Yodogawa, Osaka 532-0027 Japan

Tel:+81 6-7176-3911 Fax:+81 6-7176-3912 http://www.fisinc.co.jp