Shock-Safe Fuseholder, 5 x 20 mm, Slotted Cap/Fingergrip, IP 40 / IP 67, IEC 60335-1







Screw-on mounting from front side horizontal with finger grip fingergrip

250 VAC · 2.5 W / 10 A (VDE) · 500 V · 16 A (UL/CSA)

See below:

Approvals and Compliances

Description

- Compact design
- Heading with fingergrip and slotted available
- Degree of protection IP67 available
- White color available on request

Applications

- Household appliances
- Medical Equipment

Weblinks

pdf data sheet, html datasheet, General Product Information, Distributor-Stock-Check, Accessories, Detailed request for product, Microsite

hnical	

Shock-Safe Category	PC2
Fuse-Link	5 x 20 mm
Mounting	Panel mount, Front Side
Attachment	Fixing Nut
Terminal	Solder / Quick-Connect 4.8 x 0.5 mm
Rated Voltage	250 VAC (VDE), 500 V (UL/CSA)
Rated current	10A (VDE), 16A (UL/CSA)
Rated Power Acceptance IEC	2.5W / 10A @ Ta 23°C
	Admissible power acceptance at higher
	ambient temperature see derating cur-
	ves
Degree of Protection	IP40 / IP67
Protection Class	Suitable for appliances with protection
	class I acc. to IEC 61140
Admissible Ambient Air Temp.	-40 °C to 85 °C
Climatic Category	40/085/21 acc. to IEC 60068-1
Material: Socket	Thermoplastic, black, UL 94V-0
Material: Terminals	Copper alloy, tin-plated
Unit Weight	5.7 g
Storage Conditions	0°C to 60°C, max. 70% r.h.
Product Marking	5, Type, Rated Voltage, Rated current,
	Power Rating, Certification marks

Soldering Methods	Iron		
	Soldering Profile		
Solderability	350°C / 3 sec acc. to IEC 60068-2-20,		
	Test Ta, method 2		
Resistance to Soldering Heat	350°C / 10 sec acc. to IEC 60068-2-20,		
	Test Tb, method 2		
Contact Resistance	≤ 10 mΩ at 100 mA acc. to IEC		
	60127-6		
Dielectric Strength	> 3 kV between life parts		
	(50 Hz: 1 min)		
Impulse Withstand Voltage	> 4 kV between life parts		
Insulation Resistance	≥ 10 MΩ between life parts		
	(500 VDC: 1 min)		
Overvoltage Category	III acc. to IEC 60664-1		
Pollution Degree	3 acc. to IEC 60664-1		
Resistance to Vibration	acc. to IEC 60068-2-6, test Fc		
Admissible Torque on Fixing	max 1.2 Nm		
Nut			
Panel Thickness	max 6mm		
·	·		

Approvals and Compliances

Detailed information on product approvals, code requirements, usage instructions and detailed test conditions can be looked up in Details about Approvals

SCHURTER products are designed for use in industrial environments. They have approvals from independent testing bodies according to national and international standards. Products with specific characteristics and requirements such as required in the automotive sector according to IATF 16949, medical technology according to ISO 13485 or in the aerospace industry can be offered exclusively with customer-specific, individual agreements by SCHURTER.

Approvals

The approval mark is used by the testing authorities to certify compliance with the safety requirements placed on electronic products. Approval Reference Type: FPG1

Approval Logo	Certificates	Certification Body	Description
Ô ^V E	VDE Approvals	VDE	VDE Certificate Number: 127216
c FU °us	UL Approvals	UL	UL File Number: E39328
	KTL Approvals	KTL	Korea Testing Laboratory

Product standards

Product standards that are referenced

Organization	Design	Standard	Description
<u>IEC</u>	Designed according to	IEC 60127-6	Miniature fuses. Part 6. Fuse-holders for miniature fuse-links
(UL)	Designed according to	UL 4248-1	Fuseholder general requirements
GF Group	Designed according to	CSA C22.2 no. 4248.1	Fuseholder general requirements

Application standards

Application standards where the product can be used

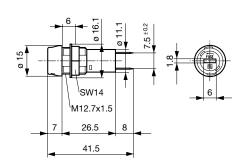
Organization	Design	Standard	Description
<u>IEC</u>	Designed for applications acc.	IEC/UL 62368-1	IEC 62368-1 includes the basic requirements for safety of audio, video, information technology and office equipment.
<u>IEC</u>	Designed for applications acc.	IEC 60335-1	Safety of electrical appliances for household and similar purposes. Meets the requirements for appliances in unattended use. This includes the enhanced requirements of glow wire tests acc. to IEC 60695-2-11 or -12 & -13.

Compliances

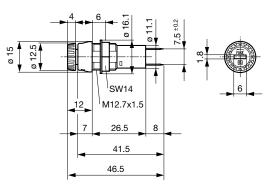
The product complies with following Guide Lines

Identification	Details	Initiator	Description
C€	CE declaration of conformity	SCHURTER AG	The CE marking declares that the product complies with the applicable requirements laid down in the harmonisation of Community legislation on its affixing in accordance with EU Regulation 765/2008.
RoHS	RoHS	SCHURTER AG	Directive RoHS 2011/65/EU, Amendment (EU) 2015/863
©	China RoHS	SCHURTER AG	The law SJ / T 11363-2006 (China RoHS) has been in force since 1 March 2007. It is similar to the EU directive RoHS.
REACH	REACH	SCHURTER AG	On 1 June 2007, Regulation (EC) No 1907/2006 on the Registration, Evaluation, Authorization and Restriction of Chemicals 1 (abbreviated as "REACH") entered into force.
00	White Paper Glow wire test	SCHURTER AG	Meets the requirements of IEC 60335-1 for appliances in unattended use. This includes the enhanced requirements of glow wire tests acc. to IEC 60695-2-11 or -12 &-13.

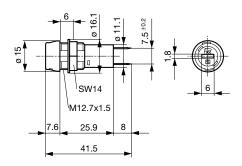
Dimension [mm] 41.5 mm



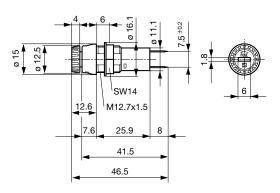
IP40 / Variants 3101.0010 and 3101.0210



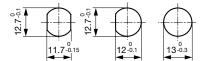
IP40 / Variants Fingergrip 3101.0015 and 3101.0215



IP67 / Variants 3101.0110 and 3101.0310



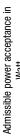
IP67 / Variants Fingergrip 3101.0115 and 3101.0315

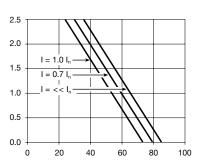


Panel cut-out

Derating Curves

acc. to IEC





Ambient air temperature Ta $^{\circ}\text{C}$

All Variants

Holder	Сар	Terminal	Degree of	Material	Remark	Order Number
noidei	Сар	Terrimia	Protection	wateriai	nemark	Order Number
•	slotted	Solder	IP40	Thermoplastic	-	3101.0010
•	slotted	Quick-Connect 4.8 x 0.5 mm	IP40	Thermoplastic	-	3101.0210
•	Fingergrip	Solder	IP40	Thermoplastic	-	3101.0015
•	Fingergrip	Quick-Connect 4.8 x 0.5 mm	IP40	Thermoplastic	-	3101.0215
•	slotted	Solder	IP67	Thermoplastic	-	3101.0110
•	slotted	Quick-Connect 4.8 x 0.5 mm	IP67	Thermoplastic	-	3101.0310
•	Fingergrip	Solder	IP67	Thermoplastic	-	3101.0115
•	Fingergrip	Quick-Connect 4.8 x 0.5 mm	IP67	Thermoplastic	-	3101.0315

Most Popular.

Availability for all products can be searched real-time:https://www.schurter.com/en/Stock-Check/Stock-Check-SCHURTER

Packaging Unit

Bulk 186 x 91 x 91 mm (100 pcs.)

Accessories

Description



Nut for fuse holder Mounting accessories for fuse holder



Designation plates for fuse holders Marking plate for Fuseholders

The specifications, descriptions and illustrations indicated in this document are based on current information. All content is subject to modifications and amendments. Information furnished is believed to be accurate and reliable. However, users should independently evaluate the suitability and test each product selected for their own applications.