## **EasyConnect**

Manual

All Mikroelektronika's development systems feature a large number of peripheral modules expanding microcontroller's range of application and making the process of program testing easier. In addition to these modules, it is also possible to use numerous additional modules linked to the development system through the I/O port connectors. Some of these additional modules can operate as stand-alone devices without being connected to the microcontroller.

Additional Board

## **EasyConnect Additional Board**

The *EasyConnect* additional board provides an easy access to the microcontroller pins via a screw terminal provided on the board. The additional board is connected to some of the ports of the development system via a 2x5 female connector CN1.



Screw terminal enables connection with the microcontroller pins

Figure 1: EasyConnect additional board



2x5 female connector enables connection with development system

Figure 2: EasyConnect additional board's bottom view




Figure 3: EasyConnect connected to a development system




Figure 4: Screw terminal in use

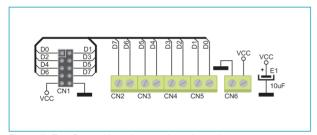


Figure 5: EasyConnect board connection schematic

If you want to learn more about our products, please visit our website at www.mikroe.com

If you are experiencing some problems with any of our products or just need additional information, please place your ticket at www.mikroe.com/en/support

If you have any questions, comments or business proposals, do not hesitate to contact us at office@mikroe.com