IEC Appliance Inlet C20, Screw-on Mounting, Rear Side, PCB Terminal





70° C

See below:

Approvals and Compliances

Description - Panel mount: Screw-on mounting, rear-side - Appliance Inlet, Pin temperature 70 °C, Protection class I - For PCB mounting		References We recommend for new applications the type GSP4 Weblinks pdf data sheet, html datasheet, General Product Information, Approvals, Distributor-Stock-Check, Accessories, Detailed request for product		
Technical Data				
Ratings IEC	16A / 250 VAC; 50 Hz	Appliance inlet/-outlet	C20 acc. to IEC 60320-1	
Ratings UL/CSA	20A / 250 VAC; 60 Hz	- -	UL 60320-1, CSA C22.2 no. 60320-1 (for cold conditions) pin-temperature 70	
Dielectric Strength	> 3 kVAC between L-N			
	> 1.5 kVAC between L/N-PE		°C, 16A, Protection Class I	
	(1 min/50 Hz)			
Allowable Operation Tempe-	-25 °C to 70 °C			
rature				
IP-Protection	front side IP20 acc. to IEC 60529			
Protection against electric	Suitable for appliances with protection			
shock	class I acc. to IEC 61140			
Terminal	For PCB mounting Solder terminal straight			
Material: Housing	Thermoplastic, black, UL 94V-0			

Approvals and Compliances

Detailed information on product approvals, code requirements, usage instructions and detailed test conditions can be looked up in Details about Approvals

SCHURTER products are designed for use in industrial environments. They have approvals from independent testing bodies according to national and international standards. Products with specific characteristics and requirements such as required in the automotive sector according to IATF 16949, medical technology according to ISO 13485 or in the aerospace industry can be offered exclusively with customer-specific, individual agreements by SCHURTER.

Approvals

The approval mark is used by the testing authorities to certify compliance with the safety requirements placed on electronic products. Approval Reference Type: 1601

Approval Logo	Certificates	Certification Body	Description
1 05	KEMA Approvals	KEMA	Certificate Number:
c FL °us	UL Approvals	UL	UL File Number: E96454
(3)	CCC Approvals	CCC	CCC Certificate Number:

Product standards

Product standards that are referenced

Organizat	tion D	Design	Standard	Description
<u>IEC</u>	D	esigned according to	IEC 60320-1	Appliance couplers for household and similar general purposes
(ŪL)	D	esigned according to	UL 60320-1	Standard for Attachment Plugs and Receptacles
GE CSA Group	D	esigned according to	CSA C22.2 no. 60320-1	General Use Receptacles, Attachment Plugs, and Similar Wiring Devices

Application standards

Application standards where the product can be used

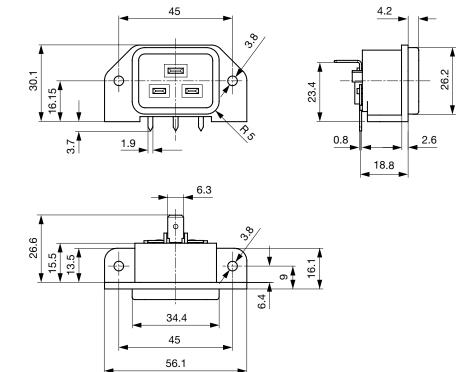
Organization	Design	Standard	Description
<u>IEC</u>	Designed for applications acc.	IEC/UL 62368-1	Audio/video, information and communication technology equipment - Part 1: Safety requirements

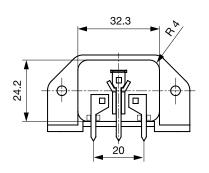
Compliances

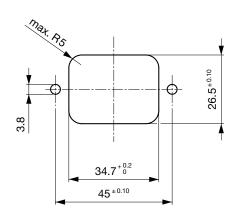
The product complies with following Guide Lines

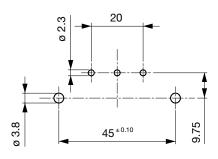
Identification	Details	Initiator	Description
C€	CE declaration of conformity	SCHURTER AG	The CE marking declares that the product complies with the applicable requirements laid down in the harmonisation of Community legislation on its affixing in accordance with EU Regulation 765/2008.
UK CA	UKCA declaration of conformity	SCHURTER AG	The UKCA marking declares that the product complies with the applicable requirements laid down in the British Amendment of Regulation (EC) 765/2008.
RoHS	RoHS	SCHURTER AG	Directive RoHS 2011/65/EU, Amendment (EU) 2015/863
©	China RoHS	SCHURTER AG	The law SJ / T 11363-2006 (China RoHS) has been in force since 1 March 2007. It is similar to the EU directive RoHS.
REACH	REACH	SCHURTER AG	On 1 June 2007, Regulation (EC) No 1907/2006 on the Registration, Evaluation, Authorization and Restriction of Chemicals 1 (abbreviated as "REACH") entered into force.

Dimensions [mm]







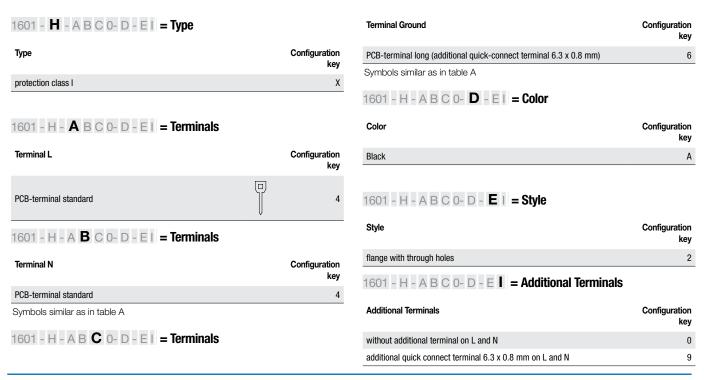


Panel cut-out and Drilling diagram

Config. Code

1601 - H - A B C 0- D - E I

The characters are placeholders for the correspondingly keys of selections from the key tables.



All Variants

Terminals L / N	Terminal Ground	Color	Additional Terminals	Config. Code	Order Number	_
PCB-terminal standard	PCB-terminal long (additional quick- connect terminal 6.3 x 0.8 mm)	Black	additional quick connect terminal 6.3 x 0.8 mm on L and N	1601-X-4460-A-29	6163.0018	i
PCB-terminal standard	PCB-terminal long (additional quick- connect terminal 6.3 x 0.8 mm)	Black	without additional terminal on L and N	1601-X-4460-A-20	6163.0019	

The listed variants should be available from stock. Other versions on request www.schurter.com/contact

Most Popular.

Availability for all products can be searched real-time:https://www.schurter.com/en/Stock-Check/Stock-Check-SCHURTER

Packaging unit

50 Pcs

Mating Outlets/Connectors

Category / Description



Connector Overview complete

4795, Mounting: Power Cord, Cable Connector: IEC C19	4795
4790, Mounting: Power Cord, Screw Connector: IEC C19	4790
0104U, Mounting: Power Supply Cord, Screw clamps Connector: IEC C19	0104U

Power Supply Cord Overview complete



Cord Sets 16 A, Europlug, 2.5 m, Connector IEC C19, H05VV-F3G1.5, black	6004.0395
Cord Sets 16 A, Interconnection, 1.0 m, Connector IEC C19, H05VV-F3G1.5, black	6020.0392
Cord Sets 16 A, Interconnection, 2.0 m, Connector IEC C19, H05VV-F3G1.5, black	6020.0394
Cord Sets 16 A. North America, 2.5 m. Connector IEC C19, S.IT 3x14 AWG, black	6009 5195

Mating Outlets/Connectors shuttered



Power Cord Overview complete